MITI-3V1 7mm Ultra-Miniature Reed Switch



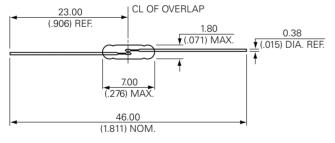


Agency Approvals

Agency	Agency File Number	Ampere-Turns Range
c FN us	E47258 E471070	6-10 AT
(Ex)	DEMKO 14 ATEX 1393U	6-10 AT

Dimensions

Dimensions in mm



Description

The MITI-3V1 ultra-miniature reed switch is a normally open switch with a 7.00mm long x 1.80mm diameter (0.276" x 0.071") glass envelope, which is capable of switching 170Vdc at 10W. It has a high insulation resistance of 10^{12} ohms minimum and low contact resistance of less than 150 milliohms.

The MITI-3V1 is also available in a surface mount version, that is, MISM-3V1.

Features

- Ultra-miniature, normally open switch
- Capable of switching 170Vdc or 0.25A at up to 10W
- Available sensitivity range 6-10 AT

Zero operating power required for

· Excellent for switching micro-

controller logic level loads

Benefits

- Hermetically sealed switch contacts are not affected by and have no effect on their external environment
- Very low space requirement

Applications

- Reed relays
- Security

MeteringMobile phones

contact closure

Switch Type

Contact Form	A (SPST-NO)
Materials	Body: Glass Leads: Tin Plated Nickel Iron

Note: SPST-NO = Single-pole, single-throw, normally open

Electrical Ratings

Contact Rating ¹		Watt - max.	10
Voltage ³	Switching ²	Vdc - max.	170
	Breakdown ⁴	Vdc - min.	175
Current ³	Switching ²	A - max.	0.25
	Carry	A - max.	0.5
Resistance	Contact, Initial	Ω - max.	0.15
	Insulation	Ω - min.	10 ¹²
Capacitance	Contact	pF - typ.	0.3
Temperature	Operating	°C	-40 to +125
	Storage ⁵	°C	-65 to +125

Notes:

1. Contact rating - Product of the switching voltage and current should never exceed the wattage rating. Contact Littelfuse for additional load/life information.

2. When switching inductive and/or capacitive loads, the effects of transient voltages and/or currents should be considered. Refer to Application Notes AN108A and AN107 for details.

3. Electrical Load Life Expectancy - Contact Littelfuse with voltage, current values along with type of load.

4. Breakdown Voltage - per MIL-STD-202, Method 301.

5. Storage Temperature - Long time exposure at elevated temperature may degrade solderability of the leads.

Low Power > MITI-3V1



MITI-3V1 7mm Ultra-Miniature Reed Switch

Product Characteristics

Operating Characteristics						
Operate Time ¹		0.45ms - max.				
Release Time 1		0.2ms - max.				
Shock ²	11ms 1/2 sine wave	150G - max.				
Vibration ²	50-2000 Hertz	30G - max.				
Resonant Frequency		18.0kHz - typ.				
Magnetic Characteristics						
Pull-In Range ³	Ampere Turns	6-10				
Rating Sensitivity ⁴	Ampere Turns	10				
Test Coil		L4991				

Notes:

1. Operate (including bounce)/Release Time - per EIA/NARM RS-421-A, diode suppressed coil (Coil II).

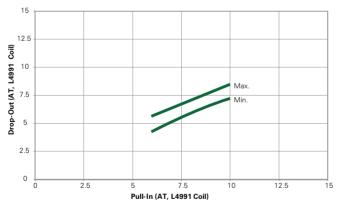
2. Shock and Vibration - per EIA/NARM RS-421-A and MIL-STD-202.

3. Pull-In Range - Contact Littelfuse for narrower AT ranges available.

4. Rating Sensitivity - The value at which contact ratings and operating characteristics are determined. Derating may be required below this value.

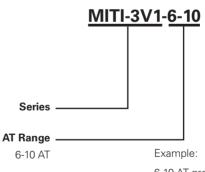
5. Custom modifications of forming and/or cutting of reed switches are available. Please contact Littelfuse.

Drop Out vs. Pull-In Chart



Note: The chart represents the range of Drop-Out, minimum to maximum for a given Pull-In value.

Part Numbering System



6-10 AT product is MITI-3V1-6-10

Additional Information



Packaging

Packaging Option	Packaging Specification	Quantity	Quantity & Packaging Code	Taping Width
Bulk	Bulk	2000	N/A	N/A

© 2015 Littelfuse

X-ON Electronics

Largest Supplier of Electrical and Electronic Components

Click to view similar products for LED Lighting Lenses category:

Click to view products by Littelfuse manufacturer:

Other Similar products are found below :

LL01ED-AK40L06 LL01ZZ-EX25L06-M2 180182-0000 FNP-N2-N083-0R NRW LL01ED-AL155R49 0190535300 0410111300 0510113303 0530997 2710121 C11004_TINA2-RS C12231_LENA-FRESNEL-LENS LL01ED-AKY24R49 LL01CR-AYG15R49 LL01CR-OT32L06-M2 LL01ZZ-AAA24L49 LL01CR-CEN38L02 LL01ZZ-AAA55L49 LL01CR-AYG24R49 LL01A00CZMB2-M2 LL01ED-AKY38R49 LL01CR-CNE2545L06-M2 LL01ZZ-AAA38L49 LL01ED-AKV36R49 LL01ED-AL124R49 LL01CR-AYG38R49 FN15973_RONDA-REC-60-C FP-MS-11.5 F16859_LINDA-ZT25 C14169_LENA-CLEAR-LENS C16125_OLGA-W C17410_SPORT-2X2-FT6 C17414_SPORT-2X2-S6 C17409_SPORT-2X2-FT6W C17360_SPORT-2X2-FT60 C17434_ILONA-WW F16636_LINDA-W60 10003 10003/15 10048 10049 10108 CP10960_RGBX-SS CP12395_LXP3-W 10415 10510 1-1000288-0 F14487_FLORENCE-1R-MAXI-WG 12667 C14165_STRADA-2X2-ME-WIDE2