

### PLED Open LED Protectors PLEDxSW Series

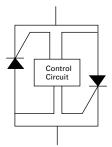
## PLEDxSW Series - White Body

### OBSOLETE DATE: <u>03/26/2020</u> PCN/ECN# <u>41325</u> REPLACED BY: PLED series



Agency Approvals				
Agency	Agency File Number			
LR <sub>®</sub>	E133083			

### **Schematic Symbol**



### Description

PLEDxSW Series open LED protectors provide a switching electronic shunt path when an LED in an LED string fails as an open circuit. This ensures that the remaining string of LEDs will continue to function if a single LED does not.

PLEDxSW Series devices were designed to enable higher reliability in indoor LED lighting applications such as advertisement lighting and other applications. Additionally, they are molded from white material to make them less visible in the LED fixture and the white molding also reflects more light to improve overall light engine efficiency.

Compatible with one, two and three watt LEDs that have a nominal 3V forward characteristic, PLEDxSW Series devices are available in SMB surface mount package. The DO-214AA (SMB) low profile package is ideal for dense board applications.

### Features & Benefits

- Fast switching
- Automatically resets after power cycle
- Low profile, small foot print standard DO-214AA package
- Compatible with industrial lighting environments

F RoHS

- Compatible with PWM frequencies up to 30 kHz
- RoHS compliant and halogen-free

### Electrical Characteristics (All parameters are measured at T=25°C unless otherwise noted)

Part Number	Marking	V <sub>BR</sub> breakdown Volts		V <sub>DRM</sub> breakdown	I <sub>H</sub>	I <sub>s</sub>	I <sub>T</sub> @V <sub>T</sub>	V <sub>T</sub> @ I <sub>T</sub> = 1 Amp	Critical rate of rise dV/dt
				Volts	mAmps	mAmps	Amps	Volts	Volts
		Min	Max	Min	Min	Max	Max	Max	Max
PLED6SW	PL6	6	16	6	5	100	1.0	1.2	250V/µs
PLED9SW	PL9	9	18	9					
PLED13SW	PL13	13	26	13					
PLED18SW	PL18	18	33	18					



### **PLED Open LED Protectors PLEDxSW Series**

**Thermal Considerations** 

Package Symbol		Parameter	Value	Unit
DO-214AA in White	TJ	Operating Junction Temperature Range	-40 to +150	°C
	Τ <sub>s</sub>	T <sub>s</sub> Storage Temperature Range		°C
	R <sub>eja</sub>	Thermal Resistance: Junction to Ambient	DO-214AA: 90 <sup>1</sup> DO-214AA: 40 <sup>2</sup>	°C/W

Notes:

.\_<del>\_</del>

1.4

1.2

1.0

0.8 0.6

0.4

-40 -20

0

1) Standard FR-4 PCB with Copper Pads (Recommended Size)

2) Aluminum PCB

Thickness: 1.6mm

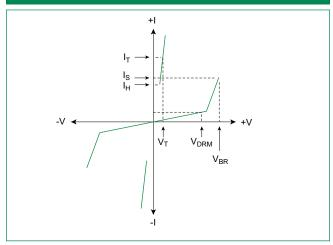
Grade: 1-2 W/mK Thermal Conductivity

Trace thickness: 2 oz

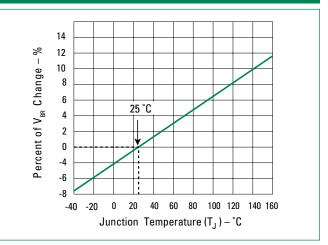
Insulation layer thickness: 215 um

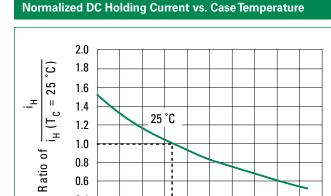
Solder Pad Dimensions: 2.0mm x 2.8mm (Recommended Size)

### **V-I Characteristics**



### V<sub>BR</sub> vs. Junction Temperature



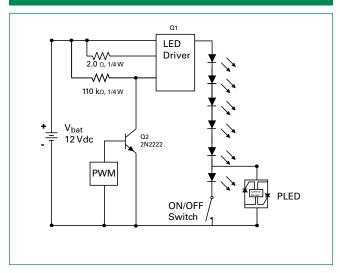


25 °C

20 40 60 80 100 120 140 160

Case Temperature (T  $_{\rm C}$  ) – °C

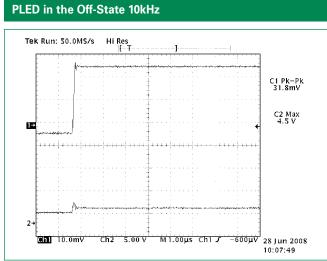
# **LED Interference Test Circuit**

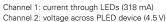


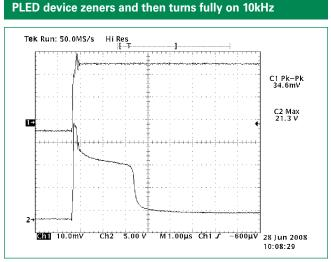


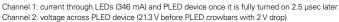
#### 6 LEDs in Series 50% Duty Cycle 10kHz 5 LEDs and 1 PLED in Series 50% Duty Cycle 10kHz Tek Run: 2.50MS/s Hi Res Tek Run: 2.50MS/s Hi Res C1 Pk-Pk 8.9mV C2 Pk-Pk 9.1mV 2→ 1⇒ Chi 5.00m M 20.0µs Ch1 J 6mV 25 Jun 2008 Ch2 5.00mV M 20.0µs Ch2 J 2.4mV 1 Jul 2008 13:18:23 15:31:15

Note: These two graphs show the current magnitude through the LED string with and without the PLED included. There is no noticeable effect on the LED current magnitude when the PLED is included in the circuit as compared to the LED current magnitude when the PLED is not in the circuit. (The conversion factor for the test measurement in the graphs above is 10mA/mV for the Pearson coil measurement, therefore, the current magnitude in the first figure is 10mA\*8.9 = 89mA, while the second figure is 91mA.)











# PLED Open LED Protectors

**PLEDxSW** Series

### **Soldering Parameters**

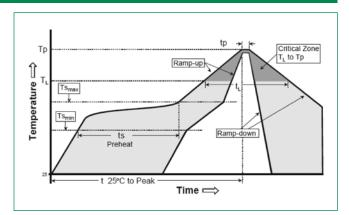
Reflow Condition		Pb – Free assembly	
	-Temperature Min (T <sub>s(min)</sub> )	150°C	
Pre Heat	-Temperature Max (T <sub>s(max)</sub> )	200°C	
	-Time (min to max) (t <sub>s</sub> )	60 – 180 secs	
Average ra (T <sub>L</sub> ) to pea	amp up rate (Liquidus Temp k	3°C/second max	
$T_{S(max)}$ to $T_{L}$	- Ramp-up Rate	3°C/second max	
Reflow	-Temperature (T <sub>L</sub> ) (Liquidus)	217°C	
	-Temperature (t <sub>L</sub> )	60 – 150 seconds	
PeakTemperature (T <sub>p</sub> ) 260 <sup>+0/-5</sup> °C		260 <sup>+0/-5</sup> °C	
Time within 5°C of actual peak Temperature (t <sub>p</sub> )		30 seconds	
Ramp-dov	vn Rate	6°C/second max	
Time 25°C	to peak Temperature (T <sub>P</sub> )	8 minutes max	
Do not exc	ceed	260°C	

Copper Alloy

100% Matte Tin Plated

classification 94V-0

UL recognized epoxy meeting flammability



### **Environmental Specifications**

High Temperature Voltage Blocking	MIL-STD-750: Method 1040, Condition A 80% min V <sub>DRM</sub> (VAC-peak), 150°C, 504 hours		
Temperature Cycling	MIL-STD-750: Method 1051 -65°C to 150°C, 15-minute dwell, 100 cycles		
Biased Temperature & Humidity	EIA/JEDEC: JESD22-A101 80%V <sub>DRM</sub> , 85°C, 85%RH, 1008 hours		
High Temperature Storage	MIL-STD-750: Method 1031 150°C, 1008 hours		
Low Temperature Storage	-65°C, 1008 hours		
Thermal Shock	MIL-STD-750: Method 1056 0°C to 100°C, 5-minute dwell, 10-second transfer, 10 cycles		
Resistance to Solder Heat	MIL-STD-750: Method 2031 260°C, 10 seconds		

### Part Marking System



Packaging						
Package	Description	Packaging Quantity	Industry Standard			
S	D O - 2 1 4 A A	2500	EIA-481-1			

### Part Numbering System

LED Protector

**Physical Specifications** 

**Terminal Material** 

**Terminal Finish** 

**Body Material** 

# PLED X S W

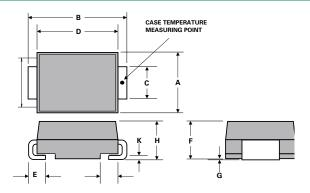
V<sub>DRM</sub>

6 Volts 9 Volts 13 Volts 18 Volts -PACKAGE TYPE S: DO-214AA

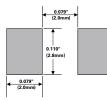


### PLED Open LED Protectors PLEDxSW Series

**Dimensions - DO-214 AA Package** 



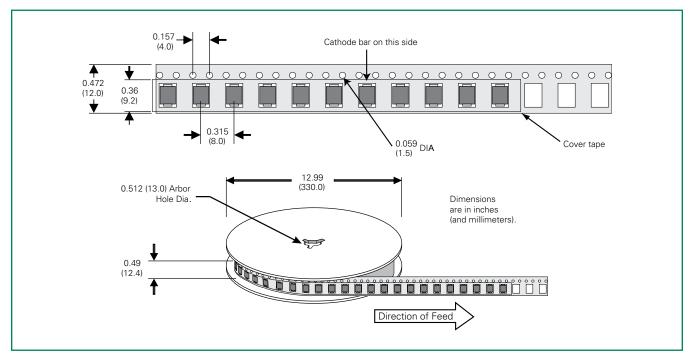




Recommended solder pad layout (Reference Only)

### DO-214AA Embossed Carrier Reel Pack (RP)

### Meets all EIA-481-1 Standards



## **X-ON Electronics**

Largest Supplier of Electrical and Electronic Components

Click to view similar products for LED Protection Devices category:

Click to view products by Littelfuse manufacturer:

Other Similar products are found below :

HBL1025T1G SZHBL5006XV2T1G LSP10277PX3373 LSP05347P LSP05347PM LSP05480PM LSP05G240PX3316 LSP05G240SX3316 LSP05G277P LSP05G277PX3316 LSP05G277PX3333 LSP05G277S LSP05GI240S LSP05GI277P LSP05GI120S LSP05GI277PHX3333 LSP05GI277S LSP10120P LSP10120S LSP10277S LSP10347P LSP10480LLP LSP10480S LSP10480PX3334 PLED9Q12 PLED13Q12 PLED13S PLED13UQ12 PLED180S PLED18Q12 PLED18S PLED18UQ12 PLED18US PLED230S PLED260S PLED310S PLED350S PLED6Q12 PLED6SW PLED6UQ12 PLED6US PLED9S PLED9UQ12 SPD-10-320S SPD-10S-277S SPD-20-240P SPD-20-277P SPD-20HP-277S HBL5006HT1G HBL5006P2T5G