SURFACE-MOUNT FUSES

High-Current-Rated Chip Fuses



The monolithic multilayer design of the Littelfuse high-current-rated chip fuses helps to provide some of the highest current ratings available in the 1206 size and enhances high-temperature performance in a wide range of circuit protection designs. The devices' small size, high reliability and strong arc suppression characteristics make them suitable for overcurrent protection of power supplies, servers, communications equipment, voltage regulator modules, and other high current, small size applications.



BENEFITS

- Glass ceramic monolithic structure provides stability in application cycling
- High-current rating in a small package allows more efficient use in system space
- · Strong arc suppression in overcurrent conditions

FEATURES

- Lead-free materials and RoHS compliant
- Halogen free (refers to: Br≤900ppm, Cl≤900ppm, Br+Cl≤1500ppm)
- · Monolithic multilayer design
- High-temperature performance
- -55°C to +150°C operating temperature range

APPLICATIONS

- · Communications equipment
- · Voltage regulator modules
- Power supplies
- Servers

Surface Mount Fuses

Pulse Tolerant Chip Fuses

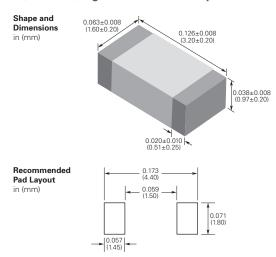
Table FH1 — Clear Time Characteristics

1206SFH Series

% of Rated Current	Clear Time at 25°C	
100%	4 hrs (min)	
250% (10-20A)	5 s (max)	
350% (25-30A)	5 s (max)	

Table FH2 — Typical Electrical Characteristics, Dimensions and Recommended Pad Layout

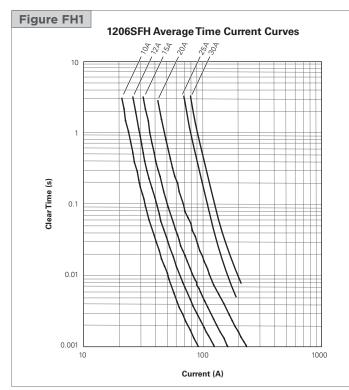
1206 (3216mm) High-Current-Rated Chip Fuses

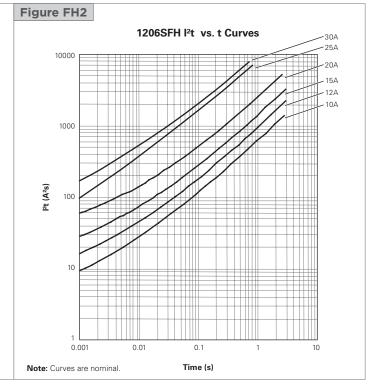


	Typical Electrical Characteristics			Max Interrupt Ratings	
Part Number	Rated Current (A)	Nominal Cold DCR $(\Omega)^*$	Nominal l²t (A²sec)†	Voltage (V _{DC})	Current (A)
1206SFH100F/24	10	0.010	9	24	100
1206SFH120F/24	12	0.008	14	24	100
1206SFH150F/24	15	0.005	26	24	100
1206SFH200F/24	20	0.003	56	24	100
1206SFH250F/24	25	0.0016	187	24	250
1206SFH300F/24	30	0.0012	270	24	300

^{*} Measured at ≤10% of rated current and 25°C ambient temperature.

Figures FH1-FH2 — Family Performance Curves





[†] Melting I2t at 0.001 sec clear time.

Surface Mount Fuses

Pulse Tolerant Chip Fuses

Notice:

Littelfuse products are not designed for, and shall not be used for, any purpose (including, without limitation, automotive, military, aerospace, medical, life-saving, life-sustaining or nuclear facility applications, devices intended for surgical implant into the body, or any other application in which the failure or lack of desired operation of the product may result in personal injury, death, or property damage) other than those expressly set forth in applicable Littelfuse product documentation. Warranties granted by Littelfuse shall be deemed void for products used for any purpose not expressly set forth in applicable Littelfuse documentation. Littelfuse shall not be liable for any claims or damages arising out of products used in applications not expressly intended by Littelfuse as set forth in applicable Littelfuse documentation. The sale and use of Littelfuse products is subject to Littelfuse Terms and Conditions of Sale, unless otherwise agreed by Littelfuse.

X-ON Electronics

Largest Supplier of Electrical and Electronic Components

Click to view similar products for Surface Mount Fuses category:

Click to view products by Littelfuse manufacturer:

Other Similar products are found below:

FHC20402ADTP FT600-0500-2 NFVC6125S0R50TRF SFT-125MA TF16SN2.00TTD 41921000000 TR/3216LR-500MA CCP2B20TTE

TR-3216FF4-R SST 1-1K SST 5-1K SST 2-1K TR2-TCP500-R F60C500V12AS FCC16501ABTP FCC16102ABTP FHC16322ADTP

0308.250UR 0308.375UR 0308.500UR 0308.750UR 0308001.UR 030801.5UR FCC16202ABTP 3-122-714 3-122-720 3-122-718 3-122
712 3-122-716 03081.25UR CQ06LF 5A 32V CQ06LT 5A 32V SET 2A 125V (G) SET 1A 125V (G) SEF 10A 125V (G) SEF 3A 125V (G)

SEF 4A 125V (G) SEF 6A 125V (G) SEF 7A 125V (G) SET 4A 125V (G) SET 3A 125V (G) SET 5A 125V (G)

F0603G0R03FNTR SKY87604-12 SKY87604-11 SKY87604-13 0154002.DRL 0154008.DRL 0154.125DRL