

# LOCTITE<sup>®</sup> 3090™

September 2012

## PRODUCT DESCRIPTION

LOCTITE<sup>®</sup> 3090™ provides the following product characteristics:

Technology	Cyanoacrylate
Chemical Type	Ethyl cyanoacrylate
Appearance (Comp. A)	Clear to slightly cloudy gel <sup>LMS</sup>
Appearance (Comp. B)	Transparent colorless liquid
Appearance (Mixture)	Clear to slightly cloudy gel
Components	Two component - requires mixing
Viscosity	Thixotropic gel
Cure	Two component cure after mixing
Application	Bonding

LOCTITE<sup>®</sup>  $3090^{\,\text{TM}}$  is a two component, fast curing, gap filling adhesive with excellent bonding characteristics to a variety of substrates including plastics, rubbers and metals. LOCTITE<sup>®</sup>  $3090^{\,\text{TM}}$  is designed for the assembly of parts with varying or undefined bond gaps up to 5 mm (0.2 in), or for applications where complete cure of excess adhesive is a requirement. The gel consistency prevents adhesive flow even on vertical surfaces. LOCTITE<sup>®</sup>  $3090^{\,\text{TM}}$  is also suited for bonding porous materials such as wood, paper, leather and fabric.

# TYPICAL PROPERTIES OF UNCURED MATERIAL Part A:

Specific Gravity @ 25 °C 1.1

Flash Point - See MSDS Casson Viscosity, 25 °C, mPa·s (cP):

Cone and Plate Rheometer 150 to 450<sup>LMS</sup>

Part B:

Casson Viscosity, 25 °C, mPa·s (cP):

Cone and Plate Rheometer 10 to 30

Flash Point - See MSDS

Mixed:

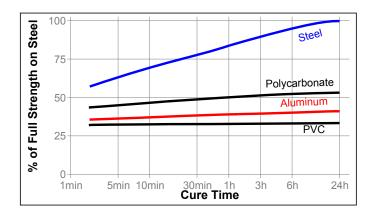
Open Time @ 25 °C, seconds 90 to 180

#### **TYPICAL CURING PERFORMANCE**

Curing is initiated on mixing the Part A and Part B components. Handling strength is achieved rapidly; full strength is achieved over 24 hours.

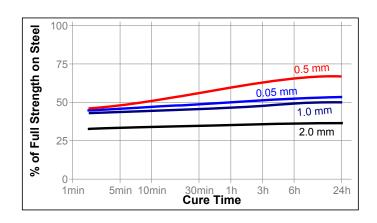
# Cure Speed vs. Substrate

The rate of cure will depend on the substrate used. The graph below shows the shear strength developed with time on steel lap shears compared to different materials and tested according to ISO 4587.



# Cure Speed vs. Bond Gap

The rate of cure will depend on the bondline gap. The following graph shows the shear strength developed with time on Polycarbonate lap shears at different controlled gaps and tested according to ISO 4587.





N/mm²

(psi)

2 (290)

#### **Cure Speed vs. Temperature**

The rate of cure will depend on the ambient temperature. The graph below shows the shear strength developed with time at different temperatures on Polycarbonate lap shears and tested according to ISO 4587.



## TYPICAL PROPERTIES OF CURED MATERIAL

Cured for 1 week @ 22 °C

# **Physical Properties:**

,		
Glass Transition Temperature ISO 11359-	.2, °C	116
Shore Hardness, ISO 868, Durometer D		79
Tensile Strength, at break, ISO 527-3	N/mm² (psi)	28 (4,060)
Tensile Strength, at yield, ISO 527-3	N/mm² (psi)	28 (4,060)
Tensile Modulus, ISO 527-3	N/mm² (psi)	1,870 (271,150)
Elongation, at break, ISO 527-3, %		2.5
Elongation, at yield, ISO 527-3, %		2.5
Coefficient of Thermal Expansion, ISO 11359-2, K <sup>-1</sup>		110×10 <sup>-6</sup>
Coefficient of Thermal Conductivity, ISO 8 W/(m·K)	302,	0.35

# **Electrical Properties:**

Volume Resistivity, IEC 60093, Ω·cm	250×10 <sup>15</sup>
Surface Resistivity, IEC 60093, Ω	400×10 <sup>15</sup>

# TYPICAL PERFORMANCE OF CURED MATERIAL Adhesive Properties

Cured for 30 seconds @ 22 °C Tensile Strength, ISO 6922: Buna-N(Part A only)

N/mm² ≥6<sup>LMS</sup> (psi) (≥870)

Cured for 24 hours @ 22 °C Lap Shear Strength, ISO 4587:		
Steel (grit blasted)	N/mm² (psi)	
Aluminum (etched)	N/mm²	, ,
Zinc dichromate	N/mm²	9
ABS	(psi) * N/mm²	, , ,
PVC	* (psi) N/mm²	, ,
Phenolic	(psi) N/mm²	(1,200) 2
	(psi)	(290)
Polycarbonate	* N/mm² * (psi)	
GRP	N/mm² (psi)	
Nitrile	N/mm² (psi)	1 (145)
Neoprene	N/mm²	`1 ´
Wood (Oak)	(psi) N/mm²	(145) 11
Wood (Pine)	(psi) N/mm²	, ,
Wood (Chipboard)	(psi) N/mm²	
	(psi)	(220)

<sup>\*</sup> substrate failure

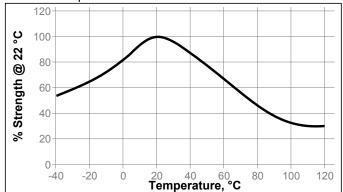
### TYPICAL ENVIRONMENTAL RESISTANCE

Cured for 1 week @ 22 °C Lap Shear Strength, ISO 4587: Steel (grit blasted)

# **Hot Strength**

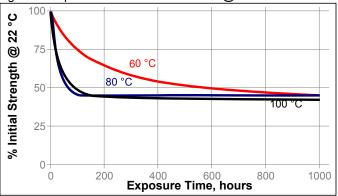
Leather

Tested at temperature



#### **Heat Aging**

Aged at temperature indicated and tested @ 22 °C



#### Chemical/Solvent Resistance

Aged under conditions indicated and tested @ 22 °C.

		% of initial strength			
Environment	°C	100 h	500 h	1000 h	5000 h
Water	22	80	70	60	50
Motor oil	40	85	80	70	65
Unleaded gasoline	22	95	90	80	70
Ethanol	22	90	90	90	80
Isopropanol	22	95	95	95	95
98% RH	40	45	30	30	5

Lap Shear Strength, ISO 4587: Polycarbonate

		% of initial strength			
Environment	°C	100 h	500 h	1000 h	5000 h
Water	22	100	95	95	95
Water	60	90	70	70	60
98% RH	40	95	90	80	75

## **GENERAL INFORMATION**

This product is not recommended for use in pure oxygen and/or oxygen rich systems and should not be selected as a sealant for chlorine or other strong oxidizing materials.

For safe handling information on this product, consult the Material Safety Data Sheet (MSDS).

#### Directions for use:

- Bond areas should be clean and free from grease. Clean all surfaces with a Loctite<sup>®</sup> cleaning solvent and allow to dry.
- To use, Part A and Part B must be blended. Product can be applied directly from dual cartridge by dispensing through the mixer head supplied. Discard the first 1 to 2 cm of bead dispensed.
- Apply mixed adhesive to one of the bond surfaces. Do not use items like tissue or a brush to spread the adhesive. Assemble the parts within a few seconds. The parts should be accurately located, as the short fixture time leaves little opportunity for adjustment.
- Bonds should be held fixed or clamped until adhesive has fixtured.
- Product should be allowed to develop full strength before subjecting to any service loads (typically 24 hours after assembly).

# Loctite Material Specification<sup>LMS</sup>

LMS dated February 12, 2010. Test reports for each batch are available for the indicated properties. LMS test reports include selected QC test parameters considered appropriate to specifications for customer use. Additionally, comprehensive controls are in place to assure product quality and consistency. Special customer specification requirements may be coordinated through Henkel Quality.

#### **Storage**

Store product in the unopened container in a dry location. Storage information may be indicated on the product container labeling.

Optimal Storage: 2 °C to 8 °C. Storage below 2 °C or greater than 8 °C can adversely affect product properties. Material removed from containers may be contaminated during use. Do not return product to the original container. Henkel Corporation cannot assume responsibility for product which has been contaminated or stored under conditions other than those previously indicated. If additional information is required, please contact your local Technical Service Center or Customer Service Representative.

#### Conversions

 $(^{\circ}C \times 1.8) + 32 = ^{\circ}F$   $kV/mm \times 25.4 = V/mil$  mm / 25.4 = inches  $\mu m / 25.4 = mil$   $N \times 0.225 = lb$   $N/mm \times 5.71 = lb/in$   $N/mm^2 \times 145 = psi$   $MPa \times 145 = psi$   $N \cdot m \times 8.851 = lb \cdot in$   $N \cdot m \times 0.738 = lb \cdot ft$   $N \cdot mm \times 0.742 = oz \cdot in$  $m \cdot m \times 0.142 = oz \cdot in$ 

#### Note

The data contained herein are furnished for information only and are believed to be reliable. We cannot assume responsibility for the results obtained by others over whose methods we have no control. It is the user's responsibility to determine suitability for the user's purpose of any production methods mentioned herein and to adopt such precautions as may be advisable for the protection of property and of persons against any hazards that may be involved in the handling and use thereof. In light of the foregoing, Henkel Corporation specifically disclaims all warranties expressed or implied, including warranties of merchantability or fitness for a particular purpose, arising from sale or use of Henkel Corporation's products. Henkel Corporation specifically disclaims any liability for consequential or incidental damages of any kind, including lost profits. The discussion herein of various processes or compositions is not to be interpreted as representation that they are free from domination of patents owned by others or as a license under any Henkel Corporation patents that may cover such processes or compositions. We recommend that each prospective user test his proposed application before repetitive use, using this data as a guide. This product may be covered by one or more United States or foreign patents or patent applications.

#### Trademark usage

Except as otherwise noted, all trademarks in this document are trademarks of Henkel Corporation in the U.S. and elsewhere. <sup>®</sup> denotes a trademark registered in the U.S. Patent and Trademark Office.

Reference 0.1

# **X-ON Electronics**

Largest Supplier of Electrical and Electronic Components

Click to view similar products for Control Switches category:

Click to view products by Loctite manufacturer:

Other Similar products are found below:

80887-99 80932-99 86855-00 88814-30 89721-12 89804-08 EX0011-1 SSN RL01801 50051857-17 50099156-001-05 51.155R-15200 50058920-26 KMK-PA RAL9005 M16 ACCU-SC/L-3000 PORTAPRO CFPS-73-48M WEL.PT-O6 WEL.PT-L8 WEL.PT-K7 WEL.PT-H7 WEL.PT-E9 WEL.PT-D7 WEL.PT-B7 WEL.PT-AA9 WEL.PT-AA8 WEL.PT-A8 WEL.LT-F WEL.LT-4 WEL.LT-1LX WEL.LT-1L WEL.ET-BB WEL.CT5B7 WEL.51361699 RGFRA1903041A1T PLC-60/75 PLC-30/40 PLC-24/30 PLC-40/55 LOC-MIKSER2 8522808 CC-100N V8Y-11Z-Y V8Y-11Z-R V8Y-11Z-O V8Y-11Z-24R V8Y-11Z-24O V8Y-11Z-230B V8Y-11-230W V8Y-11-230O