Digital Attenuator 15.5 dB, 5-Bit, TTL Driver, DC-2.0 GHz

Features

- Attenuation: 0.5 dB Steps to 15.5 dB
- Temperature Stability: ± 0.18 dB from –55°C to +85°C Typical
- Low DC Power Consumption
- Hermetic Surface Mount Package
- Integral TTL Driver
- 50 Ω Nominal Impedance
- Lead-Free CR-12 Package
- 260°C Reflow Compatible
- RoHS* Compliant

Description

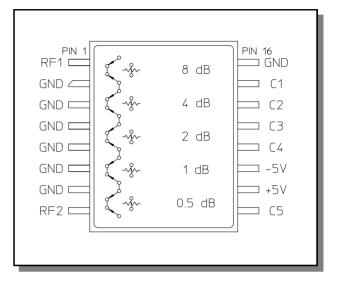
M/A-COM's AT-283-PIN is a GaAs FET 5-bit digital attenuator with a 0.5 dB minimum step size and 15.5 dB total attenuation. This attenuator and integral TTL driver is in a hermetically sealed ceramic 16 lead surface mount package. The AT-283-PIN is ideally suited for use where accuracy, fast switching, very low power consumption and low intermodulation products are required. Typical applications include dynamic range setting in precision receiver circuits and other gain/leveling control circuits. Environmental screening is available. Contact the factory for information.

Ordering Information

Part Number	Package	
AT-283-PIN	Bulk Packaging	
MAAD-007229-0001TR	1000 piece reel	
MAAD-007229-0001TB	Sample Test Board	

Note: Reference Application Note M513 for reel size information.

Functional Schematic



Pin Configuration

Pin No.	Function	Pin No.	Function	
1	RF1	9	C5	
2	GND	10	+5V	
3	GND	11	-5V	
4	GND	12	C4	
5	GND	13	C3	
6	GND	14	C2	
7	GND	15	C1	
8	RF2	16	GND	

The metal bottom of the case must be connected to RF and DC ground.

* Restrictions on Hazardous Substances, European Union Directive 2002/95/EC.

M/A-COM Technology Solutions Inc. (MACOM) and its affiliates reserve the right to make changes to the product(s) or information contained herein without notice. Visit www.macom.com for additional data sheets and product information.

1

ΜΑζΟΜ

Rev. V7



Digital Attenuator 15.5 dB, 5-Bit, TTL Driver, DC-2.0 GHz

Rev. V7

Electrical Specifications: T_A = 25°C¹

Parameter	Test Conditions	Units	Min	Тур	Max
Reference Insertion Loss	DC-0.5 GHz DC-1.0 GHz DC-2.0 GHz	dB dB dB			2.2 2.5 2.9
Attenuation Accuracy ²	Any Single BitDC-2.0 GHzAny Combination of BitsDC-2.0 GHz	 ± (0.25 +3% of attenuation setting in dB) dB ± (0.25 +3% of attenuation setting in dB) dB or ± 0.4 dB, whichever is greater 			
VSWR	DC-1.0 GHz DC-2.0 GHz	-	_		1.6:1 1.7:1
Trise, Tfall Ton, Toff Transients	10% to 90% 50% Control to 90/10% RF In-band (peak—peak)	nS nS mV		10 27 22	
1 dB Compression ³	Input Power 0.05 GHz Input Power 0.5-2.0 GHz	dBm dBm	_	+20 +28	
Input IP ₃ ³	For two-tone input power 0.05 GHz up to +5 dBm 0.5-2.0 GHz	dBm dBm	_	+40 +47	
Input IP ₂ ³	For two-tone input power 0.05 GHz up to +5 dBm 0.5-2.0 GHz	dBm dBm	_	+53 +68	_
V _{CC} V _{EE}		V V	4.5 -8.0	5.0	5.5 -5.0
I _{CC}	$V_{\rm CC}$ = 4.5 to 5.5V Vctl = 0 to 0.8V, or V_{\rm CC} - 2.1V to V _{CC}	mA	—	—	5.0
I _{EE}	V _{EE} = -5.0 to -8.0V	mA	_	—	1.0
Vctl Vctl	Logic 0 (TTL) Logic 1 (TTL)	V V	0.0 2.0	_	0.8 5.0
Input Leakage Current (Low) Input Leakage Current (High)	0 to 0.8V 2.0 to 5.0V	μΑ μΑ	_	_	1.0 1.0

1. All specifications apply when operated with bias voltages of +5.0V for V_{CC} and –5.0V to -8.0V for V_{EE}, and 50 Ω impedance at all ports unless otherwise specified.

2. This attenuator is guaranteed monotonic.

3. $V_{EE} = -5.0V$ for the typical numbers given.

M/A-COM Technology Solutions Inc. (MACOM) and its affiliates reserve the right to make changes to the product(s) or information contained herein without notice. Visit <u>www.macom.com</u> for additional data sheets and product information.

Digital Attenuator 15.5 dB, 5-Bit, TTL Driver, DC-2.0 GHz

Rev. V7

MACOM

Absolute Maximum Ratings ^{4,5}

Parameter	Absolute Maximum	
Maximum Input Power 0.05 GHz 0.5-2.0 GHz	+27 dBm +34 dBm	
V _{cc}	$-0.5 V \le V_{CC} \le +7.0 V$	
V _{EE}	$-8.5 \text{V} \leq \text{V}_{\text{EE}} \leq +0.5 \text{V}$	
V _{CC} - V _{EE}	$-0.5 \text{V} \leq \text{V}_{\text{CC}} - \text{V}_{\text{EE}} \leq 14.5 \text{V}$	
Vin ⁶	$-0.5V \le Vin \le V_{CC} + 0.5V$	
Operating Temperature	-55°C to +125°C	
Storage Temperature	-65°C to +150°C	

4. Exceeding any one or combination of these limits may cause permanent damage to this device.

- M/A-COM does not recommend sustained operation near these survivability limits.
- 6. Standard CMOS TTL interface, latch-up will occur if logic signal is applied prior to power supply.

Handling Procedures

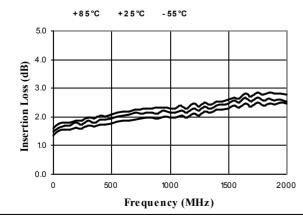
Please observe the following precautions to avoid damage:

Static Sensitivity

Gallium Arsenide Integrated Circuits are sensitive to electrostatic discharge (ESD) and can be damaged by static electricity. Proper ESD control techniques should be used when handling these devices.

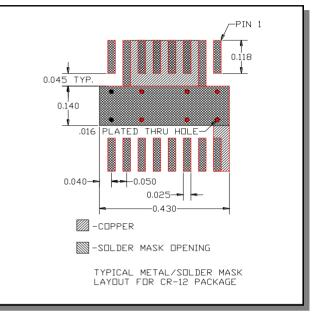
Typical Performance Curves

Reference Insertion Loss vs. Frequency @ Temperature



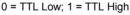
3

Recommended PCB Configuration

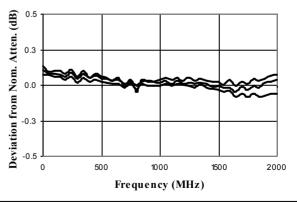


Truth Table (Digital Attenuator)

Control Inputs					
C1	C2	C3	C4	C5	Attenuation
0	0	0	0	0	Reference
1	0	0	0	0	0.5 dB
0	1	0	0	0	1 dB
0	0	1	0	0	2 dB
0	0	0	1	0	4 dB
0	0	0	0	1	8 dB
1	1	1	1	1	15.5 dB







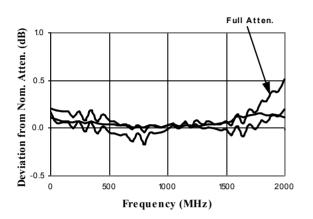
M/A-COM Technology Solutions Inc. (MACOM) and its affiliates reserve the right to make changes to the product(s) or information contained herein without notice. Visit <u>www.macom.com</u> for additional data sheets and product information.



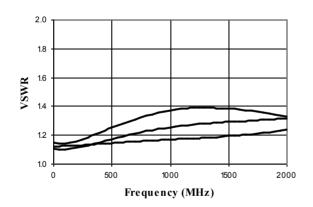
Digital Attenuator 15.5 dB, 5-Bit, TTL Driver, DC-2.0 GHz

Typical Performance Curves

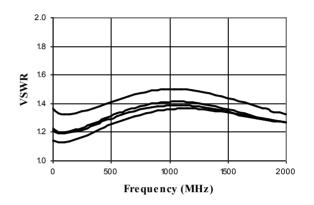
Attenuation Accuracy vs. Frequency 4, 8 dB Bits and Full Attenuation



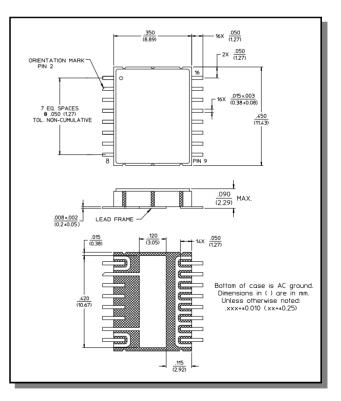
VSWR vs. Frequency 4, 8 dB Bits and Full Attenuation



VSWR vs. Frequency Reference Loss, 0.5, 1, 2 dB Bits



Lead-Free, CR-12 Ceramic Package[†]



[†] Reference Application Note M538 for lead-free solder reflow recommendations.

M/A-COM Technology Solutions Inc. (MACOM) and its affiliates reserve the right to make changes to the product(s) or information contained herein without notice. Visit www.macom.com for additional data sheets and product information.

4

Rev. V7

Digital Attenuator 15.5 dB, 5-Bit, TTL Driver, DC-2.0 GHz



Rev. V7

M/A-COM Technology Solutions Inc. All rights reserved.

Information in this document is provided in connection with M/A-COM Technology Solutions Inc ("MACOM") products. These materials are provided by MACOM as a service to its customers and may be used for informational purposes only. Except as provided in MACOM's Terms and Conditions of Sale for such products or in any separate agreement related to this document, MACOM assumes no liability whatsoever. MACOM assumes no responsibility for errors or omissions in these materials. MACOM may make changes to specifications and product descriptions at any time, without notice. MACOM makes no commitment to update the information and shall have no responsibility whatsoever for conflicts or incompatibilities arising from future changes to its specifications and product descriptions. No license, express or implied, by estoppels or otherwise, to any intellectual property rights is granted by this document.

THESE MATERIALS ARE PROVIDED "AS IS" WITHOUT WARRANTY OF ANY KIND, EITHER EXPRESS OR IMPLIED, RELATING TO SALE AND/OR USE OF MACOM PRODUCTS INCLUDING LIABILITY OR WARRANTIES RELATING TO FITNESS FOR A PARTICULAR PURPOSE, CONSEQUENTIAL OR INCIDENTAL DAMAGES, MERCHANTABILITY, OR INFRINGEMENT OF ANY PATENT, COPYRIGHT OR OTHER INTELLECTUAL PROPERTY RIGHT. MACOM FURTHER DOES NOT WARRANT THE ACCURACY OR COMPLETENESS OF THE INFORMATION, TEXT, GRAPHICS OR OTHER ITEMS CONTAINED WITHIN THESE MATERIALS. MACOM SHALL NOT BE LIABLE FOR ANY SPECIAL, INDIRECT, INCIDENTAL, OR CONSEQUENTIAL DAMAGES, INCLUDING WITHOUT LIMITATION, LOST REVENUES OR LOST PROFITS, WHICH MAY RESULT FROM THE USE OF THESE MATERIALS.

MACOM products are not intended for use in medical, lifesaving or life sustaining applications. MACOM customers using or selling MACOM products for use in such applications do so at their own risk and agree to fully indemnify MACOM for any damages resulting from such improper use or sale.

5

M/A-COM Technology Solutions Inc. (MACOM) and its affiliates reserve the right to make changes to the product(s) or information contained herein without notice. Visit <u>www.macom.com</u> for additional data sheets and product information.

X-ON Electronics

Largest Supplier of Electrical and Electronic Components

Click to view similar products for Attenuators category:

Click to view products by MACOM manufacturer:

Other Similar products are found below :

 HMC305SLP4ETR
 MAAD-009195-000100
 TGL4201-00
 TGL4201-02
 TGL4201-03
 TGL4201-06
 TGL4201-10
 ATN3590-15
 20-50TPC

 D10AA5Z4
 18AH-01
 18AH-08
 ATN3590-09
 20-50RP
 PCAF-10
 EXB-24AT9AR5X
 ATN3580-06
 ATN3580-10
 HMC539ALP3ETR

 ATN3580-02
 WA04P006XCTL
 SKY12408-321LF
 ATN3580-03
 WA04P005XBTL
 HMC-VVD104-SX
 WA04P007XCTL
 SKY12236-11

 MAATSS0018TR-3000
 HMC656-SX
 WA04P001XBTL
 MAAV-007941-TR3000
 WA04P004XBTL
 WA04P002XBTL
 EXB-24N182JX

 EXB-24N181JX
 EXB-24N183JX
 C3A50Z4
 HMC941A
 PAT0816-C-0DB-T5
 PAT0816-C-8DB-T5
 PAT1632-C-3DB-T1
 PAT1632-C-6DB-T1

 T1
 PAT1632-C-10DB-T1
 PAT0816-C-2DB-T5
 PAT0816-C-4DB-T5
 DHM510-0100-006
 CMD172
 MAT10300

 MAT10180
 Image: Patriose of the state of the stat