#### **Termination Insensitive Mixer**



ACH .

Rev. V5

#### Features

- LO 1 TO 3400 MHz
- RF 1 TO 3400 MHz
- IF 1 TO 2000 MHz
- LO DRIVE +10 dBm (NOMINAL)
- HIGH INTERCEPT +18 dBm (TYP.)
- +260°C REFLOW COMPATIBLE

#### Description

The CSM4T is a termination insensitive mixer, designed for use in military, wireless, and test equipment applications. The design utilizes Schottky bridge quad diodes, broadband ferrite baluns and internal loads to provide excellent performance without degradation due to external VSWR mismatches.

#### **Ordering Information**

Part Number	Package
CSM4T	Surface Mount

#### Electrical Specifications: $Z_0 = 50\Omega$ Lo = +10 dBm (Downconverter application only)

**Product Image** 

Demonster	Test Osnaltisma	Units	Typical	Guaranteed	
Parameter	Test Conditions			+25°C	-40° to +85°C
SSB Conversion Loss(max)	fR = 1 to 2400 MHz, fL = 1 to 2400 MHz, fl = 1 to 2000 MHz fR = 1 to 3400 MHz , fL = 1 to 3400 MHz , fL = 1 to 3400 MHz , fl = 1 to 2000 MHz	dB dB	8.0 9.0	9.0 10.0	10.5 11.5
SSB Noise Figure		dB	Within 1 dB of conversion loss		
L - R Isolation (min)	fL = 1 to 2400 MHz fL = 2400 to 3400 MHz	dB	35 25	25 20	24 18
L - I Isolation (min)	fL = 1 to 2400 MHz fL = 2400 to 3400 MHz	dB	35 25	25 20	23 18
R - I Isolation (min)	fR = 1 to 3400 MHz	dB	25		
1 dB Conversion Comp.	fL= +10 dBm	dBm	+7		
Input IP3	fL = 100 to 3400 MHz, fl = 50 to 2000 MHz, fR = 100 to 3400 MHz	dBm	+18		
R-Port VSWR	fR = 1 to 3400 MHz		2.0:1		
L-Port VSWR	fL = 1 to 3400 MHz		2.0:1		
I-Port VSWR	fl = 1 to 2000 MHz		2.0:1		



M/A-COM Technology Solutions Inc. (MACOM) and its affiliates reserve the right to make changes to the product(s) or information contained herein without notice. Visit www.macom.com for additional data sheets and product information.

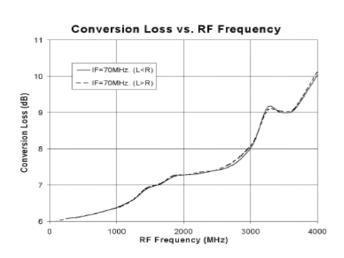
# CSM4T



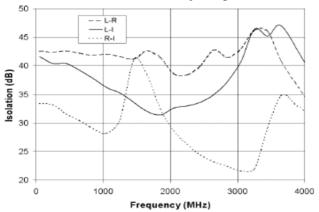
#### **Termination Insensitive Mixer**

Rev. V5

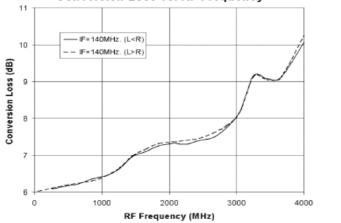
#### **Typical Performance Curves**

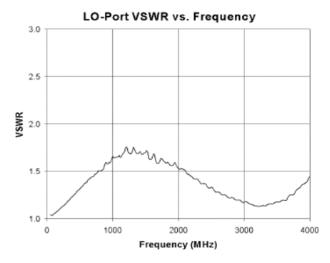




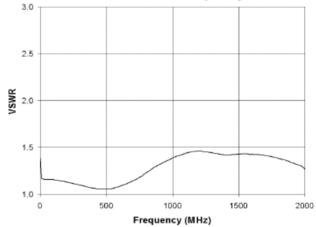


Conversion Loss vs. RF Frequency

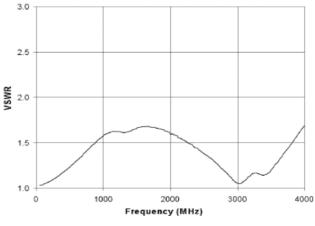




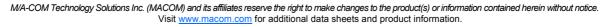
IF-Port VSWR vs. Frequency







2



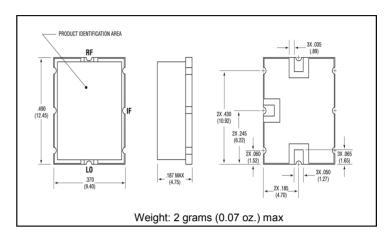
# CSM4T

#### **Termination Insensitive Mixer**



Rev. V5

### Outline Drawing: Surface Mount \*



\* Dimensions are inches (millimeters) ±0.015 (0.38) unless otherwise specified.

#### **Absolute Maximum Ratings**

Parameter	Absolute Maximum		
Operating Temperature	-54°C to +85°C		
Storage Temperature	-65°C to +100°C		
Peak Input Power	+13 dBm max @ +25℃ +10 dBm max @ +85℃		
Peak Input Current	50 mA DC		

M/A-COM Technology Solutions Inc. (MACOM) and its affiliates reserve the right to make changes to the product(s) or information contained herein without notice. Visit www.macom.com for additional data sheets and product information.

#### **Termination Insensitive Mixer**



Rev. V5

M/A-COM Technology Solutions Inc. All rights reserved.

Information in this document is provided in connection with M/A-COM Technology Solutions Inc ("MACOM") products. These materials are provided by MACOM as a service to its customers and may be used for informational purposes only. Except as provided in MACOM's Terms and Conditions of Sale for such products or in any separate agreement related to this document, MACOM assumes no liability whatsoever. MACOM assumes no responsibility for errors or omissions in these materials. MACOM may make changes to specifications and product descriptions at any time, without notice. MACOM makes no commitment to update the information and shall have no responsibility whatsoever for conflicts or incompatibilities arising from future changes to its specifications and product descriptions. No license, express or implied, by estoppels or otherwise, to any intellectual property rights is granted by this document.

THESE MATERIALS ARE PROVIDED "AS IS" WITHOUT WARRANTY OF ANY KIND, EITHER EXPRESS OR IMPLIED, RELATING TO SALE AND/OR USE OF MACOM PRODUCTS INCLUDING LIABILITY OR WARRANTIES RELATING TO FITNESS FOR A PARTICULAR PURPOSE, CONSEQUENTIAL OR INCIDENTAL DAMAGES, MERCHANTABILITY, OR INFRINGEMENT OF ANY PATENT, COPYRIGHT OR OTHER INTELLECTUAL PROPERTY RIGHT. MACOM FURTHER DOES NOT WARRANT THE ACCURACY OR COMPLETENESS OF THE INFORMATION, TEXT, GRAPHICS OR OTHER ITEMS CONTAINED WITHIN THESE MATERIALS. MACOM SHALL NOT BE LIABLE FOR ANY SPECIAL, INDIRECT, INCIDENTAL, OR CONSEQUENTIAL DAMAGES, INCLUDING WITHOUT LIMITATION, LOST REVENUES OR LOST PROFITS, WHICH MAY RESULT FROM THE USE OF THESE MATERIALS.

MACOM products are not intended for use in medical, lifesaving or life sustaining applications. MACOM customers using or selling MACOM products for use in such applications do so at their own risk and agree to fully indemnify MACOM for any damages resulting from such improper use or sale.

<sup>4</sup> 

M/A-COM Technology Solutions Inc. (MACOM) and its affiliates reserve the right to make changes to the product(s) or information contained herein without notice. Visit www.macom.com for additional data sheets and product information.

### **X-ON Electronics**

Largest Supplier of Electrical and Electronic Components

Click to view similar products for RF Mixer category:

Click to view products by MACOM manufacturer:

Other Similar products are found below :

HMC337-SX mamx-009646-23dbml MC4507-2 HMC339-SX CSM5T CHR3664-QEG HMC8192-SX MIQ24MS-2 M85C M74C MD-174-PIN HMC554A-SX HMC521A-SX HMC521ACHIPS HMC558A HMC8191 CMD258C4 CMD258 LT5511EFE MAMX-011023-SMB HMC399MS8TR HMC333TR HMC214MS8TR HMC175MS8TR HMC1043LC3TR MAMXSS0012TR-3000 109728-HMC129LC4 CSM2-13 CSM1-13 SA612AD/01.112 HMC785LP4ETR LT5526EUF#PBF LT5579IUH#PBF HMC773ALC3BTR HMC558ALC3B HMC329ALC3B MY63H SMA5101-TL-H AD8343ARUZ-REEL7 AD608AR AD608ARZ AD831APZ-REEL7 AD8342ACPZ-REEL7 AD8343ARUZ AD8344ACPZ-REEL7 ADL5363ACPZ-R7 ADL5365ACPZ-R7 ADL5801ACPZ-R7 ADL5802ACPZ-R7 HMC1048ALC3B