MA46H146 / MAVR-000146



GaAs Flip-Chip Multiplier Varactor Diode 0.50 Gamma Abrupt

Rev. V5

Features

- Very Low Total Capacitance < 0.06 pF
- Extremely High Q > 15 K
- Silicon Nitride Passivation
- Polymer Scratch Protection
- Surface Mount Configuration
- RoHS* Compliant

Description

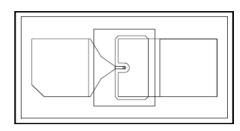
The MA46H146 / MAVR-000146 is a gallium arsenide flip chip multiplier varactor. These devices are facilitated on MOVPE epitaxial wafers using a process designed for high device uniformity and extremely low parasitics. These flip-chip diodes are fully passivated with silicon nitride and have an additional polymide layer for scratch protection. The protective coatings prevent damage to the junction during automated or manual handling. The flip chip configuration is suitable for pick and place insertion.

These GaAs flip chip devices are ideally suited for millimeter wave frequency tunable filters, where extremely low parasitics are required to maintain reasonable Q. In addition, this product can be used in multiplier circuits, for 2X and 3X output frequencies in the millimeter wave frequency bands

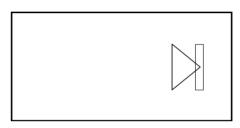
Ordering Information

Part Number	Package		
MA46H146	100 piece gel pack		
MAVR-000146-12030W	100 piece waffle pack		

Chip Layout

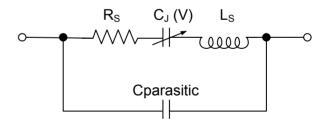


Front View (Circuit Side)



Back View (Operator Side)

Schematic Flip-chip tuning varactor equivalent circuit



^{*} Restrictions on Hazardous Substances, European Union Directive 2011/65/EU.

MA46H146 / MAVR-000146



GaAs Flip-Chip Multiplier Varactor Diode 0.50 Gamma Abrupt

Rev. V5

Electrical Specifications: $T_A = +25$ °C, Gamma = 0.45 - 0.55, $V_R = 0$ to 20 V

Parameter	Test Conditions Uni		Min.	Тур.	Max.
Total Capacitance	$V_R = 0 \text{ V}, 1 \text{ MHz}$ $V_R = 4 \text{ V}, 1 \text{ MHz}$ $V_R = 10 \text{ V}, 1 \text{ MHz}$ $V_R = 25 \text{ V}, 1 \text{ MHz}$	pF	0.033 — —	0.063 0.040 0.032 0.030	0.060 — —
Total Capacitance Ratio	V _R = 0 V / 25 V	_	_	2.1	_
Q Minimum	V _R = 4 V, 50 MHz	_	_	15600	_
Breakdown Voltage	10 μΑ	V	26	_	_
Reverse Current	18 V	nA	_	_	50

Absolute Maximum Ratings^{1,2}

Parameter	Absolute Maximum
Reverse Voltage	-26 V
Forward Current	50 mA
Operating Temperature	-65°C to +150°C
Storage Temperature	-65°C to +150°C
Mounting Temperature	<200°C

Exceeding any one or combination of these limits may cause permanent damage to this device.

Handling Procedures

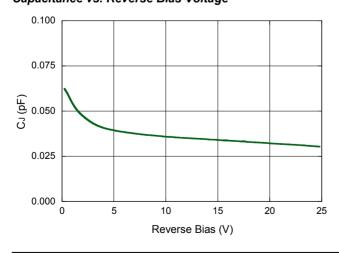
Please observe the following precautions to avoid damage:

Static Sensitivity

These electronic devices are sensitive to electrostatic discharge (ESD) and can be damaged by static electricity. Proper ESD control techniques should be used when handling these devices.

Typical Performance Curves

Capacitance vs. Reverse Bias Voltage



Resistance @ 4 GHz vs. Reverse Bias Voltage



MACOM does not recommend sustained operation near these survivability limits.



GaAs Flip-Chip Multiplier Varactor Diode 0.50 Gamma Abrupt

Rev. V5

Assembly Requirements Using Electrically Conductive Ag Epoxy

These chips are designed to be inserted onto hard or soft substrates with the junction side down. They must be mounted with electrically conductive Ag epoxy. The die can also be assembled with the junction side up, and wire or ribbon bonds made from the bond pads to the circuit trace. Circuit can be preheated to 125 - 150°C. Use a controlled amount of conductive epoxy for each bond pad. Finished, uniform silver epoxy thickness should be between 1 - 2 mils. Cure epoxy per manufacturer's schedule. For extended cure times, temperatures must be below 200°C.

Solders are not recommended due to Tungsten metallization beneath the gold contacts.

Handling Procedures

Please observe the following precautions to avoid damage to the GaAs flip-chips:

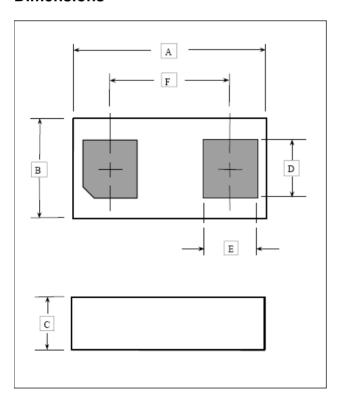
Cleanliness

These chips should be handled in a clean environment. Do not attempt to clean die after installation.

General Handling

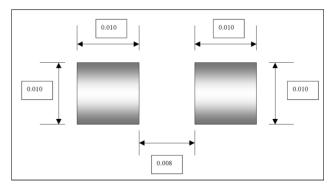
The protective polymer coating on the active areas of these devices provides scratch protection, particularly for the metal airbridge which contacts the anode. Dice can be handled with tweezers or vacuum pickups and are suitable for use with automatic pick-and-place equipment.

Dimensions



Dimension	Inches		Millimeters		
	Min.	Max.	Min.	Max.	
Α	0.025	0.027	0.64	0.69	
В	0.012	0.015	0.30	0.38	
С	0.006	0.008	0.15	0.20	
D	0.007	0.009	0.18	0.23	
Е	0.006	0.008	0.15	0.20	
F	0.015	0.017	0.38	0.43	

Circuit Mounting Dimensions (inches)



MA46H146 / MAVR-000146



GaAs Flip-Chip Multiplier Varactor Diode 0.50 Gamma Abrupt

Rev. V5

M/A-COM Technology Solutions Inc. All rights reserved.

Information in this document is provided in connection with M/A-COM Technology Solutions Inc ("MACOM") products. These materials are provided by MACOM as a service to its customers and may be used for informational purposes only. Except as provided in MACOM's Terms and Conditions of Sale for such products or in any separate agreement related to this document, MACOM assumes no liability whatsoever. MACOM assumes no responsibility for errors or omissions in these materials. MACOM may make changes to specifications and product descriptions at any time, without notice. MACOM makes no commitment to update the information and shall have no responsibility whatsoever for conflicts or incompatibilities arising from future changes to its specifications and product descriptions. No license, express or implied, by estoppels or otherwise, to any intellectual property rights is granted by this document.

THESE MATERIALS ARE PROVIDED "AS IS" WITHOUT WARRANTY OF ANY KIND, EITHER EXPRESS OR IMPLIED, RELATING TO SALE AND/OR USE OF MACOM PRODUCTS INCLUDING LIABILITY OR WARRANTIES RELATING TO FITNESS FOR A PARTICULAR PURPOSE, CONSEQUENTIAL OR INCIDENTAL DAMAGES, MERCHANTABILITY, OR INFRINGEMENT OF ANY PATENT, COPYRIGHT OR OTHER INTELLECTUAL PROPERTY RIGHT. MACOM FURTHER DOES NOT WARRANT THE ACCURACY OR COMPLETENESS OF THE INFORMATION, TEXT, GRAPHICS OR OTHER ITEMS CONTAINED WITHIN THESE MATERIALS. MACOM SHALL NOT BE LIABLE FOR ANY SPECIAL, INDIRECT, INCIDENTAL, OR CONSEQUENTIAL DAMAGES, INCLUDING WITHOUT LIMITATION, LOST REVENUES OR LOST PROFITS, WHICH MAY RESULT FROM THE USE OF THESE MATERIALS.

MACOM products are not intended for use in medical, lifesaving or life sustaining applications. MACOM customers using or selling MACOM products for use in such applications do so at their own risk and agree to fully indemnify MACOM for any damages resulting from such improper use or sale.

X-ON Electronics

Largest Supplier of Electrical and Electronic Components

Click to view similar products for Varactor Diodes category:

Click to view products by MACOM manufacturer:

Other Similar products are found below:

MA46H201-1056 MAVR-001330-12790T MVAM108 SVC704-TL-E SVC710-TL-E 1SV324TPH3F MAVR-000083-0287AT MAVR-044769-12790T SVC203C-AA-TB-E SVC270-TL-E RKV501KJ#R1 RKV606KL#R1 HVL375CKRF-E MA46H204-1056 MA46H202-1088 MA46H202-1056 MA46H203-1056 MA46H120 MA46H070-1056 ISV229(TPH3,F) ISV239(TPH3,F) ISV282(TPH3,F) SMV1275-079LF SVC272-TL-E GC2510-17 MAVR-001350-12790T MAVR-000120-14110P SMV1251-040LF MAVR-000409-0287FT GC2521-450A KVX2301-23-0 KVX3901A-23-4 KVX2162-23-0 KVX1501-23-0 KVX2132-23-0 KVX38S2-23-0 GCX1204-23-0 KVX3901A-23-0 MPV1965-206 KVX2122-23-0 MPV2100-206 KVX2001-23-0 BB172X BB187LX,315 BB535E7904HTSA1 BBY5303WE6327HTSA1 ISV305,L3F ISV270TPH3F ISV239TPH3F ISV281(TPH3,F)