

Digital Attenuator 31.5 dB, 6-Bit, TTL Driver, DC-2.0 GHz

Rev. V4

Features

- Attenuation: 0.5 dB Steps to 31.5 dB
- Low DC Power Consumption
- Plastic SOIC, Wide Body, SMT Package
- Integral TTL Driver
- 50 ohm Impedance
- · Test Boards are Available
- Tape and Reel Packaging Available
- Lead-Free SOW-24 Package
- 100% Matte Tin Plating over Copper
- Halogen-Free "Green" Mold Compound
- 260°C Reflow Compatible
- RoHS* Compliant Version of AT65-0107

Description

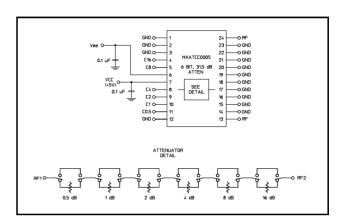
M/A-COM's MAATCC0005 is a GaAs FET 6-bit digital attenuator with a 0.5 dB minimum step size and a 31.5 dB total attenuation range. This device is in a SOIC-24 wide body, plastic surface mount package. The MAATCC0005 is ideally suited for use where accuracy, fast speed, very low power consumption and low costs are required.

Ordering Information

Part Number	Package		
MAATCC0005	Bulk Packaging		
MAATCC0005TR	1000 piece reel		
MAATCC0005-TB	Sample Test Board		

Note: Reference Application Note M513 for reel size information.

Schematic with Off-Chip Components



Pin Configuration

Pin No.	Function	Pin No.	Function	
1	GND	13	RF	
2	GND	14	GND	
3	GND	15	GND	
4	C16	16	GND	
5	C8	17	GND	
6	Vee	18	GND	
7	Vcc	19	GND	
8	C4	20	GND	
9	C2	21	GND	
10	C1	22	GND	
11	C0.5	23	GND	
12	GND	24	RF	

^{*} Restrictions on Hazardous Substances, European Union Directive 2002/95/EC.



Digital Attenuator 31.5 dB, 6-Bit, TTL Driver, DC-2.0 GHz

Rev. V4

Electrical Specifications: $T_A = 25$ °C

Parameter	Parameter Test Conditions		Units	Min	Тур	Max
Insertion Loss	=	DC - 1.0 GHz DC - 2.0 GHz	dB dB	— 3.1 — 3.6		3.6 4.2
Attenuation Accuracy	Any Bit or Combination of Bits	DC - 2.0 GHz	GHz dB — —		_	±(.3 +4% of atten.)
VSWR	Full Range	DC - 2.0 GHz Ratio —			1.8:1	2:1
Switching Speed	50% Cntl to 90%/10% RF 10% to 90% or 90% to 10%	_	_ nS nS		75 20	150 50
1 dB Compression	Ξ	50 MHz 0.5 - 2.0 GHz			+21 +29	_
Input IP ₃	Two-tone inputs up to +5 dBm	50 MHz 0.5-2.0 GHz			+35 +48	_
Vcc ¹ Vee ¹		_	_		5.0 -5.0	5.25 -4.75
V _{IL} V _{IH}	LOW-level input voltage HIGH-level input voltage	_	V V	0.0 2.0	_	0.8 5.0
lin (Input Leakage Current)	Vin = V _{CC} or GND	_	uA	-1.0	_	1.0
Icc (Quiescent Supply Current)	Vcntrl = V _{CC} or GND	_	uA	_	250	400
ΔIcc (Additional Supply Current Per TTL Input Pin)	V_{CC} = Max, Vcntrl = V_{CC} - 2.1 V	_	mA	_	_	1.0
lee	VEE min to max, Vin = V_{IL} or V_{IH}	_	mA	-1.0	-0.2	_

^{1.} Decoupling capacitors (.1 µF) are required on Power Supply lines.

Absolute Maximum Ratings^{2,3}

Parameter	Absolute Maximum
Max. Input Power 0.05 GHz 0.5 - 2.0 GHz	+27 dBm +34 dBm
V _{CC}	-0.5V ≤ V _{CC} ≤ +7.0V
V _{EE}	-8.5V ≤ V _{EE} ≤ +0.5V
V _{CC} - V _{EE}	$-0.5V \le V_{CC} - V_{EE} \le 14.5V$
Vin ⁴	-0.5V ≤ Vin ≤ V _{CC} + 0.5V
Operating Temperature	-40°C to +85°C
Storage Temperature	-65°C to +125°C

Exceeding any one or combination of these limits may cause permanent damage to this device.

M/A-COM does not recommend sustained operation near these survivability limits.

Standard CMOS TTL interface, latch-up will occur if logic signal is applied prior to power supply.



Digital Attenuator 31.5 dB, 6-Bit, TTL Driver, DC-2.0 GHz

Rev. V4

Handling Procedures

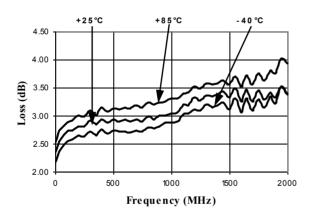
Please observe the following precautions to avoid damage:

Static Sensitivity

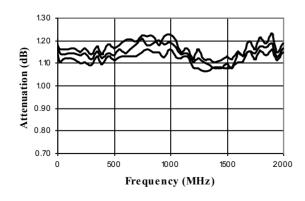
Gallium Arsenide Integrated Circuits are sensitive to electrostatic discharge (ESD) and can be damaged by static electricity. Proper ESD control techniques should be used when handling these devices.

Typical Performance Curves

Loss vs. Temperature



1 dB Bit vs. Temperature

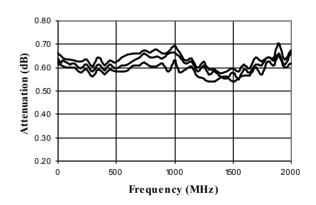


Truth Table (Digital Attenuator)

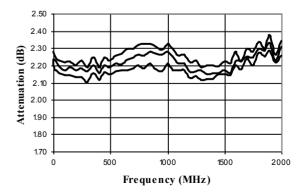
C16	C8	C4	C2	C1	C0.5	Attenuation
0	0	0	0	0	0	Loss. Reference
0	0	0	0	0	1	0.5 dB
0	0	0	0	1	0	1.0 dB
0	0	0	1	0	0	2.0 dB
0	0	1	0	0	0	4.0 dB
0	1	0	0	0	0	8.0 dB
1	0	0	0	0	0	16.0 dB
1	1	1	1	1	1	31.5 dB

0 = TTL Low; 1 = TTL High

0.5 dB Bit vs. Temperature



2 dB Bit vs. Temperature



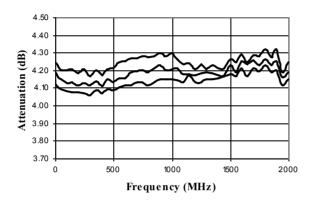


Digital Attenuator 31.5 dB, 6-Bit, TTL Driver, DC-2.0 GHz

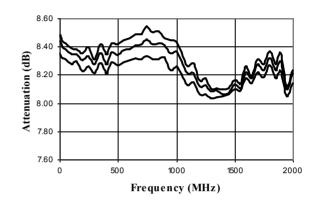
Rev. V4

Typical Performance Curves

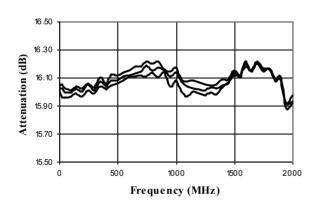
4 dB Bit vs. Temperature



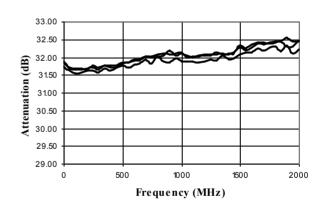
8 dB Bit vs. Temperature



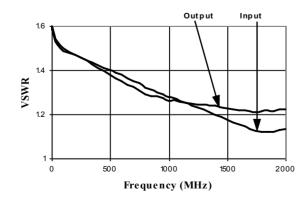
16 dB Bit vs. Temperature



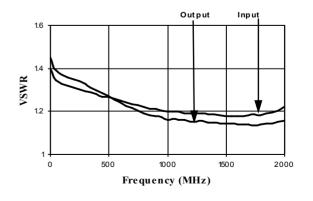
Max Attenuation vs. Temperature



VSWR @ Insertion Loss



VSWR, 0.5 dB Bit



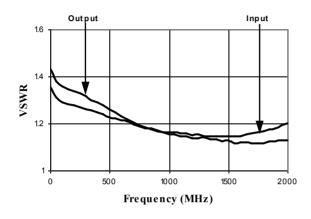


Digital Attenuator 31.5 dB, 6-Bit, TTL Driver, DC-2.0 GHz

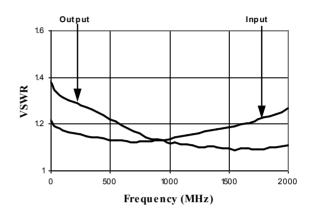
Rev. V4

Typical Performance Curves

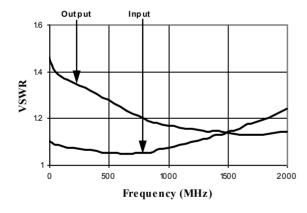
VSWR, 1 dB Bit



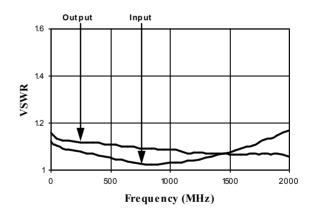
VSWR, 2 dB Bit



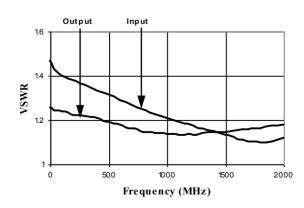
VSWR, 4 dB Bit



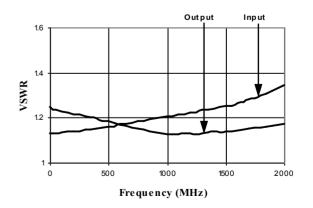
VSWR, 8 dB Bit



VSWR, 16 dB Bit



VSWR, Maximum Attenuation

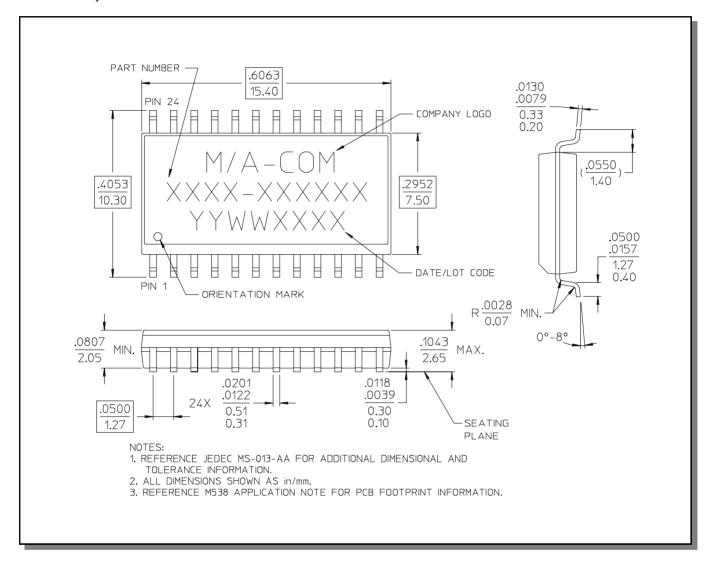




Digital Attenuator 31.5 dB, 6-Bit, TTL Driver, DC-2.0 GHz

Rev. V4

Lead-Free, SOW-24[†]



[†] Reference Application Note M538 for lead-free solder reflow recommendations.



Digital Attenuator 31.5 dB, 6-Bit, TTL Driver, DC-2.0 GHz

Rev. V4

M/A-COM Technology Solutions Inc. All rights reserved.

Information in this document is provided in connection with M/A-COM Technology Solutions Inc ("MACOM") products. These materials are provided by MACOM as a service to its customers and may be used for informational purposes only. Except as provided in MACOM's Terms and Conditions of Sale for such products or in any separate agreement related to this document, MACOM assumes no liability whatsoever. MACOM assumes no responsibility for errors or omissions in these materials. MACOM may make changes to specifications and product descriptions at any time, without notice. MACOM makes no commitment to update the information and shall have no responsibility whatsoever for conflicts or incompatibilities arising from future changes to its specifications and product descriptions. No license, express or implied, by estoppels or otherwise, to any intellectual property rights is granted by this document.

THESE MATERIALS ARE PROVIDED "AS IS" WITHOUT WARRANTY OF ANY KIND, EITHER EXPRESS OR IMPLIED, RELATING TO SALE AND/OR USE OF MACOM PRODUCTS INCLUDING LIABILITY OR WARRANTIES RELATING TO FITNESS FOR A PARTICULAR PURPOSE, CONSEQUENTIAL OR INCIDENTAL DAMAGES, MERCHANTABILITY, OR INFRINGEMENT OF ANY PATENT, COPYRIGHT OR OTHER INTELLECTUAL PROPERTY RIGHT. MACOM FURTHER DOES NOT WARRANT THE ACCURACY OR COMPLETENESS OF THE INFORMATION, TEXT, GRAPHICS OR OTHER ITEMS CONTAINED WITHIN THESE MATERIALS. MACOM SHALL NOT BE LIABLE FOR ANY SPECIAL, INDIRECT, INCIDENTAL, OR CONSEQUENTIAL DAMAGES, INCLUDING WITHOUT LIMITATION, LOST REVENUES OR LOST PROFITS, WHICH MAY RESULT FROM THE USE OF THESE MATERIALS.

MACOM products are not intended for use in medical, lifesaving or life sustaining applications. MACOM customers using or selling MACOM products for use in such applications do so at their own risk and agree to fully indemnify MACOM for any damages resulting from such improper use or sale.

X-ON Electronics

Largest Supplier of Electrical and Electronic Components

Click to view similar products for Attenuators category:

Click to view products by MACOM manufacturer:

Other Similar products are found below:

HMC305SLP4ETR MAAD-009195-000100 TGL4201-00 TGL4201-02 TGL4201-03 TGL4201-06 TGL4201-10 ATN3590-15 20-50TPC

D10AA5Z4 18AH-01 18AH-08 ATN3590-09 20-50RP PCAF-10 EXB-24AT9AR5X ATN3580-06 ATN3580-10 HMC539ALP3ETR

ATN3580-02 WA04P006XCTL SKY12408-321LF ATN3580-03 WA04P005XBTL HMC-VVD104-SX WA04P007XCTL SKY12236-11

MAATSS0018TR-3000 HMC656-SX WA04P001XBTL MAAV-007941-TR3000 WA04P004XBTL WA04P002XBTL EXB-24N182JX

EXB-24N181JX EXB-24N183JX C3A50Z4 HMC941A PAT0816-C-0DB-T5 PAT0816-C-8DB-T5 PAT1632-C-3DB-T1 PAT1632-C-6DB-T1 PAT1632-C-1DB-T1 PAT0816-C-2DB-T5 PAT0816-C-4DB-T5 DHM510-0100-006 CMD172 MAT10300

MAT10180