1:2 Transmission Line Transformer 1 - 1600 MHz

Features

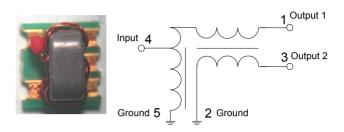
- Surface Mount Package
- 1:2 Impedance
- RoHS* Compliant
- 260°C Reflow Compatible
- Tape and Reel Package

Description

The MABA-010247-2R1250 is a RoHS compliant 1:2 RF transmission line transformer in a surface mount package. The windings of this device are welded to the package substrate for improved reliability and to eliminate lead content.

Ideally suited for high volume cellular and wireless application.

Functional Schematic



Pin Configuration

Pin #	Function	
1	Secondary	
2	Ground	
3	Secondary Dot	
4	Primary Dot (Input)	
5	Primary (Ground)	

Electrical Specifications: Freq. = 1 - 1600 MHz, $T_A = 25^{\circ}C$, $Z_0 = 50 \Omega$, $P_{IN} = 0 \text{ dBm}$

Parameter	Test Conditions Frequency (MHz)	Units	Min.	Тур.	Max.
Insertion Loss	1 - 750 750 - 1250 1250 -1600	dB		1.0 1.5 2.0	 2.5 4.0
Input Return Loss	1 - 500 500 - 1600	dB	20 10	30 15	
Amplitude Unbalance	1 - 1250 1250 - 1600	dB	_	0.5 1.0	1.0 1.2
Phase Unbalance	1 - 1600	o	—	5	10

Ordering Information

Parameter	Package
MABA-010247-2R1250	2000 piece reel

Absolute Maximum Ratings

Parameter	Absolute Maximum
RF Input Power	250 mW
DC Current	50 mA
Operating Temperature	-40°C to +85°C
Storage Temperature	-55°C to +125°C

1

MACOM Technology Solutions Inc. (MACOM) and its affiliates reserve the right to make changes to the product(s) or information contained herein without notice. Visit <u>www.macom.com</u> for additional data sheets and product information.

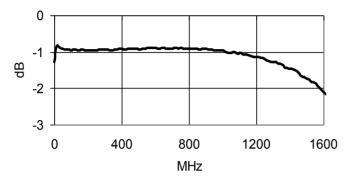


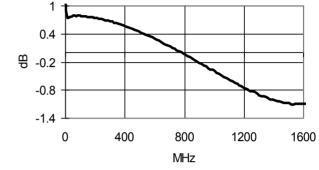
Rev. V4

1:2 Transmission Line Transformer 1 - 1600 MHz

Typical Performance: $T_A = 25^{\circ}C$

Insertion Loss

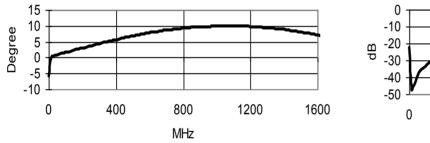


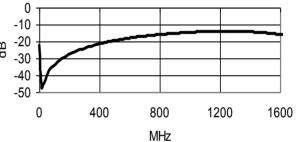


Phase Unbalance

Input Return Loss

Amplitude Unbalance



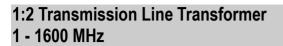


2

MACOM Technology Solutions Inc. (MACOM) and its affiliates reserve the right to make changes to the product(s) or information contained herein without notice. Visit <u>www.macom.com</u> for additional data sheets and product information.



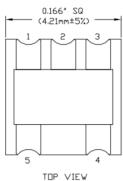
Rev. V4

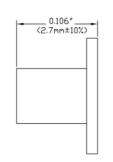


Rev. V4

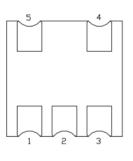
MACOM

Outline Drawing





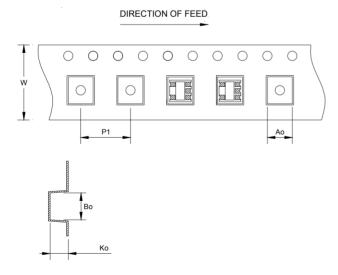
SIDE VIEW



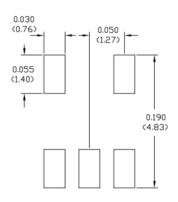
BOTTOM VIEW

Dimensions in inches (mm). $\pm 0.015~(0.38)$. Tolerance: $\pm 0.015~(0.38)$ unless otherwise noted.

Tape & Reel Information



Recommended Footprint



Tape & Reel Information

ltem	Units	Dimension
Qty. per reel	mm	2000
Ao	mm	4.55 ±0.1
Bo	mm	4.75 ±0.1
Ko	mm	3.10 ±0.1
W	mm	12.00 ±0.3
P1	mm	8.00 ±0.1

3

MACOM Technology Solutions Inc. (MACOM) and its affiliates reserve the right to make changes to the product(s) or information contained herein without notice. Visit www.macom.com for additional data sheets and product information.

1:2 Transmission Line Transformer 1 - 1600 MHz



Rev. V4

MACOM Technology Solutions Inc. All rights reserved.

Information in this document is provided in connection with MACOM Technology Solutions Inc ("MACOM") products. These materials are provided by MACOM as a service to its customers and may be used for informational purposes only. Except as provided in MACOM's Terms and Conditions of Sale for such products or in any separate agreement related to this document, MACOM assumes no liability whatsoever. MACOM assumes no responsibility for errors or omissions in these materials. MACOM may make changes to specifications and product descriptions at any time, without notice. MACOM makes no commitment to update the information and shall have no responsibility whatsoever for conflicts or incompatibilities arising from future changes to its specifications and product descriptions. No license, express or implied, by estoppels or otherwise, to any intellectual property rights is granted by this document.

THESE MATERIALS ARE PROVIDED "AS IS" WITHOUT WARRANTY OF ANY KIND, EITHER EXPRESS OR IMPLIED, RELATING TO SALE AND/OR USE OF MACOM PRODUCTS INCLUDING LIABILITY OR WARRANTIES RELATING TO FITNESS FOR A PARTICULAR PURPOSE, CONSEQUENTIAL OR INCIDENTAL DAMAGES, MERCHANTABILITY, OR INFRINGEMENT OF ANY PATENT, COPYRIGHT OR OTHER INTELLECTUAL PROPERTY RIGHT. MACOM FURTHER DOES NOT WARRANT THE ACCURACY OR COMPLETENESS OF THE INFORMATION, TEXT, GRAPHICS OR OTHER ITEMS CONTAINED WITHIN THESE MATERIALS. MACOM SHALL NOT BE LIABLE FOR ANY SPECIAL, INDIRECT, INCIDENTAL, OR CONSEQUENTIAL DAMAGES, INCLUDING WITHOUT LIMITATION, LOST REVENUES OR LOST PROFITS, WHICH MAY RESULT FROM THE USE OF THESE MATERIALS.

MACOM products are not intended for use in medical, lifesaving or life sustaining applications. MACOM customers using or selling MACOM products for use in such applications do so at their own risk and agree to fully indemnify MACOM for any damages resulting from such improper use or sale.

4

MACOM Technology Solutions Inc. (MACOM) and its affiliates reserve the right to make changes to the product(s) or information contained herein without notice. Visit <u>www.macom.com</u> for additional data sheets and product information.

X-ON Electronics

Largest Supplier of Electrical and Electronic Components

Click to view similar products for Audio Transformers / Signal Transformers category:

Click to view products by MACOM manufacturer:

Other Similar products are found below :

CX2041NLT MGPWT-00449-P PE-64961 H1302FNLT H5008FNL H5012FNL H5020FNLT H5077NLT H5084FNLT B78476A9558A003 1812WBT2-4 1879479-1 HX2260FNL HX5014FNL EX2024FNL FL1066 T1137NLT T3012NL PE-65812FNL PE-65848FNLT H1174FNL H1302FNL H5015FNL H5019EFNL H5062FNLT CX2047LNL MGPWT-00059-P MGPWT-00266-P MGPWT-00278-P MGPWT-00431-P TTC-100 TTC-143-H TTC-5032-1 BX1194WNLT HX1234NLT HX5008FNLT HX5019FNL HX5084NL 3-1879385-5 TX1263NLT 4-1879391-0 T1142NL HX6101FNL HX5084FNL HX1148NL HX5020FNLT HX5014FNLT T1124NL 1879732-1 2-1879391-5