

RF 1:1 Flux Coupled Transformer 0.3 - 200 MHz

Rev. V9

Features

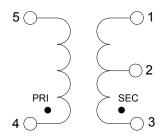
- Surface Mount
- 1:1 impedance
- · Available on Tape and Reel
- · RoHS Compliant and Lead free
- 260°C Reflow Compatible

Description

MABAES0060 is a RoHS compliant device that is equivalent to the ETC1-1T transformer. This device is a 1:1 RF flux coupled transformer in a SM-22 surface mount package and is designed to be utilized in both standard reflow and high temperature soldering

Ideally suited for high volume cellular and wireless applications. Typical applications include single to balanced mode conversion and impedance matching.

Functional Schematic



Pin Configuration²

Pin#	Function	Pin#	Function
1	Secondary	4	Primary dot
2	Secondary CT	5	Primary
3	Secondary Dot		

MACOM recommends connecting unused package pins to ground.

Electrical Specifications: Freq. = 0.3 - 200 MHz, T_A = 25°C, P_{in} = 0 dBm

Parameter	Test Conditions & Frequency (MHz)	Units	Min.	Тур.	Max.
Z ₀ = 50 Ω					
Insertion Loss	0.3 - 200	dB	_	_	1.5
Amplitude Balance	0.3 - 50 0.3 - 200	dB	_	_	0.1 0.5
Phase Balance	0.3 - 50 0.3 - 200	Degree	_	_	1.0 5.0
Input Return Loss	0.3 - 200 5 - 120	dB	_	_	10.0 15.0
Ζ ₀ = 75 Ω					
Insertion Loss	0.3 - 5 5 - 200	dB	_	_	1.7 0.9
Amplitude Balance	0.3 - 50 0.3 - 200	dB	_	_	0.1 0.5
Phase Balance	0.3 - 50 0.3 - 200	Degree	_	_	2.0 5.0
Input Return Loss	0.3 - 5 5 - 120 120 - 200	dB	7 19 15	_	_

Ordering Information¹

Part Number	Package	
MABAES0060	2000 piece reel	

^{1.} Reference Application Note M513 for reel size information.

1



RF 1:1 Flux Coupled Transformer 0.3 - 200 MHz

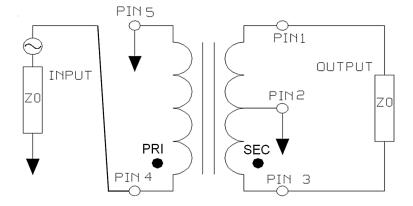
Rev. V9

Absolute Maximum Ratings^{1,2}

Parameter	Units
DC Power	500 mW
DC Current	500 mA
Operating Temperature	-40°C to +85°C

- 1. Exceeding any one or combination of these limits may cause permanent damage to this device.
- 2. The maximum DC current applies to the secondary center tap in applications where the secondary is balanced.

Application Schematic



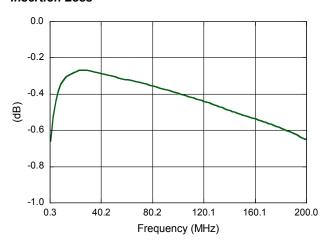


RF 1:1 Flux Coupled Transformer 0.3 - 200 MHz

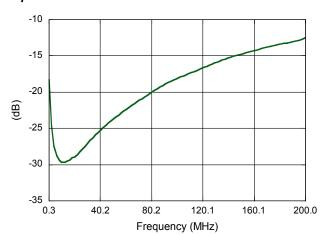
Rev. V9

Typical Performance Curves: Freq. = 0.3 - 200 MHz, T_A = 25°C, Z_0 = 50 Ω , P_{IN} = 0 dBm

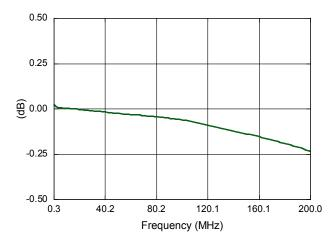
Insertion Loss



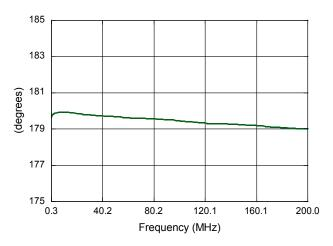
Input Return Loss



Amplitude Balance



Phase Balance



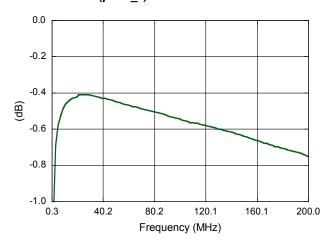


RF 1:1 Flux Coupled Transformer 0.3 - 200 MHz

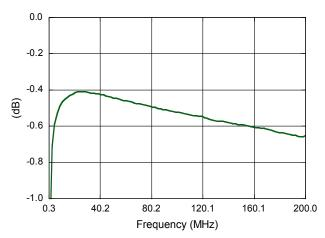
Rev. V9

Typical Performance Curves: Freq. = 0.3 - 200 MHz, T_A = 25°C, Z_0 = 75 Ω , P_{IN} = 0 dBm

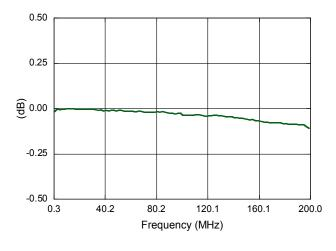
Insertion Loss (pin 4_3)



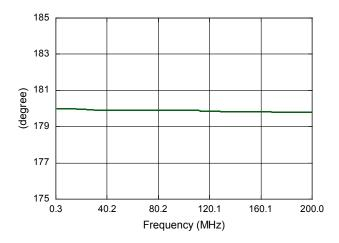
Insertion Loss (pin 4_1)



Amplitude Balance



Phase Balance

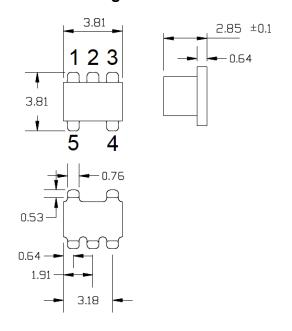




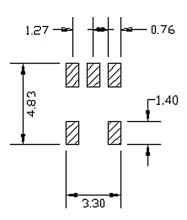
RF 1:1 Flux Coupled Transformer 0.3 - 200 MHz

Rev. V9

Outline Drawing



PCB Layout

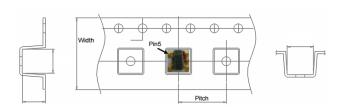


Dimensions in mm.

Tolerance: ±0.38 mm unless otherwise noted. Model number and lot code are printed on the reel.

Lead plating: ENIG on both sides, 0.05 to 0.1 μm gold over 3 to 6 μm nickel.

Carrier Tape Orientation



Tape & Reel Information

Parameter	Units	Value		
Qty per reel	-	2000		
Reel Size	mm	330		
Tape Width	mm	12		
Pitch	mm	8		
Orientation	-	F5		
Reference Application Note ANI-019 for orientation				

5



RF 1:1 Flux Coupled Transformer 0.3 - 200 MHz

Rev. V9

MACOM Technology Solutions Inc. All rights reserved.

Information in this document is provided in connection with MACOM Technology Solutions Inc ("MACOM") products. These materials are provided by MACOM as a service to its customers and may be used for informational purposes only. Except as provided in MACOM's Terms and Conditions of Sale for such products or in any separate agreement related to this document, MACOM assumes no liability whatsoever. MACOM assumes no responsibility for errors or omissions in these materials. MACOM may make changes to specifications and product descriptions at any time, without notice. MACOM makes no commitment to update the information and shall have no responsibility whatsoever for conflicts or incompatibilities arising from future changes to its specifications and product descriptions. No license, express or implied, by estoppels or otherwise, to any intellectual property rights is granted by this document.

THESE MATERIALS ARE PROVIDED "AS IS" WITHOUT WARRANTY OF ANY KIND, EITHER EXPRESS OR IMPLIED, RELATING TO SALE AND/OR USE OF MACOM PRODUCTS INCLUDING LIABILITY OR WARRANTIES RELATING TO FITNESS FOR A PARTICULAR PURPOSE, CONSEQUENTIAL OR INCIDENTAL DAMAGES, MERCHANTABILITY, OR INFRINGEMENT OF ANY PATENT, COPYRIGHT OR OTHER INTELLECTUAL PROPERTY RIGHT. MACOM FURTHER DOES NOT WARRANT THE ACCURACY OR COMPLETENESS OF THE INFORMATION, TEXT, GRAPHICS OR OTHER ITEMS CONTAINED WITHIN THESE MATERIALS. MACOM SHALL NOT BE LIABLE FOR ANY SPECIAL, INDIRECT, INCIDENTAL, OR CONSEQUENTIAL DAMAGES, INCLUDING WITHOUT LIMITATION, LOST REVENUES OR LOST PROFITS, WHICH MAY RESULT FROM THE USE OF THESE MATERIALS.

MACOM products are not intended for use in medical, lifesaving or life sustaining applications. MACOM customers using or selling MACOM products for use in such applications do so at their own risk and agree to fully indemnify MACOM for any damages resulting from such improper use or sale.

X-ON Electronics

Largest Supplier of Electrical and Electronic Components

Click to view similar products for Audio Transformers / Signal Transformers category:

Click to view products by MACOM manufacturer:

Other Similar products are found below:

CX2041NLT MGPWT-00449-P PE-64961 H1302FNLT H5008FNL H5012FNL H5020FNLT H5077NLT H5084FNLT

B78476A9558A003 1812WBT2-4 1879479-1 HX2260FNL HX5014FNL EX2024FNL FL1066 T1137NLT T3012NL PE-65812FNL PE65848FNLT H1174FNL H1302FNL H5015FNL H5019EFNL H5062FNLT CX2047LNL MGPWT-00059-P MGPWT-00266-P MGPWT00278-P MGPWT-00431-P TTC-100 TTC-143-H TTC-5032-1 BX1194WNLT HX1234NLT HX5008FNLT HX5019FNL HX5084NL 31879385-5 TX1263NLT 4-1879391-0 T1142NL HX6101FNL HX5084FNL HX1148NL HX5020FNLT HX5014FNLT T1124NL
1879732-1 2-1879391-5