

Quad Driver for GaAs FET Switches and Attenuators

Rev. V3

Features

- High Speed CMOS Technology
- · Complementary Outputs
- Positive Voltage Control
- Low Power Dissipation
- Plastic SOIC Package for SMT Applications
- Tape and Reel Packaging Available
- Lead-Free SOIC-16 Package
- 100% Matte Tin Plating over Copper
- Halogen-Free "Green" Mold Compound
- 260°C Reflow Compatible
- RoHS* Compliant Version of DR65-0001

Description

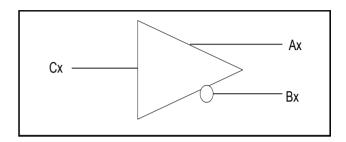
M/A-COM's MADRCC0004 is a Quad channel driver used to translate TTL control inputs into gate voltages for GaAs FET microwave switches and attenuators. High speed analog CMOS technology is utilized to achieve low power dissipation at moderate to high speeds, encompassing most microwave switching applications.

Ordering Information

Part Number	Package			
MADRCC0004	Bulk Packaging			
MADRCC0004TR	1000 piece reel			

Note: Reference Application Note M513 for reel size information.

Logic Diagram



Pin Configuration

Pin No.	Function	Pin No.	Function
1	А3	9	C2
2	В3	10	C1
3	A4	11	GND
4	B4	12	GND
5	V _{EE}	13	A1
6	V _{CC}	14	B1
7	C4	15	A2
8	C3	16	B2

Guaranteed Operating Ranges

Symbol	Parameter ¹	Unit	Min	Typical	Max
V _{CC}	Positive DC Supply Voltage	V	4.5	5.0	5.5
V _{EE}	Negative DC Supply Voltage	V	-5.5	-5.0	-4.5
T _A	Operating Ambient Temperature	°C	-40	+25	+85
I _{OH}	DC Output Current - HIGH		_	_	-1.0
I _{OL} DC Output Current - LOW		mA	_	_	1.0
T _{rise} , T _{fall}	Maximum Input Rise or Fall Time	nS	_	_	500

^{1.} All voltages are relative to GND.

^{*} Restrictions on Hazardous Substances, European Union Directive 2002/95/EC.



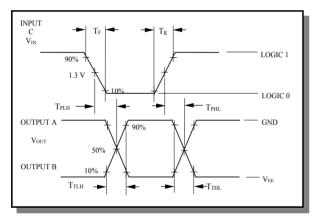
Quad Driver for GaAs FET Switches and Attenuators

Rev. V3

AC & DC Characteristics Over Guaranteed Operating Range

Symbol	Parameter	Test Conditions		Units	Min	Тур	Max
V _{IH}	Input HIGH Voltage	Guaranteed HIGH Input Voltage		V	2.0	_	-
V_{IL}	Input LOW Voltage	Guaranteed LO	Guaranteed LOW Input Voltage		ı	_	0.8
V _{OH}	Output HIGH Voltage	$I_{OH} = -1 \text{ mA}$	V _{EE} = Max	V	- 0.1	_	-
V_{OL}	Output LOW Voltage	I _{OL} = 1 mA	V _{EE} = Max	V	1	_	V _{EE} + 0.1
I _{IN}	Input Current	$V_{IN} = V_{CC}$ or GND	V _{EE} = Min	μΑ	-10	0	10
I _{cc}	Quiescent Supply Current	V _{CC} = Max	$V_{EE} = Min$ $V_{IN} = V_{CC} \text{ or GND}$	μA	_	_	400
ΔI_{CC}	Additional Supply Current, per TTL Input pin	V _{CC} = Max	$V_{IN} = V_{CC} - 2.1V$	mA	1	_	1.0
T_{PHL},T_{PLH}	Propagation Delay	Guaranteed -40° C to + 85° C		nS	1	_	50
T_{THL},T_{TLH}	Output Transition Time	Guaranteed -40° C to + 85° C		nS	_	_	25
	Delay Skew, Output A to Output B	Guaranteed -40° C to + 85° C		nS	_	_	8

Switching Waveforms



Note: See Switching Wave Forms for the definition of the switching terms. Supplies must be by-passed with .01 μF Capacitors.

Note: Unused inputs must be tied to Ground

Handling Procedures

Please observe the following precautions to avoid damage:

Static Sensitivity

Silicon Integrated Circuits are sensitive to electrostatic discharge (ESD) and can be damaged by static electricity. Proper ESD control techniques should be used when handling these devices.

Absolute Maximum Ratings^{2,3}

Parameter	Absolute Maximum
V _{cc}	5V to + 6.0 V
V _{EE}	- 6.0 V to5 V
V _{CC} - V _{EE}	12 V
V _{IN} ⁴	V _{CC} + .5 V
V _{OUT}	V _{EE} 5 V
Storage Temperature	-65°C to +150°C
Operating Temperature	-40°C to +85°C

- Exceeding any one or combination of these limits may cause permanent damage to this device.
- M/A-COM does not recommend sustained operation near these survivability limits.
- Standard CMOS TTL interface, latch-up will occur if logic signal is applied prior to power supply.

Truth Table

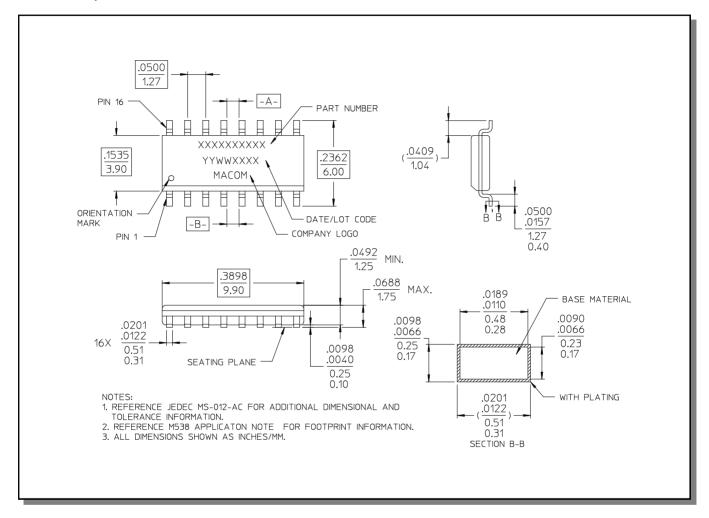
Input	Outputs		
C _X	A _X	B _X	
0	V _{EE}	GND	
1	GND	V_{EE}	



Quad Driver for GaAs FET Switches and Attenuators

Rev. V3

Lead-Free, SOIC-16[†]



[†] Reference Application Note M538 for lead-free solder reflow recommendations.

MADRCC0004



Quad Driver for GaAs FET Switches and Attenuators

Rev. V3

M/A-COM Technology Solutions Inc. All rights reserved.

Information in this document is provided in connection with M/A-COM Technology Solutions Inc ("MACOM") products. These materials are provided by MACOM as a service to its customers and may be used for informational purposes only. Except as provided in MACOM's Terms and Conditions of Sale for such products or in any separate agreement related to this document, MACOM assumes no liability whatsoever. MACOM assumes no responsibility for errors or omissions in these materials. MACOM may make changes to specifications and product descriptions at any time, without notice. MACOM makes no commitment to update the information and shall have no responsibility whatsoever for conflicts or incompatibilities arising from future changes to its specifications and product descriptions. No license, express or implied, by estoppels or otherwise, to any intellectual property rights is granted by this document.

THESE MATERIALS ARE PROVIDED "AS IS" WITHOUT WARRANTY OF ANY KIND, EITHER EXPRESS OR IMPLIED, RELATING TO SALE AND/OR USE OF MACOM PRODUCTS INCLUDING LIABILITY OR WARRANTIES RELATING TO FITNESS FOR A PARTICULAR PURPOSE, CONSEQUENTIAL OR INCIDENTAL DAMAGES, MERCHANTABILITY, OR INFRINGEMENT OF ANY PATENT, COPYRIGHT OR OTHER INTELLECTUAL PROPERTY RIGHT. MACOM FURTHER DOES NOT WARRANT THE ACCURACY OR COMPLETENESS OF THE INFORMATION, TEXT, GRAPHICS OR OTHER ITEMS CONTAINED WITHIN THESE MATERIALS. MACOM SHALL NOT BE LIABLE FOR ANY SPECIAL, INDIRECT, INCIDENTAL, OR CONSEQUENTIAL DAMAGES, INCLUDING WITHOUT LIMITATION, LOST REVENUES OR LOST PROFITS, WHICH MAY RESULT FROM THE USE OF THESE MATERIALS.

MACOM products are not intended for use in medical, lifesaving or life sustaining applications. MACOM customers using or selling MACOM products for use in such applications do so at their own risk and agree to fully indemnify MACOM for any damages resulting from such improper use or sale.

X-ON Electronics

Largest Supplier of Electrical and Electronic Components

Click to view similar products for RF Wireless Misc category:

Click to view products by MACOM manufacturer:

Other Similar products are found below:

R415720000 HMC598-SX RX98-4 MABT-011000-14235P W2SW0001-SHLD HMC1110-SX HMC579-SX R417703118 MA4BN1840-1
HMC443LP4ETR HMC561LP3ETR STHVDAC-253MF3 ADL5390ACPZ-REEL7 ADA4304-2ACPZ-R2 ADA4304-2ACPZ-R7
ADA4304-3ACPZ-R2 ADA4304-4ACPZ-R2 ADA4304-4ACPZ-R7 ADA4304-3ACPZ-R7 HMC760LC4B HMC577LC4B HMC370LP4E
HMC443LP4E HMC444LP4E HMC445LP4E HMC448 HMC448LC3B HMC1096LP3ETR HMC573LC3BTR HMC575LP4 HMC576
HMC576LC3BTR HMC578 HMC578LC3B HMC578-SX HMC598 HMC814 HMC814LC3B HMC814LC3BTR SML1 MADRCC0004
MADRCC0007 MAX2045ETJ+ CMX881E1 SA606DK/01,118 MAX1005CEE+ MAX9990ETP+ MADRCC0005 MADRCC0006
HMC448LC3BTR