

Rev. V2

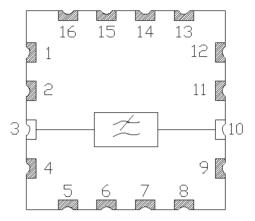
Features

- 75 Ω
- Surface Mount 18 mm device
- Low Insertion Loss to 684 MHz
- Matched to 1218 MHz
- · RoHS Compliant and Pb free

Description

MAFL-011082 is a reflection less low pass filter with a pass band from 5 - 684 MHz with low insertion loss in the pass band and excellent matched return loss to 1218 MHz.

Functional Schematic



Ordering Information^{1,2}

Part Number	Package		
MAFL-011082	300 piece reel		
MAFL-011082-TB	Sample Board		

- 1. Reference Application Note M513 for reel size information.
- 2. All sample boards include 5 loose parts.

Pin Configuration^{3,4}

Pin #	Function
1, 2, 4, 5, 6, 7, 8, 9, 11, 12, 13, 14, 15, 16	Ground
3	Input Port
10	Output Port

- 3. MACOM recommends connecting unused package pins to ground.
- The exposed pad centered on the package bottom must be connected to RF, DC and thermal ground.

Electrical Specifications: $T_A = 25$ °C, $Z_0 = 75$ Ω

Parameter	Test Conditions Frequency (MHz)	Units	Min	Typical	Max
Insertion Loss	5 - 684	dB	_	0.75	1.0
Filter Rejection	1000 1218	dB	22 35	24 45	_
Filter Input Port Return Loss	5 - 1218	dB	18	22	_

^{*} Restrictions on Hazardous Substances, compliant to current RoHS EU directive.



Rev. V2

Absolute Maximum Ratings^{5,6}

Parameter	Value		
RF Power	250 mW		
DC Current	30 mA		
Operating & Storage Temperature	-40°C to +85°C		

- 5. Exceeding any one or combination of these limits may cause permanent damage to this device.
- MACOM does not recommend sustained operation near these survivability limits.

Handling Procedures

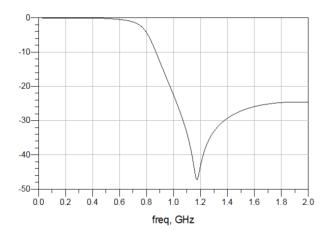
Please observe the following precautions to avoid damage:

Static Sensitivity

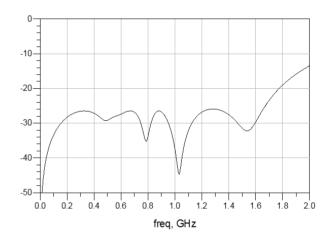
These electronic devices are sensitive to electrostatic discharge (ESD) and can be damaged by static electricity. Proper ESD control techniques should be used when handling these devices.

Typical Performance Curves

Low Pass Filter



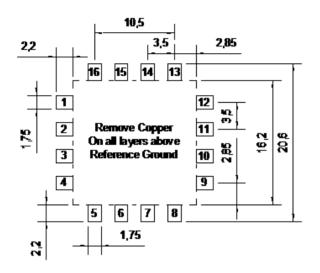
Input Port Return Loss





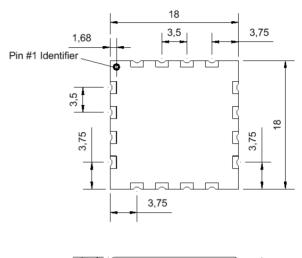
Rev. V2

Recommended PCB Configuration



Dimensions in mm. Tolerance: $.x \pm 0.1$, $.xx \pm 0.05$

Filter Outline Drawing

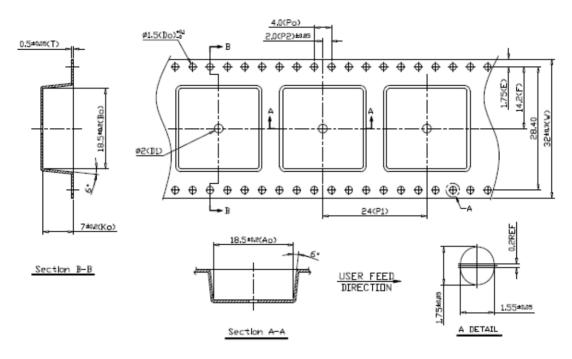







Rev. V2

Tape & Reel Information



Orientation



Dimensions

Parameter	Units	Value		
Qty per reel		300		
Reel Size	mm	330		
Tape Width	mm	32.00		
Pitch	mm	24.00		
Ao	mm	18.5		
Во	mm	18.5		
Ko	mm	7.0		
Orientation	_	F30		
Reference Application Note ANI-019 for orientation				

MAFL-011082



Reflection-less Low Pass Filter 5 - 684 MHz

Rev. V2

MACOM Technology Solutions Inc. All rights reserved.

Information in this document is provided in connection with MACOM Technology Solutions Inc ("MACOM") products. These materials are provided by MACOM as a service to its customers and may be used for informational purposes only. Except as provided in MACOM's Terms and Conditions of Sale for such products or in any separate agreement related to this document, MACOM assumes no liability whatsoever. MACOM assumes no responsibility for errors or omissions in these materials. MACOM may make changes to specifications and product descriptions at any time, without notice. MACOM makes no commitment to update the information and shall have no responsibility whatsoever for conflicts or incompatibilities arising from future changes to its specifications and product descriptions. No license, express or implied, by estoppels or otherwise, to any intellectual property rights is granted by this document.

THESE MATERIALS ARE PROVIDED "AS IS" WITHOUT WARRANTY OF ANY KIND, EITHER EXPRESS OR IMPLIED, RELATING TO SALE AND/OR USE OF MACOM PRODUCTS INCLUDING LIABILITY OR WARRANTIES RELATING TO FITNESS FOR A PARTICULAR PURPOSE, CONSEQUENTIAL OR INCIDENTAL DAMAGES, MERCHANTABILITY, OR INFRINGEMENT OF ANY PATENT, COPYRIGHT OR OTHER INTELLECTUAL PROPERTY RIGHT. MACOM FURTHER DOES NOT WARRANT THE ACCURACY OR COMPLETENESS OF THE INFORMATION, TEXT, GRAPHICS OR OTHER ITEMS CONTAINED WITHIN THESE MATERIALS. MACOM SHALL NOT BE LIABLE FOR ANY SPECIAL, INDIRECT, INCIDENTAL, OR CONSEQUENTIAL DAMAGES, INCLUDING WITHOUT LIMITATION, LOST REVENUES OR LOST PROFITS, WHICH MAY RESULT FROM THE USE OF THESE MATERIALS.

MACOM products are not intended for use in medical, lifesaving or life sustaining applications. MACOM customers using or selling MACOM products for use in such applications do so at their own risk and agree to fully indemnify MACOM for any damages resulting from such improper use or sale.

X-ON Electronics

Largest Supplier of Electrical and Electronic Components

Click to view similar products for Autotransformers category:

Click to view products by MACOM manufacturer:

Other Similar products are found below:

1-150 ESS 104 ESS 120 115 ARM-3.0/1 ATS1000VA-230/110V U ATS1500VA-230/110V U ATS1500VA-230/110V U+UMS

ATS200VA-230/110V ATS600VA-230/110V TS50-230V/115V-001 HSN0103-1.25KW HSN0203-1.82KW HSN0303-3.38KW OIEA1

OIEA15 OIEA3 OIEA8 N-1000MG N-3MG N-4MG N-5MG N-6U N-7MG N-150MG 170 175-0F 150-0F 115-0F 112-0F ATS25
230V/115V-001 ATST1000-230V/115V-001 ATST1000-230V/115V-002 ATST100-230V/115V-001 ATST100-230V/115V-001

ATST3000-230V/115V-001 ATST3000-230V/115V-002 ATST3000-230V/115V-002 ATST400-230V/115V-001 ATST400-230V/115V-002

ATST600-230V/115V-001 ATST600-230V/115V-002 ATST600-115V/230V-001 TST 150-230V/115V-002 VP-1000VA