

# 3 Watt Cellular T/R and Antenna Changeover Switch DC - 3.0 GHz

Rev. V5

#### **Features**

- Low Insertion Loss: < 0.4 dB @ 1900 MHz
- Low Current Consumption: <20 μA @ +5V</li>
- High Intercept Point: 58 dBm @ 1 GHz
- Positive or Negative Voltage Control
- CDMA, W-CDMA, TDMA, GSM, PCS and DCS
- Lead-Free Plastic SOT-26 Package
- Halogen-Free "Green" Mold Compound
- 260°C Reflow Compatible
- RoHS\* Compliant Version of SW-425

# **Description**

The MASWSS0143 is a GaAs monolithic switch in a lead-free, SOT-26 surface mount plastic package. This device is ideally suited for applications where very low power consumption, low intermodulation products and very small size are required.

Typical applications include internal / external antenna select switch for portable telephones and data radios. In addition because of its low loss, good isolation, and inherent speed, the MASWSS0143 can be used as a conventional T/R switch or as an antenna diversity switch.

The MASWSS0143 can be used in power applications up to 3 watts in systems such as cellular PCS, CDMA, W-CDMA, TDMA, GSM and other analog / digital wireless communications systems.

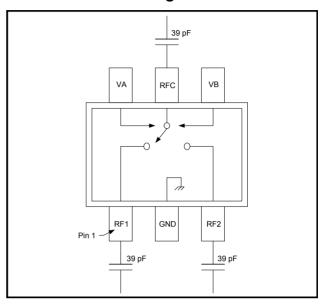
The MASWSS0143 is fabricated using a 0.5 micron gate length GaAs pHEMT process. The process features full chip passivation for increased performance and reliability.

# Ordering Information <sup>1</sup>

Part Number	Package
MASWSS0143	Bulk Packaging
MASWSS0143TR	1000 piece reel
MASWSS0143TR-3000	3000 piece reel

<sup>1.</sup> Reference Application Note M513 for reel size information.

# **Functional Block Diagram**



# **Pin Configuration**

Pin No.	Function	Description		
1	RF1	RF In/Out		
2	GND	RF Ground		
3	RF2	RF In/Out		
4	VB	Voltage Control B		
5	RFC	RF Common		
6	VA	Voltage Control A		

# **Absolute Maximum Ratings <sup>2,3</sup>**

Parameter	Absolute Maximum
Input Power (1 GHz) 5 V Control	+36 dBm
Operating Temperature	-40°C to +85°C
Storage Temperature	-65°C to +150°C

- 2. Exceeding any one or combination of these limits may cause permanent damage to this device.
- M/A-COM Technology does not recommend sustained operation near these survivability limits.

<sup>\*</sup> Restrictions on Hazardous Substances, European Union Directive 2002/95/EC.



# 3 Watt Cellular T/R and Antenna Changeover Switch DC - 3.0 GHz

Rev. V5

# Electrical Specifications: TA = 25°C, VCTL = 0/5 V, $P_{IN}$ = 30 dBm, $Z_0$ = 50 $\Omega^4$

Parameters	Test Conditions	Units	Min.	Тур.	Max.
	DC - 1 GHz	dB	_	0.35	0.50
Insertion Loss	1 - 2 GHz	dB	_	0.40	_
	2 - 3 GHz	dB	_	0.65	_
	DC - 1 GHz	dB	18	22	_
Isolation	1 - 2 GHz	dB	_	16	_
	2 - 3 GHz	dB	_	11	_
VSWR	DC - 3 GHz	Ratio	_	1.2:1	_
P1dB	1 GHz	dBm		36	_
IP2	2-Tone, 5 MHz Spacing, 1 GHz Pin = +10 dBm / Tone		_	110	_
IP3	2-Tone, 5 MHz Spacing, 1 GHz Pin = +10 dBm / Tone	dBm		58	_
2nd Harmonics	Pin = $+30$ dBm, $f_0 = 1$ GHz	dBc		-78	_
3rd Harmonics	Pin = $+30$ dBm, $f_0 = 1$ GHz	dBc		-82	-70
Trise, Tfall	10% to 90% RF, 90% to 10% RF	ns	_	20	_
Ton, Toff	50% control to 90% RF, 50% control to 10% RF	ns		60	_
Transients		mV		20	
Control Current	VCTL = 5 V	mA	_	5	20

<sup>4.</sup> For positive voltage control, external DC blocking capacitors are required on all RF ports.

# Truth Table 5,6

Control A	Control B	RFC - RF1	RFC - RF2
0	1	Off	On
1	0	On	Off

Differential voltage, V (state 1) - V (state 0), must be +2.5 V minimum and must not exceed 8 V.

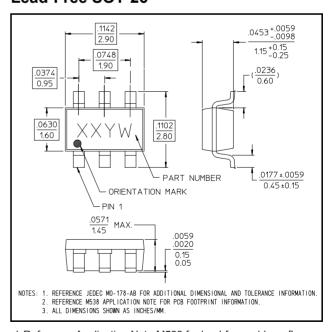
# **Handling Procedures**

Please observe the following precautions to avoid damage:

# Static Sensitivity

Gallium Arsenide Integrated Circuits are sensitive to electrostatic discharge (ESD) and can be damaged by static electricity. Proper ESD control techniques should be used when handling these devices.

# Lead-Free SOT-26<sup>†</sup>



 $<sup>\</sup>uparrow$  Reference Application Note M538 for lead-free solder reflow recommendations.

<sup>6.</sup> 0 = -8 V to 0 V, 1 = -5.5 V to 8.0 V

Plating is 100% matte tin over copper.

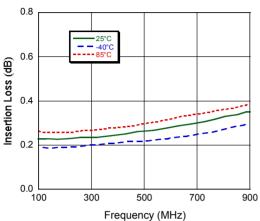


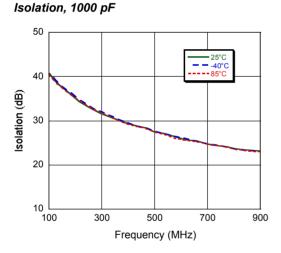
# 3 Watt Cellular T/R and Antenna Changeover Switch DC - 3.0 GHz

Rev. V5

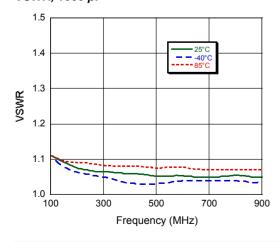
# **Typical Performance Curves**

## Insertion Loss, 1000 pF

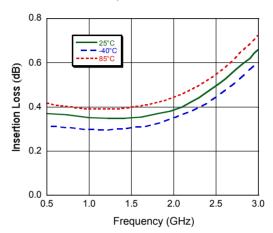




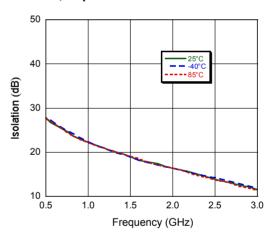
## VSWR, 1000 pF



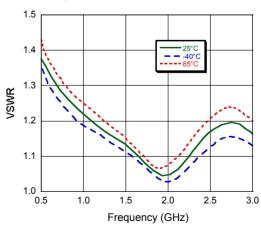
## Insertion Loss, 39 pF



#### Isolation, 39 pF



#### VSWR, 39 pF



# **MASWSS0143**



# 3 Watt Cellular T/R and Antenna Changeover Switch DC - 3.0 GHz

Rev. V5

## M/A-COM Technology Solutions Inc. All rights reserved.

Information in this document is provided in connection with M/A-COM Technology Solutions Inc ("MACOM") products. These materials are provided by MACOM as a service to its customers and may be used for informational purposes only. Except as provided in MACOM's Terms and Conditions of Sale for such products or in any separate agreement related to this document, MACOM assumes no liability whatsoever. MACOM assumes no responsibility for errors or omissions in these materials. MACOM may make changes to specifications and product descriptions at any time, without notice. MACOM makes no commitment to update the information and shall have no responsibility whatsoever for conflicts or incompatibilities arising from future changes to its specifications and product descriptions. No license, express or implied, by estoppels or otherwise, to any intellectual property rights is granted by this document.

THESE MATERIALS ARE PROVIDED "AS IS" WITHOUT WARRANTY OF ANY KIND, EITHER EXPRESS OR IMPLIED, RELATING TO SALE AND/OR USE OF MACOM PRODUCTS INCLUDING LIABILITY OR WARRANTIES RELATING TO FITNESS FOR A PARTICULAR PURPOSE, CONSEQUENTIAL OR INCIDENTAL DAMAGES, MERCHANTABILITY, OR INFRINGEMENT OF ANY PATENT, COPYRIGHT OR OTHER INTELLECTUAL PROPERTY RIGHT. MACOM FURTHER DOES NOT WARRANT THE ACCURACY OR COMPLETENESS OF THE INFORMATION, TEXT, GRAPHICS OR OTHER ITEMS CONTAINED WITHIN THESE MATERIALS. MACOM SHALL NOT BE LIABLE FOR ANY SPECIAL, INDIRECT, INCIDENTAL, OR CONSEQUENTIAL DAMAGES, INCLUDING WITHOUT LIMITATION, LOST REVENUES OR LOST PROFITS, WHICH MAY RESULT FROM THE USE OF THESE MATERIALS.

MACOM products are not intended for use in medical, lifesaving or life sustaining applications. MACOM customers using or selling MACOM products for use in such applications do so at their own risk and agree to fully indemnify MACOM for any damages resulting from such improper use or sale.

# **X-ON Electronics**

Largest Supplier of Electrical and Electronic Components

Click to view similar products for RF Switch ICs category:

Click to view products by MACOM manufacturer:

Other Similar products are found below:

MASW-008853-TR3000 BGS13SN8E6327XTSA1 BGSX210MA18E6327XTSA1 SKY13446-374LF SW-227-PIN CG2185X2 CG2415M6
MA4SW410 MA4SW410B-1 MASW-002102-13580G MASW-008543-001SMB MASW-008955-TR3000 TGS4307

BGS1414MN20E6327XTSA1 BGS1515MN20E6327XTSA1 BGSA11GN10E6327XTSA1 BGSX28MA18E6327XTSA1 HMC199AMS8
HMC986A SKY13374-397LF SKY13453-385LF CG2415M6-C2 HMC986A-SX SW-314-PIN UPG2162T5N-E2-A SKY13416-485LF
MASWSS0204TR-3000 MASWSS0201TR MASWSS0181TR-3000 MASW-007588-TR3000 MASW-004103-13655P MASW-00310213590G MASWSS0202TR-3000 MA4SW310B-1 MA4SW310 MA4SW110 SW-313-PIN SKY13321-360LF SKY13405-490LF BGSF
18DM20 E6327 MMS008PP3 BGS13PN10E6327XTSA1 SKY13319-374LF BGS14PN10E6327XTSA1 SKY12213-478LF SKY13404466LF MASW-011060-TR0500 SKYA21024 SKY85601-11 SKY13473-569LF