MAT10xxx Series



Attenuator DIE DC - 20 GHz

Rev. V4

Features

- Medium Power Handling 2 W CW
- · Flat Response from DC to 20 GHz
- Return Loss:
 - >18 dB DC to 12 GHz >16 dB 13 to 20 GHz
- Space Saving Footprint:

0.030" x 0.030" (0.762 x 0.762 mm)

- Very Good Stability Over Temperature (TRC <100 PPM)
- Ground Wrap to Top

(No ground bonding required)

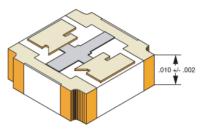
RoHS* Compliant

Description

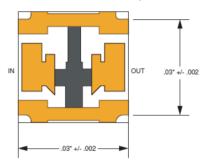
These fixed attenuator chips are fabricated using our state of the art thin film metallization and advanced photolithography technology.

All devices are available in chip form with a metalized ground connection on the back. This ground is wrapped around on the four corners of the chip so additional ground bonding ribbon is not required.

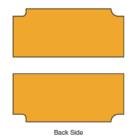
The chips may be attached using conductive epoxy or solder preform. Gold contacts on the input and output pads make assembly, using standard bonding equipment, fast and reliable. Custom values and configuration available on request.



Front to back metallization in 4 places



Bonding pad sizes and resistor outline may differ from value to value.



Electrical Specifications: $T_A = +25$ °C

Part Number	Attenuation (dB)	Insertion Loss (dB)	Return Loss (dB)
MAT10010	1	+/-0.30	>18
MAT10020	2	+/-0.30	>18
MAT10030	3	+/-0.30	>18
MAT10040	4	+/-0.30	>18
MAT10050	5	+/-0.30	>18
MAT10060	6	+/-0.35	>18
MAT10070	7	+/-0.35	>18
MAT10080	8	+/-0.35	>18

CONTINUED

MACOM Technology Solutions Inc. (MACOM) and its affiliates reserve the right to make changes to the product(s) or information contained herein without notice.

Visit www.macom.com for additional data sheets and product information.

^{*} Restrictions on Hazardous Substances, European Union Directive 2011/65/EU.

MAT10xxx Series



Attenuator DIE DC - 20 GHz

Rev. V4

Electrical Specifications: $T_A = +25$ °C

Part Number	Attenuation (dB)	Insertion Loss (dB)	Return Loss (dB)
MAT10090	9	+/-0.35	>18
MAT10100	10	+/-0.35	>18
MAT10110	11	+/-0.40	>18
MAT10120	12	+/-0.40	>18
MAT10130	13	+/-0.40	>18
MAT10140	14	+/-0.40	>18
MAT10150	15	+/-0.40	>18
MAT10160	16	+/-0.50	>18
MAT10170	17	+/-0.50	>18
MAT10180	18	+/-0.50	>18
MAT10190	19	+/-0.50	>18
MAT10200	20	+/-0.50	>18
MAT10210	21	+/-0.60	>18
MAT10220	22	+/-0.60	>18
MAT10230	23	+/-0.60	>18
MAT10240	24	+/-0.60	>18
MAT10250	25	+/-0.60	>18
MAT10260	26	+/-1.00	>18
MAT10270	27	+/-1.00	>18
MAT10280	28	+/-1.00	>18
MAT10290	29	+/-1.00	>18
MAT10300	30	+/-1.00	>18

Absolute Maximum Ratings^{1,2}

Parameter	Absolute Maximum	
RF Incident Power	33 dBm	
Operating Temperature	-55°C to +150°C	
Storage Temperature	-65°C to +150°C	
Assembly Temperature	+280°C for 10 seconds	

Exceeding any one or combination of these limits may cause permanent damage to this device.

2

MACOM does not recommend sustained operation near these survivability limits.

MAT10xxx Series



Attenuator DIE DC - 20 GHz

Rev. V4

MACOM Technology Solutions Inc. All rights reserved.

Information in this document is provided in connection with MACOM Technology Solutions Inc ("MACOM") products. These materials are provided by MACOM as a service to its customers and may be used for informational purposes only. Except as provided in MACOM's Terms and Conditions of Sale for such products or in any separate agreement related to this document, MACOM assumes no liability whatsoever. MACOM assumes no responsibility for errors or omissions in these materials. MACOM may make changes to specifications and product descriptions at any time, without notice. MACOM makes no commitment to update the information and shall have no responsibility whatsoever for conflicts or incompatibilities arising from future changes to its specifications and product descriptions. No license, express or implied, by estoppels or otherwise, to any intellectual property rights is granted by this document.

THESE MATERIALS ARE PROVIDED "AS IS" WITHOUT WARRANTY OF ANY KIND, EITHER EXPRESS OR IMPLIED, RELATING TO SALE AND/OR USE OF MACOM PRODUCTS INCLUDING LIABILITY OR WARRANTIES RELATING TO FITNESS FOR A PARTICULAR PURPOSE, CONSEQUENTIAL OR INCIDENTAL DAMAGES, MERCHANTABILITY, OR INFRINGEMENT OF ANY PATENT, COPYRIGHT OR OTHER INTELLECTUAL PROPERTY RIGHT. MACOM FURTHER DOES NOT WARRANT THE ACCURACY OR COMPLETENESS OF THE INFORMATION, TEXT, GRAPHICS OR OTHER ITEMS CONTAINED WITHIN THESE MATERIALS. MACOM SHALL NOT BE LIABLE FOR ANY SPECIAL, INDIRECT, INCIDENTAL, OR CONSEQUENTIAL DAMAGES, INCLUDING WITHOUT LIMITATION, LOST REVENUES OR LOST PROFITS, WHICH MAY RESULT FROM THE USE OF THESE MATERIALS.

MACOM products are not intended for use in medical, lifesaving or life sustaining applications. MACOM customers using or selling MACOM products for use in such applications do so at their own risk and agree to fully indemnify MACOM for any damages resulting from such improper use or sale.

X-ON Electronics

Largest Supplier of Electrical and Electronic Components

Click to view similar products for Attenuators category:

Click to view products by MACOM manufacturer:

Other Similar products are found below:

HMC305SLP4ETR MAAD-009195-000100 TGL4201-00 TGL4201-02 TGL4201-03 TGL4201-06 TGL4201-10 ATN3590-15 20-50TPC

D10AA5Z4 18AH-01 18AH-08 ATN3590-09 20-50RP PCAF-10 EXB-24AT9AR5X ATN3580-06 ATN3580-10 HMC539ALP3ETR

ATN3580-02 WA04P006XCTL SKY12408-321LF ATN3580-03 WA04P005XBTL HMC-VVD104-SX WA04P007XCTL SKY12236-11

MAATSS0018TR-3000 HMC656-SX WA04P001XBTL MAAV-007941-TR3000 WA04P004XBTL WA04P002XBTL EXB-24N182JX

EXB-24N181JX EXB-24N183JX C3A50Z4 HMC941A PAT0816-C-0DB-T5 PAT0816-C-8DB-T5 PAT1632-C-3DB-T1 PAT1632-C-6DB-T1 PAT1632-C-1DB-T1 PAT0816-C-2DB-T5 PAT0816-C-4DB-T5 DHM510-0100-006 CMD172 MAT10300

MAT10180