

XP[™] 2.7V 3F ULTRACAPACITOR CELL

BCAP0003 P270 X01 ESHSR-0003C0-002R7UC

FEATURES AND BENEFITS

- Enhanced performance under adverse environmental conditions
- Patented improvements both in structure and in sealing
- Long lifetimes with up to 500,000 duty cycles*
- Compliant with UL, RoHS and REACH requirements

TYPICAL APPLICATIONS

- Actuators
- Emergency Lighting
- Telematics
- Automotive
- · Security Equipment
- Backup System
- · Smoke Detectors
- Advanced Metering



4 years

PRODUCT SPECIFICATIONS

	\top	
	ΙП	ICAL
 . – –		. 0 / 12

Rated Voltage, V _R	2.7 VDC			
Surge Voltage ¹	2.85 VDC			
Rated Capacitance, C ³	3 F			
Min. / Max. Capacitance, Initial	2.7 F / 3.6 F			
Typical Capacitance, Initial ^{2,3}	3.04 F			
Rated (Max.) ESR _{DC} , Initial ³	$70~\text{m}\Omega$			
Typical ESR _{DC} , Initial ^{2,3}	$55~\text{m}\Omega$			
Typical ESR _{DC} , Initial, 5 sec ^{2,3}	129 mΩ			
Maximum Leakage Current⁴	5 μΑ			
Maximum Peak Current, Non-repetitive ⁵	3.3 A			

PHYSICAL

Nominal Mass 1.4 g

POWER & ENERGY

Operating Temp. Range	Standard (-40°C to 65°C) at 2.7 V	Extended (-40°C to 85°C) at 2.3 V		
Maximum Stored Energy, E _{max} ^{6,9}	3.0 mWh	2.2 mWh		
Gravimetric Specific Energy ⁶	2.1 Wh/kg	1.5 Wh/kg		
Usable Specific Power ⁶	8.9 kW/kg	6.4 kW/kg		
Impedance Match Specific Power ⁶	18.6 kW/kg	13.4 kW/kg		

SAFETY

Certifications RoHS, REACH, UL 810A

TYPICAL CHARACTERISTICS

			л	١.	/	м		
		_	ш	W		_	ч	
				·V	117		٧Т	

Typical Thermal Resistance (R _{th} , Housing) ⁸	67°C/W
Typical Thermal Capacitance (C _{th})	1.3 J/°C
Usable Continuous Current (BOL) $(\Delta T = 15 ^{\circ}\text{C})^{8,10}$	1.8 A
Usable Continuous Current (BOL) $(\Lambda T = 40 \text{ °C})^{8,10}$	2.9 A

,	
LIFE*	
Projected DC Life at Room Temperature (At rated voltage and 25°C, EOL¹0)	10 years
DC Life at High Temperature (At rated voltage and 65°C, EOL¹0)	1,500 hours
DC Life at De-rated Voltage & Higher Temperature (At 2.3V and 85°C, EOL¹º)	1,500 hours
Projected Cycle Life at Room Temperature ⁷ (Constant current charge-discharge from V _R to 1/2V _R at 25°C, EOL¹0)	500,000 cycles
Biased Humidity Life (At rated voltage, 60°C, and 90% RH)	2,000 hours
Shelf Life	4 vears

(Stored uncharged at 25°C, ≤ 50% RH)

^{*}Results may vary. Additional terms and conditions, including the limited warranty, apply at the time of purchase. See the warranty details for applicable operating and use requirements.

Datasheet: XP™ 2.7V 3F ULTRACAPACITOR CELL

1 Surge Voltage

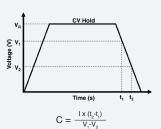
Absolute maximum voltage, non-repetitive. Duration not to exceed 1 second.

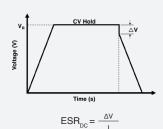
"Typical" values represent mean values of production sample.

Rated Capacitance & $\mathrm{ESR}_{\mathrm{DC}}$ (measure method) 3.

- Capacitance: Constant current charge (10 mA/F) to V_B, 5 min hold at V_B constant current discharge 10 mA/F to 0.1V.
- e.g. in case of 2.7V 3F cell, 10 * 3 = 30 mA
- \cdot ESR_{DC}: Constant current charge (10 mA/F) to V_R, 5 min hold at V_R, constant current discharge (40 * C * V_R[mA]) to 0.1 V.

e.g. in case of 2.7V 3F cell, charge with 10 * 3 = 30 mA and discharge with 40 * 3 * 2.7 = 324 mA





where C is the capacitance (F);
I is the absolute value of the discharge current (A);

V_R is the rated voltage (V);

is the measurement start voltage, 0.8xV_R (V);

V₂ is the measurement end voltage, 0.4xV_R (V); t, is the time from start of discharge to reach V, (s);

t, is the time from start of discharge to reach V, (s);

 ESR_{DC} is the DC-ESR (Ω);

 ΔV is the voltage drop during first 10ms of discharge (V)

Typical ESR_{pc}, Initial, 5 sec tested per Maxwell Application Note, "Test Procedures for Capacitance, ESR, Leakage Current and Self-Discharge Characterizations of Ultracapacitors" available at www.maxwell.com.

Maximum Leakage Current

- · Current measured after 72 hrs at rated voltage and 25°C. Initial leakage current can be higher.
- · If applicable, module leakage current is the sum of cell and balancing circuit leakage currents.

Maximum Peak Current

· Current needed to discharge cell/module from rated voltage to half-rated voltage in 1 second.

$$I = \frac{\frac{1}{2}V_{R}}{\Delta t / C + ESR_{DC}}$$

where Δt is the discharge time (sec); $\Delta t = 1$ sec in this case

• The stated maximum peak current should not be used in normal operation and is only provided as a reference value.

Energy & Power (Based on IEC 62391-2)

• Maximum Stored Energy,
$$E_{max}(Wh) = \frac{\frac{y_2CV_n^2}{3,600}}$$

• Gravimetric Specific Energy (Wh/kg) =
$$\frac{E_{max}}{mass}$$

• Usable Specific Power (W/kg) =
$$\frac{0.12V_R^2}{ESR_{DC} x mass}$$

• Impedance Match Specific Power (W/kg) =
$$\frac{0.25 V_{\rm g}^2}{\rm ESR_{\rm loc}\,x\,mass}$$

· Presented Power and Energy values are calculated based on Rated Capacitance & Rated (Max.) $\mathsf{ESR}_{\mathsf{DC}}$, Initial values.

Cycle Life Test Profile

Cycle life varies depending upon application-specific characteristics. Actual

Temperature Rise at Constant Current

where $\Delta T\!\!:$ Temperature rise over ambient (°C) I_{RMS}: Maximum continuous or RMS current (A) R_m: Thermal resistance, cell to ambient (°C/W) ESR_{pc} : Rated (Max.) $ESR_{pc}(\Omega)$

(Note: Design should consider EOL ESR_{no} for application temperature rise evaluation.)

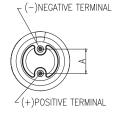
Per United Nations material classification UN3499, all Maxwell ultracapacitors have less than 10 Wh capacity to meet the requirements of Special Provisions 361. Both individual ultracapacitors and modules composed of those ultracapacitors shipped by Maxwell can be transported without being treated as dangerous goods (hazardous materials) under transportation regulations.

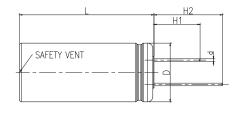
BOL: Beginning of Life, rated initial product performance EOL: End of Life criteria.

· Capacitance: 80% of min. BOL rating

ESR_{pg}: 2x max. BOL rating

BCAP0003 P270 X01





	Dimensions (mm)							
Part Description	L (±1.0)	D (+0.5)	d (±0.05)	H1 (min.)	H2 (min.)	A (±0.5)		
BCAP0003 P270 X01	19.5	8.0	0.60	15.0	19.0	3.5		

When ordering, please reference the Maxwell Model Number below.

Maxwell Part Number: Maxwell Model Number: **Alternate Model Number:** BCAP0003 P270 X01 ESHSR-0003C0-002R7UC 133513

The information in this document is correct at time of printing and is subject to change without notice. Images are not to scale. Products and related processes may be covered by one or more U.S. or international patents and pending applications. Please see www.maxwell.com/patents for more information.

Maxwell Technologies, Inc. **Global Headquarters** 3888 Calle Fortunada

San Diego, CA 92123 USA

Tel: +1 (858) 503-3300 Fax: +1 (858) 503-3301 Maxwell Technologies SA

Route de Montena 65 CH-1728 Rossens Switzerland

Tel: +41 (0)26 411 85 00 Fax: +41 (0)26 411 85 05 Maxwell Technologies, **GmbH**

Leopoldstrasse 244 80807 Munich Germany

Tel: +49 (0)89 4161403 0 Fax: +49 (0)89 4161403 99 **Maxwell Technologies** Shanghai Trading Co., Ltd.

Room 1005, 1006, and 1007 No. 1898, Gonghexin Road, Jin An District, Shanghai 2000072, P.R. China

Tel: +86 21 3852 4000 Fax: +82 21 3852 4099

Nesscap Co., Ltd. 17, Dongtangiheung-ro 681 Beon-gil, Giheung-gu, Yongin-si, Gyeonggi-do 17102 Republic of Korea Tel: +82 31 289 0721 Fax: +82 31 286 6767

MAXWELL TECHNOLOGIES, MAXWELL, MAXWELL CERTIFIED INTEGRATOR, ENABLING ENERGY'S FUTURE, DURABLUE, NESSCAP, XP, BOOSTCAP, D CELL, CONDIS and their respective designs and/or logos are either trademarks or registered trademarks of Maxwell Technologies, Inc., and/or its affiliates, and may not be copied, imitated or used, in whole or in part, without the prior written permission Maxwell Technologies, Inc. All contents copyright © 2018 Maxwell Technologies, Inc. All rights reserved. No portion of these materials may be reproduced in any form, or by any means, without prior written permission from Maxwell Technologies, Inc.



X-ON Electronics

Largest Supplier of Electrical and Electronic Components

Click to view similar products for Supercapacitors / Ultracapacitors category:

Click to view products by Maxwell manufacturer:

Other Similar products are found below:

C-TEC1225 P SCCY73B407SLBLE MAL223551014E3 MAL223551007E3 CPM3225A-2K iMOD054V062P3L-11A SCCS30B126SRB HSL0814-3R8106-R HS0814-3R8106-R DRE10/2.5 DRL106S0TI25RRDAP DRL226S0TK25RR 106DCN2R7M SCCR20B335SRB SCCS30B106SRB SCCT30B156SRB SCCU30B306MRB SCMR14C474MRBA0 SCMR14C474MSBA0 SCMR22C155MSBA0 SCMS22C255MRBA0 SCMT22C505MRBA0 SCMT32C755MRBA0 DRL475S0TG20RRDAP FCS0H224ZFTBR24 FR0H473ZF SCCV40B506MRB GW209F TV1020-3R0605-R TV1245-3R0346-R PAS0815LS2R5105 MAL222091008E3 PAS0815LN2R7205 SCCY62B307VSB SCMR18C105MSBA0 EEC-HL0E107 EEC-HL0E506 SCMR18D105MRBB0 MAL219691154E3 HVZ0E107NF-LT HVZ0E106NF MAL219691126E3 MAL219691125E3 MAL219691225E3 TV1840-3R0606-R HVZ0E275NF HVZ0E207NF-LT HVZ0E226NF HVZ0E105NF TV1245-3R0346-R