

# 2.7V 5F ULTRACAPACITOR CELL

BCAP0005 P270 S01 ESHSR-0005C0-002R7

#### **FEATURES AND BENEFITS**

- High performance product with low ESR
- Exceptional shock and vibration resistance
- Long lifetimes with up to 500,000 duty cycles\*
- Compliant with UL, RoHS and REACH requirements

#### **TYPICAL APPLICATIONS**

- Actuators
- Emergency Lighting
- Telematics
- Automotive
- Security Equipment
- · Backup System
- · Smoke Detectors
- · Advanced Metering



#### PRODUCT SPECIFICATIONS

	$\frown$ $\Box$	$^{L}$	ICA	П
	$\cup$ 1		IUA	ш

Rated Voltage, V <sub>R</sub>	2.7 VDC
Surge Voltage <sup>1</sup>	2.85 VDC
Rated Capacitance, C3	5 F
Min. / Max. Capacitance, Initial	4.5 F / 6.0 F
Typical Capacitance, Initial <sup>2,3</sup>	5.17 F
Rated (Max.) ESR <sub>DC</sub> , Initial <sup>3</sup>	45 mΩ
Typical ESR <sub>DC</sub> , Initial <sup>2,3</sup>	$36~\text{m}\Omega$
Typical ESR <sub>DC</sub> , Initial, 5 sec <sup>2,3</sup>	70 mΩ
Maximum Leakage Current <sup>4</sup>	8 μΑ
Maximum Peak Current, Non-repetitive⁵	5.5 A

#### **PHYSICAL**

Nominal Mass 2.1 g

### **POWER & ENERGY**

Operating Temp. Range	Standard (-40°C to 65°C) at 2.7 V	Extended (-40°C to 85°C) at 2.3 V		
Maximum Stored Energy, E <sub>max</sub> <sup>6,9</sup>	5.0 mWh	3.6 mWh		
Gravimetric Specific Energy <sup>6</sup>	2.4 Wh/kg	1.7 Wh/kg		
Usable Specific Power <sup>6</sup>	9.2 kW/kg	6.7 kW/kg		
Impedance Match Specific Power <sup>6</sup>	19.2 kW/kg	14.0 kW/kg		

#### SAFETY

Certifications RoHS, REACH, UL 810A

#### TYPICAL CHARACTERISTICS

## **THERMAL**

Typical Thermal Resistance (R <sub>th</sub> , Housing) <sup>8</sup>	60°C/W
Typical Thermal Capacitance (C <sub>th</sub> )	2.0 J/°C
Usable Continuous Current (BOL) $(\Delta T = 15 \text{ °C})^{8,10}$	2.3 A
Usable Continuous Current (BOL) (ΔT = 40 °C) <sup>8,10</sup>	3.8 A

$(\Delta T = 40  {}^{\circ}C)^{8,10}$	3.0 A
LIFE*	
Projected DC Life at Room Temperature (At rated voltage and 25°C, EOL¹º)	10 years
DC Life at High Temperature (At rated voltage and 65°C, EOL¹0)	1,500 hours
DC Life at De-rated Voltage & Higher Temperature (At 2.3V and 85°C, EOL¹º)	1,500 hours
Projected Cycle Life at Room Temperature <sup>7</sup> (Constant current charge-discharge from V <sub>R</sub> to 1/2V <sub>R</sub> at 25°C, EOL¹0)	500,000 cycles
Shelf Life (Stored uncharged at 25°C, ≤ 50% RH)	4 years

<sup>\*</sup>Results may vary. Additional terms and conditions, including the limited warranty, apply at the time of purchase. See the warranty details for applicable operating and use requirements.

#### **Datasheet: 2.7V 5F ULTRACAPACITOR CELL**

Surge Voltage 1.

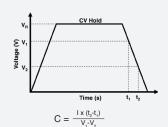
Absolute maximum voltage, non-repetitive. Duration not to exceed 1 second.

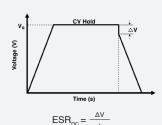
- "Typical" values represent mean values of production sample 2.
- Rated Capacitance & ESR<sub>DC</sub> (measure method)
  - Capacitance: Constant current charge (10 mA/F) to V<sub>p</sub>, 5 min hold at V<sub>p</sub> constant current discharge 10 mA/F to 0.1V.

e.g. in case of 2.7V 5F cell, 10 \* 5 = 50 mA

• ESR<sub>DC</sub>: Constant current charge (10 mA/F) to V<sub>R</sub>, 5 min hold at V<sub>R</sub>, constant current discharge (40 \* C \* V [mA]) to 0.1 V.

e.g. in case of 2.7V 5F cell, charge with 10 \* 5 = 50 mA and discharge with 40 \* 5 \* 2.7 = 540 mA





where C is the capacitance (F);
I is the absolute value of the discharge current (A);

V<sub>R</sub> is the rated voltage (V);

 $V_1$  is the measurement start voltage, 0.8xV<sub>R</sub> (V);

 $V_2$  is the measurement end voltage,  $0.4xV_R$  (V); t, is the time from start of discharge to reach V, (s);

is the time from start of discharge to reach  $V_2$  (s);  $\dot{E}SR_{DC}$  is the DC-ESR ( $\Omega$ );

 $\Delta V$  is the voltage drop during first 10ms of discharge (V).

Typical ESR<sub>pc</sub>, Initial, 5 sec tested per Maxwell Application Note, "Test Procedures for Capacitance, ESR, Leakage Current and Self-Discharge Characterizations of Ultracapacitors" available at www.maxwell.com.

- Maximum Leakage Current
  - · Current measured after 72 hrs at rated voltage and 25°C. Initial leakage current can be higher.
  - · If applicable, module leakage current is the sum of cell and balancing circuit leakage currents.
- Maximum Peak Current
  - Current needed to discharge cell/module from rated voltage to half-rated voltage in 1 second.

$$I = \frac{\frac{1/2}{V_R}}{\Delta t / C + ESR_{DC}}$$

where  $\Delta t$  is the discharge time (sec);  $\Delta t = 1$  sec in this case

- The stated maximum peak current should not be used in normal operation and is only provided as a reference value.
- Energy & Power (Based on IEC 62391-2)
  - Maximum Stored Energy,  $E_{max}(Wh) = \frac{72 C V_R}{3.600}$
  - Gravimetric Specific Energy (Wh/kg) = -
  - Usable Specific Power (W/kg) = ESR<sub>DC</sub> x mass
  - Impedance Match Specific Power (W/kg) =  $\frac{SLEC \cdot R}{ESR_{DC} \times mass}$
  - · Presented Power and Energy values are calculated based on Rated Capacitance & Rated (Max.)  $\mathrm{ESR}_{\mathrm{DC}}$ , Initial values.
- Cycle Life Test Profile

Cycle life varies depending upon application-specific characteristics. Actual results will vary.

- 8. Temperature Rise at Constant Current
  - ΔT=I<sub>RMS</sub><sup>2</sup> x ESR<sub>DC</sub> x R<sub>th</sub>

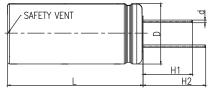
where  $\Delta T$ : Temperature rise over ambient (°C)  $I_{\text{RMS}}$ : Maximum continuous or RMS current (A)  $R_{\text{th}}$ : Thermal resistance, cell to ambient (°C/W)  $ESR_{DC}$ : Rated (Max.)  $ESR_{DC}(\Omega)$ . (Note: Design should consider EOL ESR<sub>DC</sub> for application temperature rise

evaluation.)

- Per United Nations material classification UN3499, all Maxwell ultracapacitors have less than 10 Wh capacity to meet the requirements of Special Provisions 361. Both individual ultracapacitors and modules composed of those ultracapacitors shipped by Maxwell can be transported without being treated as dangerous goods (hazardous materials) under transportation regulations.
- BOL: Beginning of Life, rated initial product performance EOL: End of Life criteria.
  - · Capacitance: 80% of min. BOL rating
  - ESR<sub>nc</sub>: 2x max. BOL rating

#### BCAP0005 P270 S01





	Dimensions (mm)					
Part Description	L (±1.0)	D (+0.5)	d (±0.05)	H1 (min.)	H2 (min.)	A (±0.5)
BCAP0005 P270 S01	20.5	10.0	0.60	15.0	19.0	5.0

When ordering, please reference the Maxwell Model Number below.

**Maxwell Model Number:** Maxwell Part Number: **Alternate Model Number:** BCAP0005 P270 S01 133514 ESHSR-0005C0-002R7

The information in this document is correct at time of printing and is subject to change without notice. Images are not to scale. Products and related processes may be covered by one or more U.S. or international patents and pending applications. Please see www.maxwell.com/patents for more information.

Maxwell Technologies, Inc. **Global Headquarters** 3888 Calle Fortunada

San Diego, CA 92123 USA

Tel: +1 (858) 503-3300 Fax: +1 (858) 503-3301 Maxwell Technologies SA

Route de Montena 65 CH-1728 Rossens Switzerland

Tel: +41 (0)26 411 85 00 Fax: +41 (0)26 411 85 05 Maxwell Technologies, **GmbH** 

Leopoldstrasse 244 80807 Munich Germany

Tel: +49 (0)89 4161403 0 Fax: +49 (0)89 4161403 99 **Maxwell Technologies** Shanghai Trading Co., Ltd. Room 1005, 1006, and 1007

No. 1898, Gonghexin Road, Jin An District, Shanghai 2000072, P.R. China

Tel: +86 21 3852 4000 Fax: +82 21 3852 4099 Nesscap Co., Ltd. 17, Dongtangiheung-ro 681 Beon-gil, Giheung-gu, Yongin-si, Gyeonggi-do 17102 Republic of Korea

Tel: +82 31 289 0721 Fax: +82 31 286 6767

MAXWELL TECHNOLOGIES, MAXWELL, MAXWELL CERTIFIED INTEGRATOR, ENABLING ENERGY'S FUTURE, DURABLUE, NESSCAP, XP, BOOSTCAP, D CELL, CONDIS and their respective designs and/or logos are either trademarks or registered trademarks of Maxwell Technologies, Inc., and/or its affiliates, and may not be copied imitated or used, in whole or in part, without the prior written permission Maxwell Technologies, Inc. All contents copyright © 2018 Maxwell Technologies, Inc. All rights reserved. No portion of these materials may be reproduced in any form, or by any means, without prior written permission from Maxwell Technologies, Inc.



# **X-ON Electronics**

Largest Supplier of Electrical and Electronic Components

Click to view similar products for Supercapacitors / Ultracapacitors category:

Click to view products by Maxwell manufacturer:

Other Similar products are found below:

C-TEC1225 P LX055105A SCCY73B407SLBLE CDCL3000C0-002R85STB MDCM0058C0-0016R0TBZ FE0H473ZF MAL223551012E3

MAL223551014E3 MAL223551015E3 MAL223551016E3 MAL223551006E3 MAL223551007E3 MAL223551001E3 MAL223551008E3

MAL219612474E3 MAL219632473E3 DRE10/2.5 DRL106S0TI25RRDAP DRL226S0TK25RR 106DCN2R7M SCCT30B156SRB

SCMR14C474MSBA0 SCMR22C155MSBA0 FT0H225ZF GW209F TV1020-3R0605-R SCCX50B207VSB PAS0815LS2R5105

HVZ0E475NF SCMR18F105PSBA0 FT0H565ZF FE0H224ZF SCCT30E156SRB MAL222090006E3 SCCY68B407SSBLE CPH3225A-2K

SCMT22C505PRBA0 207DCN2R7M DB5U307W35050HA DB5U407W35060HA DGH505Q5R5 DGH505Q2R7 DGH705Q2R7

DGH506Q2R7 DGH357Q2R7 DGH335Q2R7 DGH256Q2R7 DGH255Q5R5 DGH207Q2R7 DGH155Q5R5