*Results may vary. Additional terms and conditions, including the limited warranty, apply at the time of purchase. See the warranty details for applicable operating and use requirements.

Standard (-40°C

to 65°C) at 2.7 V

5.0 mWh

2.4 Wh/kg

9.2 kW/kg

19.2 kW/kg

Page 1 > Document number: 3001975-EN.3 > maxwell.com

FEATURES AND BENEFITS

- · Enhanced performance under adverse environmental conditions
- · Patented improvements both in structure and in sealing
- Long lifetimes with up to 500,000 duty cycles*

PRODUCT SPECIFICATIONS

· Compliant with UL, RoHS and **REACH** requirements

ELECTRICAL Rated Voltage, V_R

Rated Capacitance, C³

Min. / Max. Capacitance,

Typical Capacitance, Initial^{2,3}

Rated (Max.) ESR_{DC}, Initial³

Typical ESR_{DC}, Initial, 5 sec^{2,3}

Maximum Leakage Current⁴

POWER & ENERGY

Maximum Peak Current,

Non-repetitive⁵ PHYSICAL Nominal Mass

Operating Temp.

Maximum Stored

Specific Energy⁶ **Usable Specific**

Impedance Match

Specific Power⁶

Energy, E_{max}^{6,9} Gravimetric

Range

Power⁶

SAFETY

Certifications

Typical ESR_{DC}, Initial^{2,3}

Surge Voltage¹

Initial

TYPICAL APPLICATIONS Backup System

Actuators

XP[™] 2.7V 5F ULTRACAPACITOR CELL

- Emergency Lighting
- Telematics
- · Automotive

2.7 VDC

2.85 VDC

5 F

4.5 F / 6.0 F

5.17 F

45 mΩ

36 mΩ

70 mΩ

8 μΑ

5.5 A

2.1 g

Extended (-40°C to

85°C) at 2.3 V

3.6 mWh

1.7 Wh/kg

6.7 kW/kg

14.0 kW/kg

RoHS, REACH,

UL 810A

Security Equipment

TYPICAL CHARACTERISTICS

THERMAL			
Typical Thermal Resis (R _{th} , Housing) ⁸	tance	60°C/W	
Typical Thermal Capa	citance (C _{th})	2.0 J/°C	
Usable Continuous Current (BOL) (ΔT = 15 °C) ^{8,10}		2.3 A	
Usable Continuous Current (BOL) (ΔT = 40 °C) ^{8,10}		3.8 A	
LIFE*			
Projected DC Life at Room Temperature (At rated voltage and 25°C, EOL ¹⁰)		10 years	
DC Life at High Tempe (At rated voltage and 65°C,		1,500 hours	
DC Life at De-rated Voltage & Higher Temperature (At 2.3V and 85°C, EOL ¹⁰)		1,500 hours	
Projected Cycle Life at Temperature ⁷ (Constant current charge-dis 1/2V _R at 25°C, EOL ¹⁰)		500,000 cycles	
Biased Humidity Life (At rated voltage, 60°C, and	90% RH)	2,500 hours	
Shelf Life (Stored uncharged at 25°C, ≤ 50% RH)		4 years	

BCAP0005 P270 X01 ESHSR-0005C0-002R7UC

DATASHEET

Smoke Detectors

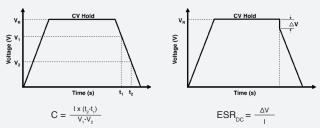
Advanced Metering



Datasheet: XP[™] 2.7V 5F ULTRACAPACITOR CELL

1 Surge Voltage

- Absolute maximum voltage, non-repetitive. Duration not to exceed 1 second.
- "Typical" values represent mean values of production sample. 2.
- Rated Capacitance & ESR_{DC} (measure method) 3.
- Capacitance: Constant current charge (10 mA/F) to V_B, 5 min hold at V_B, constant current discharge 10 mA/F to 0.1V. e.g. in case of 2.7V 5F cell, 10 * 5 = 50 mA
 - ESR_{pc}: Constant current charge (10 mA/F) to $V_{\rm R}$, 5 min hold at $V_{\rm R}$, constant current discharge (40 * C * V_{p} [mA]) to 0.1 V.
 - e.g. in case of 2.7V 5F cell, charge with 10 * 5 = 50 mA and discharge with 40 * 5 * 2.7 = 540 mA



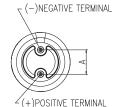
where C is the capacitance (F); I is the absolute value of the discharge current (A); V_B is the rated voltage (V);

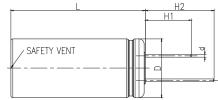
- is the measurement start voltage, 0.8xV_B (V);
- $V_2^{'}$ is the measurement end voltage, $0.4xV_{R}^{'}(V)$; t, is the time from start of discharge to reach V, (s);
- t, is the time from start of discharge to reach V, (s);
- ESR_{DC} is the DC-ESR (Ω);
- ΔV is the voltage drop during first 10ms of discharge (V)

Typical ESR_{pc}, Initial, 5 sec tested per Maxwell Application Note, "Test Procedures for Capacitance, ESR, Leakage Current and Self-Discharge Characterizations of Ultracapacitors" available at www.maxwell.com.

- Maximum Leakage Current 4
 - · Current measured after 72 hrs at rated voltage and 25°C. Initial leakage current can be higher.
 - · If applicable, module leakage current is the sum of cell and balancing circuit leakage currents.
- 5 Maximum Peak Current
 - · Current needed to discharge cell/module from rated voltage to half-rated voltage in 1 second.

BCAP0005 P270 X01





When ordering, please reference the Maxwell Model Number below.

Maxwell Model Number:

BCAP0005 P270 X01

133515

Alternate Model Number: ESHSR-0005C0-002R7UC

The information in this document is correct at time of printing and is subject to change without notice. Images are not to scale. Products and related processes may be covered by one or more U.S. or international patents and pending applications. Please see www.maxwell.com/patents for more information.

Maxwell Technologies, Inc. **Global Headquarters** 3888 Calle Fortunada San Diego, CA 92123 USA Tel: +1 (858) 503-3300 Fax: +1 (858) 503-3301

Maxwell Technologies SA Route de Montena 65 CH-1728 Bossens Switzerland Tel: +41 (0)26 411 85 00 Fax: +41 (0)26 411 85 05

Maxwell Part Number:

Maxwell Technologies, GmbH Leopoldstrasse 244 80807 Munich Germany Tel: +49 (0)89 4161403 0 Fax: +49 (0)89 4161403 99

Maxwell Technologies Shanghai Trading Co., Ltd. Room 1005, 1006, and 1007 No. 1898, Gonghexin Road, Jin An District, Shanghai 2000072, P.R. China Tel: +86 21 3852 4000 Fax: +82 21 3852 4099

Nesscap Co., Ltd. 17, Dongtangiheung-ro 681 Beon-gil, Giheung-gu, Yongin-si, Gyeonggi-do 17102 Republic of Korea Tel: +82 31 289 0721 Fax: +82 31 286 6767

MAXWELL TECHNOLOGIES, MAXWELL, MAXWELL CERTIFIED INTEGRATOR, ENABLING ENERGY'S FUTURE, DURABLUE, NESSCAP, XP, BOOSTCAP, D CELL, CONDIS and their respective designs and/or logos are either trademarks or registered trademarks of Maxwell Technologies, Inc., and/or its affiliates, and may not be copied, imitated or used, in whole or in part, without the prior written permission Maxwell Technologies, Inc. All contents copyright © 2018 Maxwell Technologies, Inc. All rights reserved. No portion of these materials may be reproduced in any form, or by any means, without prior written permission from Maxwell Technologies, Inc.



1/2V_R $I = \frac{1}{\Delta t / C + ESR_{DC}}$

where Δt is the discharge time (sec); $\Delta t = 1$ sec in this case

- · The stated maximum peak current should not be used in normal operation and is only provided as a reference value.
- Energy & Power (Based on IEC 62391-2) 6
 - Maximum Stored Energy, $E_{max}(Wh) = \frac{720 V_{R}}{3.600}$
 - Gravimetric Specific Energy (Wh/kg) = mass
 - Usable Specific Power (W/kg) = $\frac{0.12v_{R}^{*}}{ESR_{DC} x mass}$
 - 0.25V 2 Impedance Match Specific Power (W/kg) = ESR_{bc} x mass
 - · Presented Power and Energy values are calculated based on Rated Capacitance & Rated (Max.) ESR_{DC}, Initial values.
- 7. Cycle Life Test Profile Cycle life varies depending upon application-specific characteristics. Actual results will vary.
- Temperature Rise at Constant Current 8. ΔT=I_{BMS}² x ESR_{DC} x R_{th}

where ΔT : Temperature rise over ambient (°C) I_{RMS}: Maximum continuous or RMS current (A) R_m: Thermal resistance, cell to ambient (°C/W) ESR_{pc}: Rated (Max.) ESR_{pc}(Ω) (Note: Design should consider EOL ESR_{nc} for application temperature rise evaluation.)

- 9 Per United Nations material classification UN3499, all Maxwell ultracapacitors have less than 10 Wh capacity to meet the requirements of Special Provisions 361. Both individual ultracapacitors and modules composed of those ultracapacitors shipped by Maxwell can be transported without being treated as dangerous goods (hazardous materials) under transportation regulations.
- 10. BOL: Beginning of Life, rated initial product performance EOL: End of Life criteria.
 - · Capacitance: 80% of min. BOL rating
 - ESR_{DC}: 2x max. BOL rating

	Dimensions (mm)						
Part Description	L (±1.0)	D (+0.5)	d (±0.05)	H1 (min.)	H2 (min.)	A (±0.5)	
BCAP0005 P270 X01	20.5	10.0	0.60	15.0	19.0	5.0	

X-ON Electronics

Largest Supplier of Electrical and Electronic Components

Click to view similar products for Supercapacitors / Ultracapacitors category:

Click to view products by Maxwell manufacturer:

Other Similar products are found below :

C-TEC1225 P LX055105A SCCY73B407SLBLE CDCL3000C0-002R85STB MDCM0058C0-0016R0TBZ FE0H473ZF MAL223551012E3 MAL223551014E3 MAL223551015E3 MAL223551016E3 MAL223551006E3 MAL223551007E3 MAL223551001E3 MAL223551008E3 MAL219612474E3 MAL219632473E3 DRE10/2.5 DRL106S0TI25RRDAP DRL226S0TK25RR 106DCN2R7M SCCT30B156SRB SCMR14C474MSBA0 SCMR22C155MSBA0 FT0H225ZF GW209F TV1020-3R0605-R SCCX50B207VSB PAS0815LS2R5105 HVZ0E475NF SCMR18F105PSBA0 FT0H565ZF FE0H224ZF FCS0H473ZFTBR24 SCCT30E156SRB MAL222090006E3 SCCY68B407SSBLE CPH3225A-2K SCMT22C505PRBA0 207DCN2R7M DB5U307W35050HA DB5U407W35060HA DGH505Q5R5 DGH505Q2R7 DGH705Q2R7 DGH506Q2R7 DGH357Q2R7 DGH335Q2R7 DGH256Q2R7 DGH255Q5R5 DGH207Q2R7