

5.0V 1.5F ULTRACAPACITOR MODULE

BMOD0001 P005 B02 EMHSR-0001C5-005R0

FEATURES AND BENEFITS

- High performance product with low ESR
- Exceptional shock and vibration resistance
- Long lifetimes with up to 500,000 duty cycles*
- Compliant with RoHS, and REACH requirements

TYPICAL APPLICATIONS

- Automotive
- UPS System
- Actuators
- · Emergency Lighting
- · Telematics
- · Security Equipment
- · Backup System



PRODUCT SPECIFICATIONS

ELECTRICAL	
Rated Voltage, V _R	5.0 VDC
Surge Voltage ¹	5.4 VDC
Rated Capacitance, C3	1.5 F
Min. / Max. Capacitance, Initial	1.35 F / 1.8 F
Typical Capacitance, Initial ^{2,3}	1.55 F
Rated (Max.) ESR _{DC} , Initial ³	130 mΩ
Typical ESR _{DC} , Initial ^{2,3}	109 mΩ
Maximum Leakage Current ⁴	5 μΑ
Maximum Peak Current, Non- repetitive ⁵	3.1 A
DLIVCICAL	

TITIOIOAL	
Nominal Mass	3.4 g
DOLLIED & ELIED OLL	

POWER & ENERGY Operating Temp. Standard (-40°C Extended (-40°C Range to 65°C) at 5.0V to 85°C) at 4.6V

Maximum Stored Energy, E _{max} ^{6,9}	5.2 mWh	4.4 mWh
Gravimetric Specific Energy ⁶	1.5 Wh/kg	1.3 Wh/kg
Usable Specific Power ⁶	6.7 kW/kg	5.7 kW/kg
Impedance Match Specific Power ⁶	14.1 kW/kg	11.9 kW/kg

SAFETY

Certifications RoHS, REACH, UL 810A (Cell Level)

TYPICAL CHARACTERISTICS

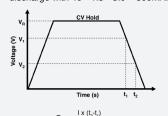
THERMAL	
Typical Thermal Resistance (R _{th} , Housing) ⁸	77°C/W
Typical Thermal Capacitance (C_{th})	2.8 J/°C
Usable Continuous Current (BOL) $(\Delta T = 15 ^{\circ}C)^{8,10}$	1.2 A
Usable Continuous Current (BOL) (ΔT = 40 °C) ^{8,10}	2.0 A

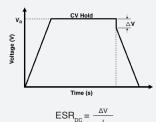
Usable Continuous Current (BOL) $(\Delta T = 40 \text{ °C})^{8,10}$	2.0 A		
LIFE*			
Projected DC Life at Room Temperature (At rated voltage and 25°C, EOL¹0)	10 years		
DC Life at High Temperature (At rated voltage and 65°C, EOL¹º)	1,500 hours		
DC Life at De-rated Voltage & Higher Temperature (At 4.6V and 85°C, EOL¹0)	1,500 hours		
Projected Cycle Life at Room Temperature ⁷ (Constant current charge-discharge from V _R to 1/2V _R at 25°C, EOL ¹⁰)	500,000 cycles		
Shelf Life (Stored uncharged at 25°C, ≤ 50% RH)	4 years		

^{*}Results may vary. Additional terms and conditions, including the limited warranty, apply at the time of purchase. See the warranty details for applicable operating and use requirements.

Datasheet: 5.0V 1.5F ULTRACAPACITOR MODULE

- Surge Voltage 1.
 - Absolute maximum voltage, non-repetitive. Duration not to exceed 1 second.
- 2 "Typical" values represent mean values of production sample.
- Rated Capacitance & ESR_{pc} (measure method)
 - Capacitance: Constant current charge (4 * C * $V_R[mA]$) to V_R , 5 min hold at V_R , constant current discharge (4 * C * $V_R[mA]$) to 0.1 V. e.g. in case of 5.0V 1.5F module, 4 * 1.5 * 5.0 = 30 mA.
 - ESR $_{\rm DC}$: Constant current charge (4 * C * $\rm V_R[mA]$) to $\rm V_R$, 5 min hold at $\rm V_{R'}$ constant current discharge (40 * C * $\rm V_R[mA]$) to 0.1 V. e.g. in case of 5.0V 1.5F module, charge with 4 * 1.5 * 5.0 = 30 mA and discharge with 40 * 1.5 * 5.0 = 300mA.





- where C is the capacitance (F);
 I is the absolute value of the discharge current (A);

 - V_R is the rated voltage (V); V₁ is the measurement start voltage, 0.8xV_R (V);

 - V_2^1 is the measurement end voltage, 0.4x V_R^1 (V); t_1^1 is the time from start of discharge to reach V_1^1 (s);
 - is the time from start of discharge to reach V2 (s);

 - $\dot{E}SR_{DC}$ is the DC-ESR (Ω); ΔV is the voltage drop during first 10ms of discharge (V)
- Maximum Leakage Current
 - · Current measured after 72 hrs at rated voltage and 25°C. Initial leakage current
 - If applicable, module leakage current is the sum of cell and balancing circuit leakage currents.
- Maximum Peak Current
 - · Current needed to discharge cell/module from rated voltage to half-rated voltage in 1 second.

Δt / C + ESR_{pc}

where Δt is the discharge time (sec): $\Delta t = 1$ sec in this case

- The stated maximum peak current should not be used in normal operation and is only provided as a reference value.
- Energy & Power (Based on IEC 62391-2)
 - Maximum Stored Energy, $E_{max}(Wh) = \frac{\frac{1}{2}CV_{R}^{2}}{3.600}$
 - Gravimetric Specific Energy (Wh/kg) = $\frac{E_{max}}{mass}$
 - Usable Specific Power (W/kg) = $\frac{0.12 v_R^{-1}}{ESR_{DC} x mass}$
 - 0.25V₂² • Impedance Match Specific Power (W/kg) = $\frac{SLEO_R}{ESR_{DC} \times mass}$
 - · Presented Power and Energy values are calculated based on Rated Capacitance & Rated (Max.) ESR_{pc}, Initial values.
- Cycle Life Test Profile

Cycle life varies depending upon application-specific characteristics. Actual results will vary.

- Temperature Rise at Constant Current
 - $\Delta T = I_{RMS}^2 x ESR_{DC} x R_{th}$

I_{RMS}: Maximum continuous or RMS current (A) R_m: Thermal resistance, modular where ΔT: Temperature rise over ambient (°C)

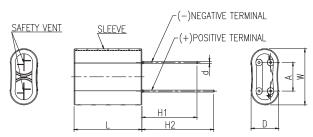
Thermal resistance, module to ambient (°C/W)

 ${\sf ESR}_{\sf DC}$: Rated (Max.) ${\sf ESR}_{\sf DC}(\Omega)$. (Note: Design should consider EOL ${\sf ESR}_{\sf DC}$ for application temperature rise evaluation.)

- Per United Nations material classification UN3499, all Maxwell ultracapacitors have less than 10 Wh capacity to meet the requirements of Special Provisions 361. Both individual ultracapacitors and modules composed of those ultracapacitors shipped by Maxwell can be transported without being treated as dangerous goods (hazardous materials) under transportation regulations.
- BOL: Beginning of Life, rated initial product performance EOL: End of Life criteria.
 - · Capacitance: 80% of min. BOL rating
 - ESR_{pc}: 2x max. BOL rating

	Dimensions (mm)						
Part Description	W (max.)	L (max.)	D (max.)	d (±0.05)	H1 (min.)	H2 (min.)	A (±0.1)
BMOD0001 P005 B02	17.5	23.0	9.5	0.60	15.0	19.0	8.6

BMOD0001 P005 B02



When ordering, please reference the Maxwell Model Number below.

Maxwell Model Number: Maxwell Part Number: **Alternate Model Number:** BMOD0001 P005 B02 133730 EMHSR-0001C5-005R0

The information in this document is correct at time of printing and is subject to change without notice. Images are not to scale. Products and related processes may be covered by one or more U.S. or international patents and pending applications. Please see www.maxwell.com/patents for more information.

Maxwell Technologies, Inc. **Global Headquarters**

3888 Calle Fortunada San Diego, CA 92123 USA

Tel: +1 (858) 503-3300 Fax: +1 (858) 503-3301 Maxwell Technologies SA

Route de Montena 65 CH-1728 Rossens Switzerland

Tel: +41 (0)26 411 85 00 Fax: +41 (0)26 411 85 05 Maxwell Technologies, **GmbH**

Leopoldstrasse 244 80807 Munich Germany

Tel: +49 (0)89 4161403 0 Fax: +49 (0)89 4161403 99 **Maxwell Technologies** Shanghai Trading Co., Ltd. Room 1005, 1006, and 1007

No. 1898, Gonghexin Road, Jin An District, Shanghai 2000072, P.R. China

Tel: +86 21 3852 4000 Fax: +82 21 3852 4099

Nesscap Co., Ltd. 17, Dongtangiheung-ro 681 Beon-gil, Giheung-gu, Yongin-si, Gyeonggi-do 17102 Republic of Korea

Tel: +82 31 289 0721 Fax: +82 31 286 6767

MAXWELL TECHNOLOGIES, MAXWELL, MAXWELL CERTIFIED INTEGRATOR, ENABLING ENERGY'S FUTURE, DURABLUE, NESSCAP, XP, BOOSTCAP, D CELL, CONDIS and their respective designs and/or logos are either trademarks or registered trademarks of Maxwell Technologies, Inc., and/or its affiliates, and may not be copied imitated or used, in whole or in part, without the prior written permission Maxwell Technologies, Inc. All contents copyright © 2018 Maxwell Technologies, Inc. All rights reserved. No portion of these materials may be reproduced in any form, or by any means, without prior written permission from Maxwell Technologies, Inc.



X-ON Electronics

Largest Supplier of Electrical and Electronic Components

Click to view similar products for Supercapacitors / Ultracapacitors category:

Click to view products by Maxwell manufacturer:

Other Similar products are found below:

C-TEC1225 P LX055105A SCCY73B407SLBLE CDCL3000C0-002R85STB MDCM0058C0-0016R0TBZ FE0H473ZF MAL223551012E3

MAL223551014E3 MAL223551015E3 MAL223551016E3 MAL223551006E3 MAL223551007E3 MAL223551001E3 MAL223551008E3

MAL219612474E3 MAL219632473E3 DRE10/2.5 DRL106S0TI25RRDAP DRL226S0TK25RR 106DCN2R7M SCCT30B156SRB

SCMR14C474MSBA0 SCMR22C155MSBA0 FT0H225ZF GW209F TV1020-3R0605-R SCCX50B207VSB PAS0815LS2R5105

HVZ0E475NF SCMR18F105PSBA0 FT0H565ZF FE0H224ZF FCS0H473ZFTBR24 SCCT30E156SRB MAL222090006E3

SCCY68B407SSBLE CPH3225A-2K SCMT22C505PRBA0 207DCN2R7M DB5U307W35050HA DB5U407W35060HA DGH505Q5R5

DGH505Q2R7 DGH705Q2R7 DGH506Q2R7 DGH357Q2R7 DGH335Q2R7 DGH256Q2R7 DGH255Q5R5 DGH207Q2R7