DATASHEET

125V HEAVY TRANSPORTATION MODULE

FEATURES AND BENEFITS*

- Up to 1,000,000 duty cycles or 10 year DC life
- > 125V DC working voltage
- > Active cell balancing
- Temperature and voltage monitoring
- CAN bus digital monitoring and communications
- High power density

FI FCTRICAL

TYPICAL APPLICATIONS

- Buses
- > Electric trains and trolleys
- > Heavy duty transportation
- Cranes, RTGS
- Utility vehicles
- > Mining equipment



BMOD0063 P125 B08

PRODUCT SPECIFICATIONS

ELECTRICAL	BMOD0063 P125 B08
Rated Capacitance ¹	63 F
Minimum Capacitance, initial ¹	63 F
Maximum Capacitance, initial ¹	76 F
Maximum ESR _{DC,} initial ¹	$18\ m\Omega$
Test Current for Capacitance and ESR _{DC} ¹	100 A
Rated Voltage	125 V
Absolute Maximum Voltage ²	136 V
Absolute Maximum Current	1900 A
Leakage Current at 25°C, maximum ³	10 mA
Maximum Series Voltage	1500 V
Capacitance of Individual Cells ¹¹	3000 F
Maximum Stored Energy, Individual Cell ¹¹	3.0 Wh
Number of Cells	48
TEMPERATURE	
Operating temperature range (Cell case temperature)	
Minimum	-40°C
Maximum	65°C
Storage temperature range (Stored uncharged)	
Minimum	-40°C
Maximum	70°C
	Rated Capacitance¹ Minimum Capacitance, initial¹ Maximum Capacitance, initial¹ Maximum ESR DC, initial¹ Test Current for Capacitance and ESRDC¹ Rated Voltage Absolute Maximum Voltage² Absolute Maximum Current Leakage Current at 25°C, maximum ³ Maximum Series Voltage Capacitance of Individual Cells¹¹ Maximum Stored Energy, Individual Cell¹¹ Number of Cells TEMPERATURE Operating temperature range (Cell case temperature) Minimum Maximum Storage temperature range (Storage temperature range) (Storage temperature range) (Storage temperature range) Minimum



^{*}Results may vary. Additional terms and conditions, including the limited warranty, apply at the time of purchase. See the warranty details and enclosed information for applicable operating and use requirements.

High-Pot Capability¹²

PRODUCT SPECIFICATIONS (Cont'd)

PHYSICAL	BMOD0063 P125 B08		
Mass, typical ¹³	61 kg		
Power Terminals	Radsok®		
Recommended Torque - Terminal	N/A		
Vibration Specification	ISO16750-3 Table 14		
Shock Specification	SAE J2464		
Environmental Protection	IP65		
Cooling	Forced Air		
MONITORING / CELL VOLTAGE MANAGEMENT			
Temperature Interface	Serial Data (CAN)		
Cell Voltage Monitoring	Group Voltage (CAN)		
Connector	Deutsch DTM		
Cell Voltage Management	VMS 2.0		
POWER & ENERGY			
Usable Specific Power, P _d ⁴	1,700 W/kg		
pedance Match Specific Power, P _{max} ⁵ 3,600 W/kg			
Specific Energy, E _{max} ⁶	2.3 Wh/kg		
Stored Energy, E _{stored} ⁷	140 Wh		
SAFETY			
Short Circuit Current, typical (Current possible with short circuit from rated voltage. Do not use as an operating current.)	6,900 A		
Certifications	RoHS, eMark		



4,000 VAC

DATASHEET 125V HEAVY TRANSPORTATION MODULE

TYPICAL CHARACTERISTICS

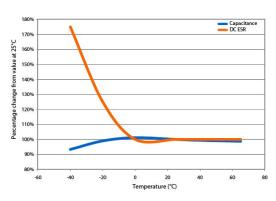
THERMAL CHARACTERISTICS	BMOD0063 P125 B08
Thermal Resistance (R _{ca,} Case to Ambient), typical ⁸	0.04°C/W
Thermal Capacitance (C_{th}), typical	33,000 J/°C
Maximum Continuous Current ($\Delta T = 15^{\circ}C$) ⁸	140 A _{RMS}
Maximum Continuous Current ($\Delta T = 40^{\circ}C$) ⁸	240 A _{RMS}
LIFE	
DC Life at High Temperature ¹	1,500 hours
(at Rated Voltage & Maximum Operating Temperature)	7,200 110 110
Capacitance Change (% decrease from minimum initial value)	20%
ESR Change (% increase from maximum initial value)	100%
Projected DC Life at 25°C ¹ (held continuously at Rated Voltage)	10 years
Capacitance Change (% decrease from minimum initial value)	20%
ESR Change (% increase from maximum initial value)	100%
Projected Cycle Life at 25°C 1,9,10	1,000,000 cycles
Capacitance Change (% decrease from minimum initial value)	20%
ESR Change (% increase from maximum initial value)	100%
Test Current	100 A
Shelf Life (Stored uncharged at 25°C)	4 years



DATASHEET

125V HEAVY TRANSPORTATION MODULE

ESR AND CAPACITANCE VS TEMPERATURE



NOTES

- 1. Capacitance and ${\rm ESR_{DC}}$ measured at 25°C using specified test current per waveform below.
- 2. Absolute maximum voltage, non-repeated. Not to exceed 1 second.
- 3. After 72 hours at rated voltage. Initial leakage current can be higher.

4. Per IEC 62391-2,
$$P_d = \frac{0.12V^2}{ESR_{DC} x mass}$$

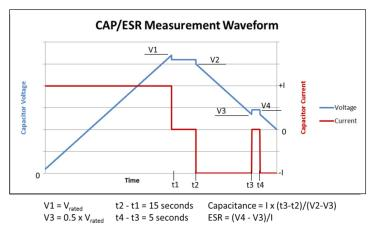
5.
$$P_{\text{max}} = \frac{V^2}{4 \times ESR_{DC} \times mass}$$

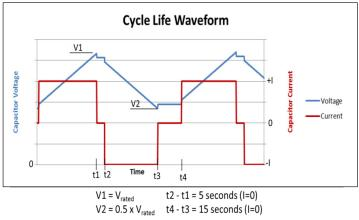
6.
$$E_{\text{max}} = \frac{\frac{1}{2} \text{ CV}^2}{3,600 \text{ x mass}}$$

7.
$$E_{\text{stored}} = \frac{1/2 \text{ CV}^2}{3,600}$$

8.
$$\Delta T = I_{RMS}^2 x ESR x R_{ca}$$

- 9. Cycle using specified test current per waveform below.
- 10. Cycle life varies depending upon application-specific characteristics. Actual results will vary.
- 11. Per United Nations material classification UN3499, all Maxwell ultracapacitors have less than 10 Wh capacity to meet the requirements of Special Provisions 361. Both individual ultracapacitors and modules composed of those ultracapacitors shipped by Maxwell can be transported without being treated as dangerous goods (hazardous materials) under transportation regulations.
- 12. Duration = 60 seconds. Not intended as an operating parameter.
- 13. Without fan. With fan, mass is 63.4 kg.





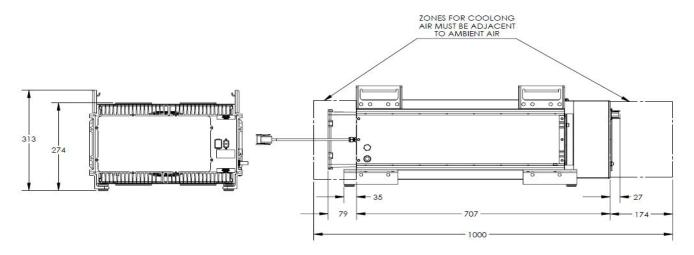
MOUNTING RECOMMENDATIONS

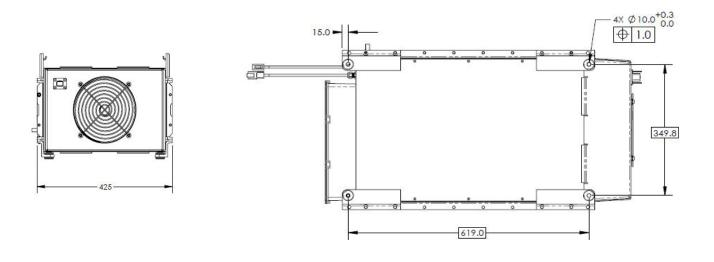
Please refer to the user manual for installation recommendations.

BCAP0063 P125 B08

MARKINGS

Products are marked with the following information: Rated capacitance, rated voltage, product number, name of manufacturer, positive and negative terminal, warning marking, serial number.





Part Description	Dimension L (± 0.5mm)	ons (mm) D (± 0.2mm)	H(±0.7mm)	Package Quantity
BCAP0063 P125 B08*	619	33.3	265	1



^{*}Refer to user manual for product variant details

DATASHEET

125V HEAVY TRANSPORTATION MODULE

ORDERING INFORMATION

Base Module

109024B BMOD0063 P125 B08 63F/125V eMark Module with CAN Communication

Power Connection Kit

109131 Power Connection Kit, 90 DEG 109132 Power Connection Kit, STRAIGHT

Communication Kit

109133 CAN SIGNAL, Deutsch

Fan Kit

129036 FAN KIT, 24V, eMark

Product dimensions are for reference only unless otherwise identified. Product dimensions and specifications may change without notice. Please contact Maxwell Technologies directly for any technical specifications critical to application. All products featured on this datasheet are covered by the following U.S. patents and their respective foreign counterparts: 6643119, 7295423, 7342770, 7352558, 7384433, 7440258, 7492571, 7508651, 7791860, 7791861, 7816891, 7859826, 7883553, 7935155, 8072734, 8098481, 8279580, and patents pending.



Maxwell Technologies, Inc. Global Headquarters

3888 Calle Fortunada San Diego, CA 92123 USA

Tel: +1 858 503 3300 Fax: +1 858 503 3301



Maxwell Technologies SA

Route de Montena 65 CH-1728 Rossens Switzerland

Tel: +41 (0)26 411 85 00 Fax: +41 (0)26 411 85 05



Maxwell Technologies, GmbH

Leopoldstrasse 244 80807 München Germany

Tel: +49 (0)89 / 4161403 0 Fax: +49 (0)89 / 4161403 99



Maxwell Technologies Shanghai Trading Co. Ltd.

Unit A2,C 12th Floor Huarun Times Square 500 Zhangyang Road, Pudong New Area Shanghai 200122, P.R. China

Phone: +86 21 3852 4000 Fax: +86 21 3852 4099



Maxwell Technologies Korea Co., Ltd.

Room 1524, D-Cube City Office Tower, 15F #662 Gyeongin-Ro, Guro-Gu, Seoul, 152-706 South Korea

Phone: +82 10 4518 9829

MAXWELL TECHNOLOGIES, MAXWELL, MAXWELL CERTIFIED INTEGRATOR, ENABLING ENERGY'S FUTURE, BOOSTCAP, C CELL, D CELL and their respective designs and/or logos are either trademarks or registered trademarks of Maxwell Technologies, Inc. and may not be copied, imitated or used, in whole or in part, without the prior written permission Maxwell Technologies, Inc. All contents copyright © 2013 Maxwell Technologies, Inc. No portion of these materials may be reproduced in any form, or by any means, without prior written permission from Maxwell Technologies, Inc.



X-ON Electronics

Largest Supplier of Electrical and Electronic Components

Click to view similar products for Supercapacitors / Ultracapacitors category:

Click to view products by Maxwell manufacturer:

Other Similar products are found below:

C-TEC1225 P LX055105A SCCY73B407SLBLE CDCL3000C0-002R85STB MDCM0058C0-0016R0TBZ FE0H473ZF MAL223551012E3

MAL223551014E3 MAL223551015E3 MAL223551016E3 MAL223551006E3 MAL223551007E3 MAL223551001E3 MAL223551008E3

MAL219612474E3 MAL219632473E3 DRE10/2.5 DRL106S0TI25RRDAP DRL226S0TK25RR 106DCN2R7M SCCT30B156SRB

SCMR14C474MSBA0 SCMR22C155MSBA0 FT0H225ZF GW209F TV1020-3R0605-R SCCX50B207VSB PAS0815LS2R5105

HVZ0E475NF SCMR18F105PSBA0 FT0H565ZF FE0H224ZF FCS0H473ZFTBR24 SCCT30E156SRB MAL222090006E3

SCCY68B407SSBLE CPH3225A-2K SCMT22C505PRBA0 207DCN2R7M DB5U307W35050HA DB5U407W35060HA DGH505Q5R5

DGH505Q2R7 DGH705Q2R7 DGH506Q2R7 DGH357Q2R7 DGH335Q2R7 DGH256Q2R7 DGH255Q5R5 DGH207Q2R7