

































### Features

- · Constant Voltage PWM style output
- · Emergency lighting application is available according to IEC61347-2-13
- Built-in active PFC function and class II/2 design
- No load power consumption <0.5W</li>
- Fully encapsulated with IP67 level
- Function: 3 in 1 dimming(dim-to-off); DALI/DALI-2
- · Minimum dimming level 0.2% for DALI type
- Typical lifetime>50000 hours and 5 years warranty

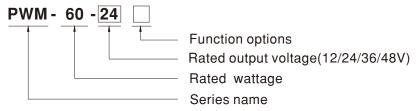
# Applications

- · LED strip lighting
- · Indoor LED lighting
- LED decorative lighting
- · LED architecture lighting
- Type "HL" for use in Class I, Division 2 hazardous (Classified) location.

# Description

PWM-60 series is a 60W LED AC/DC LED driver featuring the constant voltage mode with PWM style output, which is able to maintain the brightness homogeneity when driving all kinds of LED strips. PWM-60 operates from  $90\sim305$ VAC and offers models with different rated voltage ranging between 12V and 48V. Thanks to the high efficiency up to 90%, with the fanless design, the entire series is able to operate for -40  $^\circ$ C  $^\sim$  +85  $^\circ$ C case temperature under free air convection. The entire series is rated with IP67 ingress protection level and is suitable to work for dry, damp or wet locations. PWM-60 is equipped with dimming function that varies the duty cycle of the output, providing great flexibility for LED strips applications.

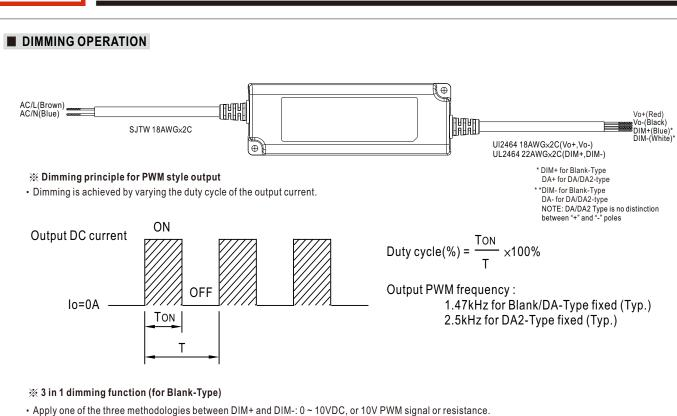
## ■ Model Encoding



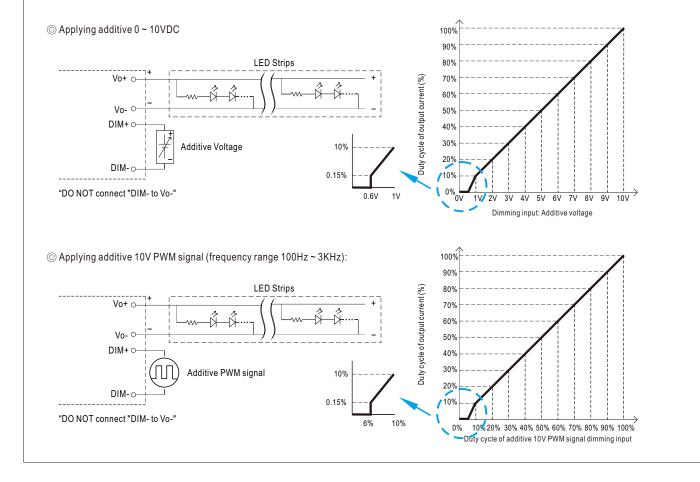
Туре	IP Level	Function	Note
Blank	IP67	3 in 1 dimming function (0~10Vdc, 10V PWM signal and resistance)	In stock
DA	IP67	DALI control technology.(for 12V/24V with DA type only )	In stock
DA2	IP67	DALI-2 control technology.(for 12V/24V with DA2 type only )	In stock

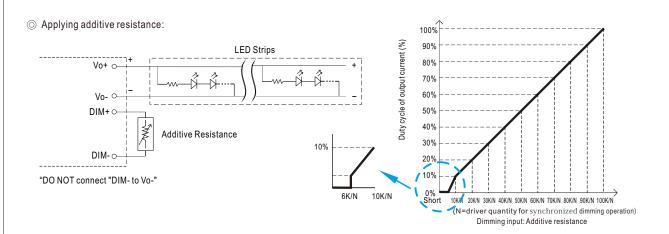
SPECIFICATION							
MODEL		PWM-60-12 □	PWM-60-24□	PWM-60-36□	PWM-60-48 □		
	DC VOLTAGE	12V	24V	36V	48V		
ОИТРИТ	RATED CURRENT	5A	2.5A	1.67A	1.25A		
	RATED POWER	60W	60W	60.12W	60W		
	DIMMING RANGE	0~100%					
	PWM FREQUENCY (Typ.)	1.47kHz for Blank/DA-Type, 2.5kHz for DA2-Type					
	SETUP, RISE TIME Note.9	The state of the s					
	HOLD UP TIME (Typ.)	16ms/115VAC or 230VAC					
	VOLTAGE RANGE Note.3	90 ~ 305VAC 127 ~ 431VDC (Please refer to "STATIC CHARACTERISTIC" section)					
INPUT	FREQUENCY RANGE	47 ~ 63Hz					
	POWER FACTOR (Typ.)	PF>0.97/115VAC, PF>0.95/230VAC, PF>0.92/277VAC @ full load (Please refer to "POWER FACTOR (PF) CHARACTERISTIC" section)					
	TOTAL HARMONIC DISTORTION	THD< 20%(@load≧60%/115VAC, 230VAC; @load≧75%/277VAC) (Please refer to "TOTAL HARMONIC DISTORTION" section)					
	EFFICIENCY (Typ.)	86%	89%	90%	90%		
	AC CURRENT (Typ.)	0.8A / 115VAC 0.4A / 2	230VAC 0.32A / 277VA	/C			
	INRUSH CURRENT (Typ.)	COLD START 50A(twidth=27	'0µs measured at 50% Ipea	k) at 230VAC; Per NEMA 41	0		
	MAX. NO. of PSUs on 16A CIRCUIT BREAKER	9 units (circuit breaker of type B) / 16 units (circuit breaker of type C) at 230VAC					
	LEAKAGE CURRENT	<0.25mA/277VAC					
	NO LOAD POWER CONSUMPTION	<0.5W					
	OVERLOAD	108 ~ 130% rated output power					
	OVERLOAD	Hiccup mode, recovers automatically after fault condition is removed					
PROTECTION	SHORT CIRCUIT	Shut down o/p voltage, re-power on to recover(except for DA2-type) Hiccup mode,recovers automatically after fauit condition is removed (only for DA2-type)					
	OVED VOLTAGE	15 ~ 17V	28 ~ 34V	41 ~ 46V	54 ~ 60V		
	OVER VOLTAGE	Shut down o/p voltage, re-power on to recover					
	OVER TEMPERATURE	Shut down o/p voltage, re-power on to recover					
ENVIRONMENT	WORKING TEMP.	Tcase=-40 ~ +85°C (Please	refer to "OUTPUT LOAD v	s TEMPERATURE" section	1)		
	MAX. CASE TEMP.	Tcase=+85°C					
	WORKING HUMIDITY	20 ~ 95% RH non-condensing					
	STORAGE TEMP., HUMIDITY	/ -40 ~ +80°C, 10 ~ 95% RH					
	TEMP. COEFFICIENT	±0.03%/°C (0~50°C)					
	VIBRATION	10 ~ 500Hz, 5G 12min./1cycle, period for 72min. each along X, Y, Z axes					
	SAFETY STANDARDS Note.5	UL8750( type "HL" )( except for DA-Type), UL879( for 12V,24V Blank Type only), CSA C22.2 No. 250.13-12; ENEC EN61347-1, EN61347-2-13 independent, EN62384, IP67,BIS IS15885(for 12,24,48 Blank Type only), EAC TP TC 004, GB19510.1,GB19510.14 approved; Design refer to EN60335-1; According to EN61347-2-13 appendix J suitable for emergency installations					
	DALI STANDARDS	IEC62386-101, 102, 207,251 for DA/DA2-Type only, Device type 6(DT6)					
	WITHSTAND VOLTAGE	I/P-O/P:3.75KVAC; I/P-DA:1.5KVAC; O/P-DA:1.5KVAC					
SAFETY & EMC	ISOLATION RESISTANCE	I/P-O/P:100M Ohms / 500VDC / 25°C / 70% RH					
LIVIO	EMC EMISSION Note.6	Compliance to EN55015, EN61000-3-2 Class C (@load ≥ 60%); EN61000-3-3,GB17743 and GB17625.1,EAC TP TC 020					
	EMC IMMUNITY	Compliance to EN61000-4-2,3,4,5,6,8,11; EN61547, light industry level (surge immunity Line-Line 2KV),EAC TP TC 020					
	MTBF				BK-217F (25°ℂ)		
OTHERS	DIMENSION	150*53*35mm (L*W*H)					
-	<b>PACKING</b> 0.49Kg;30pcs/15.7Kg/1.0CUFT						
NOTE	De-rating may be needed under lot     Length of set up time is measured     The driver is considered as a comp     by the complete installation, the fir     This series meets the typical life ex	sters NOT specially mentioned are measured at 230VAC input, rated current and 25°C of ambient temperature.  may be needed under low input voltages. Please refer to "STATIC CHARACTERISTIC" sections for details.  set up time is measured at first cold start. Turning ON/OFF the driver may lead to increase of the set up time.  is considered as a component that will be operated in combination with final equipment. Since EMC performance will be affected  mplete installation, the final equipment manufacturers must re-qualify EMC Directive on the complete installation again.  s meets the typical life expectancy of >50,000 hours of operation when Tcase, particularly (c) point (or TMP, per DLC), is about 75°C or less.  fer to the warranty statement on MEAN WELL's website at http://www.meanwell.com					

- 7. The ambient temperature derating of 3.5°C/1000m with fanless models and of 5°C/1000m with fan models for operating altitude higher than 2000m(6500ft).
- 8. For any application note and IP water proof function installation caution, please refer our user manual before using. https://www.meanwell.com/Upload/PDF/LED\_EN.pdf
- 9.Based on IEC 62386-101/102 DALI power on timing and interruption regulations, the set up time needs to test with a DALI controller which can support for DALI power on function, otherwise the set up time will be higher than 0.5 second for DA type.
- $\times$  Product Liability Disclaimer : For detailed information, please refer to https://www.meanwell.com/serviceDisclaimer.aspx



• Dimming source current from power supply:  $100\mu A$  (typ.)





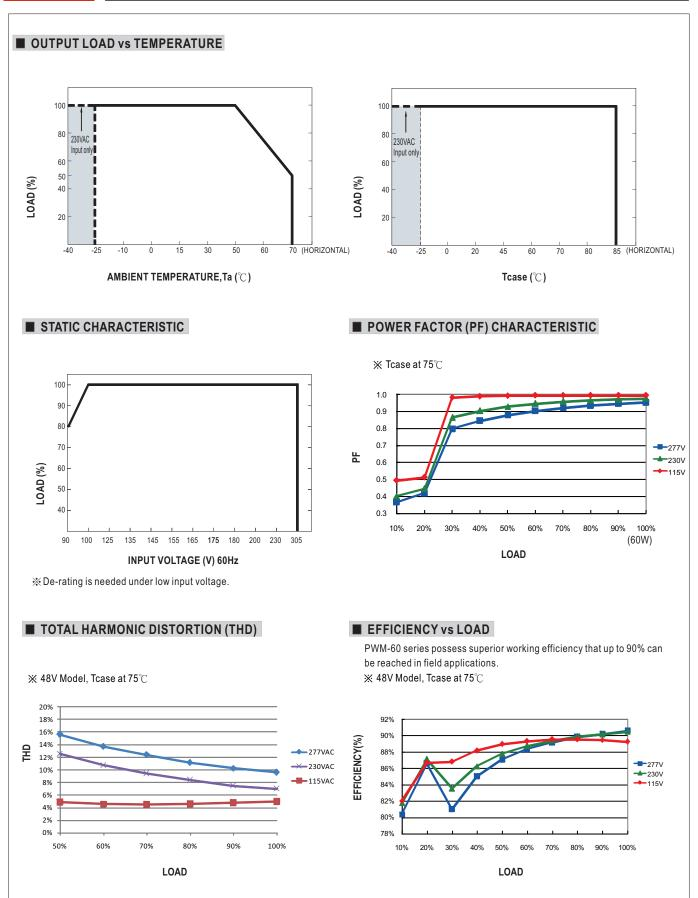
Note: 1. Min. duty cycle of output current is about 6% and the output current is not defined when 0% < Iout < 6%.

2. The duty cycle of output current could drop down to 0% when dimming input is about 0kΩ or 0Vdc, or 10V PWM signal with 0% duty cycle.

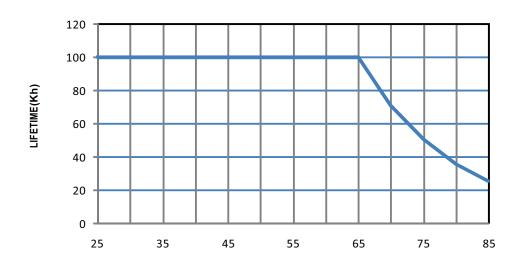
### DALI Interface (primary side; for DA/DA2-Type)

- Apply DALI signal between DA+ and DA-.
- DALI protocol comprises 16 groups and 64 addresses.
- First step is fixed at 0.2% of output

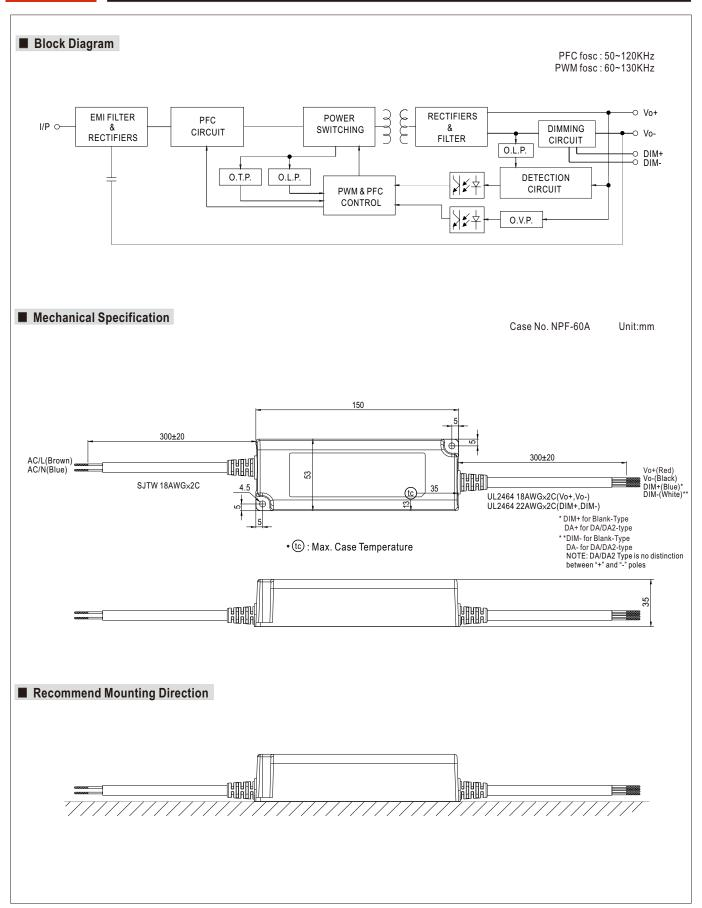




# **■** LIFE TIME



Tcase(  $^{\circ}\!\mathbb{C}$  )



# Connection for Blank-type AC/L(BROWN) AC/N(BLUE) Vo+(RED) Vo-(BLACK) DIM+(BLUE) O-10Vdc or 10V PWM or resistance Dimmer or DALI Dimmer

### **Cautions**

- Before commencing any installation or maintenance work, please disconnect the power supply from the utility. Ensure that it cannot be re-connected inadvertently!
- Keep proper ventilation around the unit and do not stack any object on it. Also a 10-15 cm clearance must be kept when the adjacent device is a heat source.
- Mounting orientations other than standard orientation or operate under high ambient temperature may increase the internal component temperature and will require a de-rating in output current.
- Current rating of an approved primary /secondary cable should be greater than or equal to that of the unit. Please refer to its specification.
- For LED drivers with waterproof connectors, verify that the linkage between the unit and the lighting fixture is tight so that water cannot intrude into the system.
- For dimmable LED drivers, make sure that your dimming controller is capable of driving these units.PWM series require 0.15mA each unit.
- Tc max. is identified on the product label. Please make sure that temperature of Tc point will not exceed limit.
- DO NOT connect "DIM- to Vo-".
- Suitable for indoor use or outdoor use without direct sunlight exposure. Please avoid immerse in the water over 30 minutes.
- The power supply is considered as a component that will be operated in combination with final equipment. Since EMC performance will be affected by the complete installation, the final equipment manufacturers must re-qualify EMC Directive on the complete installation again.
- For more information about installation, Please refer to : http://www.meanwell.com/manual.html for details.

# **X-ON Electronics**

Largest Supplier of Electrical and Electronic Components

Click to view similar products for LED Power Supplies category:

Click to view products by Mean Well manufacturer:

Other Similar products are found below:

ESS015W-1000-12 PDA-WIFI PIFC-K250F PITB-K222A ALD-514012PJ134 LB240S24KH LMH020-SPLC-0000-0000001 LMD600-0100-C1A7-7030000 79534 79535 EUG-200S210DT ESS030W-1050-21 ESS030W-0900-32 BPOXL 4-12-035 ESS010W-0350-24 ESM060W-1400-42 PDA080B-1A0G PDA150B-S1A5G ZPS-20 SLM140W-1.05-130-ZA ESS015W-0700-18 EUD-150S350DVA LWA320-C420-ARK-B HVG-240-48AB HVG-320-36AB HVG-320-54AB EUK-150S105DV LN1224CV HBG-160-24AB 980100001200394 980060001200376 LC 14W 250-350MA FLEXC R ADV2 LC 24W 500-600MA FLEXC R ADV2 LC 36W 850-900MA FLEXC R ADV2 LC 18W 24V ONE4ALL SC PRE LC 50W 200-350ML 170V FLEXC LP SNC4 LC 25W 200-350ML 70V FLEXC LP SNC4 LC 35W 200-350ML 121V FLEXC LP SNC4 LCBI 10W 350MA PHASE-CUT/1-10V LP LC 13W 300MA FIXC C SNC LC 10W 250MA FIXC SC SNC2 LC 35W 800MA FIXC SR ADV2 LC 38W 900MA FIXC SR ADV2 LC 34W 800MA FIXC SC ADV2 LC 44W 1050MA FIXC SC ADV2 LC 38W 900MA 42V FIXC SRL ADV2 PWM-40-36 PWM-60-36 LUD-060S150BSF ESS010W-0750-12