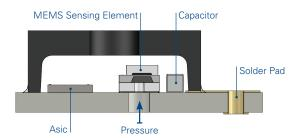
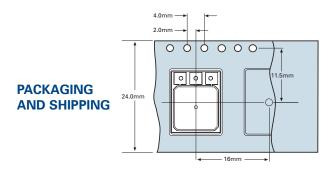
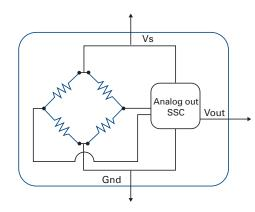
CROSS SECTION





ELECTRICAL

Note: Power supply decoupling and output filtering included





Merit Sensor is based in Salt Lake City, Utah





DATA SHEET

Fully Compensated TR Series

The TR Series pressure transducer is a rugged, direct-media pressure monitoring solution designed for today's toughest pressure sensing environments.

The TR Series pressure transducer is a fully compensated, amplified output pressure sensor package combining Merit Sensor's Sentium process harsh media MEMS piezoresistive die with state-of-the-art pressure sensor ASIC signal management.

The TR Series "plug and play" design isolates onboard electronics from system media through an inert eutectic alloy solder bond of the MEMS pressure element to a ceramic PCB substrate. Direct media pressure sensing translates into excellent system design flexibility leading to lower cost and ease of manufacture.

The TR Series is designed for air, liquid and gas harsh media compatibility over a broad temperature range from -40°C (-40°F) to 150°C (302°F) with a total error band of less than 2.5%. The design includes a 4.7kohm pull-up resistor, operates on a single 5.0VDC supply, and requires no external components for proper operation. Both gage and absolute pressure reference designs up to 500 psi (34.5 bar) operating range are available.

TYPICAL APPLICATIONS

Industrial

HVAC system monitoring Industrial automation Process monitoring Air-conditioning (refrigerant systems)


Portable measurement and analysis instrumentation Water level and pressure monitoring

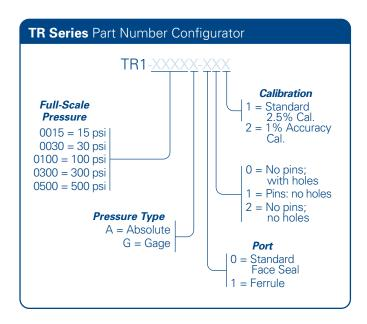
Automotive

Transmission fluid pressure
Fuel system pressure
Oil system pressure
EGR system pressure
DEF system
Manifold absolute pressure
Fuel Rail system pressure

Medica

Diagnostics and analysis equipment





Compliant



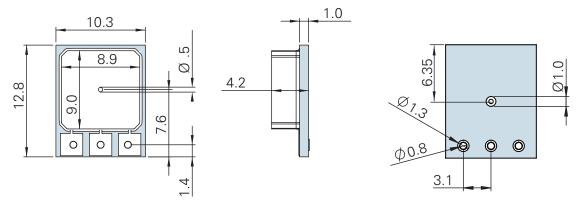
Features	Min.	Тур.	Max.	Unit	Notes			
Electrical		•	'					
Supply Voltage (Vs)	4.5	5	5.5	Volts				
Supply Current			10	mA				
Output Current			2.5	mA				
Short Circuit Current	-25		25	mA				
Reverse Polarity Protection	-33			Volts	Device will cease operation during supply voltage fault.			
Overvoltage Protection			33	Volts	Device will cease operation during supply voltage fault.			
ESD	>4			kV	Human body model1.5kOhm/100pF.			
Performance								
Output Range (Vout)	10		90	%Vs				
Output Clipping Limit (Vout)	5		95	%Vs				
Resolution			0.02	%FS	>12 bit DAC			
Accuracy Standard High Performance	-2.5 -1.0	0	2.5 1.0	%FS	Accuracy includes all error for hysteresis and linearity over the entire operating temperature range. It does not include lifetime drift. -40°C to150°C.			
Startup Time		3.5		msec				
Analog Update Time		2		msec				
Static Proof Pressure		2X FS		PSIA				
Burst Pressure		3X FS		PSIA				
Lifetime Drift	-0.5		0.5	%FS	1000 HRS. @ 150°C			
Environmental								
Operating Temperature	-40		150	°C				
Storage Temperature	-55		150	°C				
Weight		1.08		Grams	Face Seal			
		1.306		Grams	Ferrule			
		1.179		Grams	Face Seal w/pins			
		1.397		Grams	Ferrule w/pins			
Transfer Function Formula								
$P_{psi} = (P_{max} - P_{min}) \cdot \left(\frac{V_{out} - V_{min}}{V_{max} - V_{min}} \right) + P_{min}$			Where P_{psi} = Measured Pressure in PSI P_{Max} = Maximum Pressure P_{Min} = Minimum Pressure V_{min} = Minimum Volatage (Usually 0.5V) V_{max} = Maximum Volatage (Usually 4.5V) V_{out} = Output voltage					

Fully Compensated TR Series

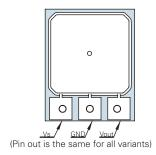
DIMENSIONS FOR STANDARD OPTIONS (in millimeters)

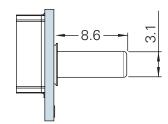
Dimensions for reference only.
Engineering drawings (with tolerance) available upon order.

Standard Face Seal



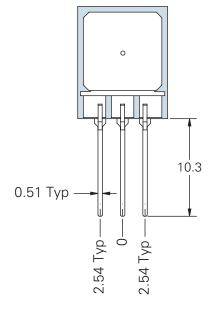
Ferrule

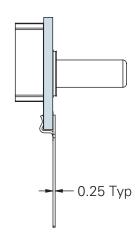


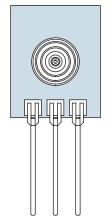




Pins and Ferrule










Features	Min.	Тур.	Max.	Unit	Notes			
Electrical		•	'					
Supply Voltage (Vs)	4.5	5	5.5	Volts				
Supply Current			10	mA				
Output Current			2.5	mA				
Short Circuit Current	-25		25	mA				
Reverse Polarity Protection	-33			Volts	Device will cease operation during supply voltage fault.			
Overvoltage Protection			33	Volts	Device will cease operation during supply voltage fault.			
ESD	>4			kV	Human body model1.5kOhm/100pF.			
Performance								
Output Range (Vout)	10		90	%Vs				
Output Clipping Limit (Vout)	5		95	%Vs				
Resolution			0.02	%FS	>12 bit DAC			
Accuracy Standard High Performance	-2.5 -1.0	0	2.5 1.0	%FS	Accuracy includes all error for hysteresis and linearity over the entire operating temperature range. It does not include lifetime drift. -40°C to150°C.			
Startup Time		3.5		msec				
Analog Update Time		2		msec				
Static Proof Pressure		2X FS		PSIA				
Burst Pressure		3X FS		PSIA				
Lifetime Drift	-0.5		0.5	%FS	1000 HRS. @ 150°C			
Environmental								
Operating Temperature	-40		150	°C				
Storage Temperature	-55		150	°C				
Weight		1.08		Grams	Face Seal			
		1.306		Grams	Ferrule			
		1.179		Grams	Face Seal w/pins			
		1.397		Grams	Ferrule w/pins			
Transfer Function Formula								
$P_{psi} = (P_{max} - P_{min}) \cdot \left(\frac{V_{out} - V_{min}}{V_{max} - V_{min}} \right) + P_{min}$			Where P_{psi} = Measured Pressure in PSI P_{Max} = Maximum Pressure P_{Min} = Minimum Pressure V_{min} = Minimum Volatage (Usually 0.5V) V_{max} = Maximum Volatage (Usually 4.5V) V_{out} = Output voltage					

Fully Compensated TR Series


DIMENSIONS FOR STANDARD OPTIONS (in millimeters)


Dimensions for reference only.
Engineering drawings (with tolerance) available upon order.

Standard Face Seal




Ferrule










Pins and Ferrule









CROSS SECTION





ELECTRICAL

Note: Power supply decoupling and output filtering included





Merit Sensor is based in Salt Lake City, Utah





DATA SHEET

Fully Compensated TR Series

The TR Series pressure transducer is a rugged, direct-media pressure monitoring solution designed for today's toughest pressure sensing environments.

The TR Series pressure transducer is a fully compensated, amplified output pressure sensor package combining Merit Sensor's Sentium process harsh media MEMS piezoresistive die with state-of-the-art pressure sensor ASIC signal management.

The TR Series "plug and play" design isolates onboard electronics from system media through an inert eutectic alloy solder bond of the MEMS pressure element to a ceramic PCB substrate. Direct media pressure sensing translates into excellent system design flexibility leading to lower cost and ease of manufacture.

The TR Series is designed for air, liquid and gas harsh media compatibility over a broad temperature range from -40°C (-40°F) to 150°C (302°F) with a total error band of less than 2.5%. The design includes a 4.7kohm pull-up resistor, operates on a single 5.0VDC supply, and requires no external components for proper operation. Both gage and absolute pressure reference designs up to 500 psi (34.5 bar) operating range are available.

TYPICAL APPLICATIONS

Industrial

HVAC system monitoring Industrial automation Process monitoring Air-conditioning (refrigerant systems)


Portable measurement and analysis instrumentation Water level and pressure monitoring


Automotive

Transmission fluid pressure
Fuel system pressure
Oil system pressure
EGR system pressure
DEF system
Manifold absolute pressure
Fuel Rail system pressure

Medica

Diagnostics and analysis equipment





Compliant

X-ON Electronics

Largest Supplier of Electrical and Electronic Components

Click to view similar products for Industrial Pressure Sensors category:

Click to view products by Merit Sensor manufacturer:

Other Similar products are found below:

75380-05 76053-00000300-01 76053-00000300-05 76061-00000015-01 76062-B00000350-01 76063-00000350-05 76083-05000500-01 76311-05 76577-00000070-01 76584-M00000100-24 77343-24.0H2-01 77343-25.0H2-01 78291-B00000060-01 78303-B00000400-01 78303-B00000400-01 78303-B000000400-01 78353-B00000020-05 78665-00000014-05 78677-B00000070-05 78678-00000040-01 79279-0000060-01 79296-B00000350-01 79322-00250035-01 79614-30.0H2-14 79670-00000090-15 79700-00002750-01 79917-B00000280-01 80569-00700100-01 81509081 81739-B00000900-01 81807-B00000020-01 MLH010BST01A MLH010BST14A MLH025BGC13B MLH025BSCDJ1292 MLH025BSCDJ1303 MLH750PSCDJ1245 82903-B00000020-01 83250-02500600-05 83271-00000040-04 83278-B00000200-21 83286-00000150-01 83299-00000150-05 83303-00000600-01 83305-00001350-01 83330-00000100-01 83349-00001470-24 83350-04.0HG-05 83350-15.0H2-05 83357-00000030-21