


### Hand Soldering, Desoldering &



### **SmartHeat® Technology**

OK International is the original supplier of SmartHeat® Soldering Technology. SmartHeat® senses the exact thermal requirement for each solder joint and responds by delivering the precise amount of thermal energy required to create a reliable connection.

The result is a high degree of control without resorting to higher tip idle temperatures required by conventional heater process technologies. Consequently, the risk of component and board damage is minimized. This is especially important with the greater thermal demands required by lead-free applications.





#### **Dual Port Simultaneous**





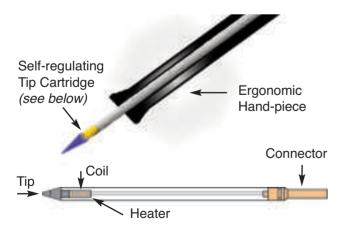
MX-5200 Series

REWORK SYSTEMS



**MFR Hand-pieces** 





### SmartHeat® Soldering Technology = Variable Power / Fixed Temperature

- SmartHeat® tips and cartridges sense the load and instantly deliver the right amount of heat directly to the solder joint.
- ▶ The required solder joint temperature drives the heating process, as opposed to the idle tip temperature setting (as in a conventional iron).
- Operates at lower and safer temperatures. Power is delivered in proportion to the load. SmartHeat® technology eliminates overshoot.
- No calibration required saves money and eliminates system down-time.

Watch our SmartHeat® Video on YouTube or www.metcal.com

### **MX-5200 Dual Simultaneous**

Soldering, Desoldering & Rework Systems

The new MX-5200 Soldering, Desoldering and Rework Series offers the same increased power and process control as the MX-5000 Series, now with dual-simultaneous ports.

For two users or single user with dual applications. The MX-5200 can be operated with two hand-pieces dynamically sharing the 80 watts output power based on demand adding even more application flexibility and speed.

**Fast time-to-recovery.** Delivering increased production rates and throughput. No matter the application. The challenges of high mass components, multilayered boards and lead-free solders are seamlessly tackled by the MX-5200 super-charged power supply.

**SmartHeat process control.** Our Technology built-in every Metcal System means that soldering and rework are always performed at safe, controlled temperatures. Metcal users know that moderate fixed temperatures, where power is varied, provide the best assurance for a well controlled soldering and rework process.

**TipSaver™ Workstand improves** tip life as well as operator ergonomics. This "Auto-Sleep" Workstand reduces the power to the hand-piece when it is placed in the Metcal TipSaver™ Workstand.

Reduction in power will substantially decrease tip oxidation, a major cause of reduced tip life.

**Ergonomic Hand-pieces.** The aluminium hand-pieces for soldering and rework provides a cooler, lighter weight and more comfortable feel for the operator. And, the Metcal UltraFine™ Hand-piece features a new generation of extremely fine diameter cartridges in a slim profiled handle. Both of these hand-pieces uniquely offer users a choice of three interchangeable grips.

**ESD** safe and features incoming AC ground monitoring circuitry. This AC (mains) ground monitor detects power line ground failures and immediately alerts the operator and shuts down the system. Only after the power line ground has been restored, can the MX-5200 be restarted and soldering operations can be resumed.

**Built-in power indication meter** with digital display and bar graph that visually provides the operator with feedback on the status of the soldering operation. Whether using a large mass rework tip for QFPs or a fine-point soldering tip, the power indication meter is a valuable resource for making consistent, acceptable solder joints.

#### Four mode indicators:

**Ready Mode**: The hand-piece is removed from the workstand, ready for soldering or rework.

**Power Mode**: The hand-piece's tip is in contact with the load. The power indication meter provides graphical and numeric feedback on the system power output.

**Sleep Mode**: The hand-piece is at rest in the workstand; power is reduced to the hand-piece.

**Powersave Mode**: Power to the hand-piece is shut off. This programmable sleep feature allows an operator to set the desired time to cut off power to the hand-piece (from 10 to 120min).



4



### **MX-5200 Dual Simultaneous**

#### SYSTEMS CONFIGURATION

PART	MX-PS5200		Hand-	pieces	TipSaver™ Workstands			
NUMBER	Power Supply	MX-H1-AV	MX-H2-UF	MX-PTZ	MX-DS1	MX-W1AV	MX-W4PT	MX-W5DS
MX-5210	~	~				~		
MX-5211	~	~ ~				~ ~		
MX-5220	~		~			~		
MX-5241	~	~		~		~	~	
MX-5250	~				~			~
MX-5251	~	~			~	~		~

#### SYSTEMS WITH ONE HAND-PIECE

#### **SYSTEMS WITH TWO HAND-PIECES**



**SMTC Series** 



Soldering cartridges: STTC Series and **SMTC Series** 



Soldering cartridges: **UFTC** cartridges featuring small tip geometries and low mass, suited for small part soldering.



Tweezer cartridges: PTTC Series. Soldering Cartridges: STTC and SMTC



Desoldering cartridges: STDC Series provide assuranc for fast, high

> NOTE: Unit requires shop air for desoldering.

quality results



MX-5251 Soldering, Desoldering and Rework System For through-hole desoldering, general soldering, and SMD rework applications. Includes two hand-pieces: the Advanced™ Hand-piece and the MX-DS1 Desoldering hand-piece. Ideal for mixed technology boards. Provides versatility for adressing soldering & rework tasks.

> Desoldering cartridges: STDC Series Soldering cartridges: STTC and SMTC Series.

NOTE: Unit requires shop air for desoldering.



### **MX-500 Dual Switchable Output**

#### Soldering, Desoldering & Rework Systems

Metcal's MX-500 Soldering and Rework System has been reimagined, adding features and a new look to a bench top icon. The system utilizes SmartHeat® Technology, where each cartridge is equipped with a selfregulating heater which 'senses' its own temperature and closely maintains its pre-set idle temperature for the life of the heater-tip. The tip temperature is determined by the inherent metallurgical properties of the heater; no external adjustment or equipment is required. The MX-500 retains switchable dual port, 40W operation while introducing numerous new features in a new housing.



#### **Key Features & Benefits**

- A built in Net Power Meter which will display a graphical and numerical representation of the power applied to the cartridge.
- User Programmable PowerSave Mode: the time to enter PowerSave Mode is adjustable from 10 to 120 minutes.
- Ground Fault Interrupt: AC ground monitor detects power line ground failures and immediately alerts the operator and shuts down the system. Only after the power line has been restored, can the MX-500 be restarted and soldering operations can be resumed.
- Universal Power Supply: automatically senses the input line voltage and adjusts accordingly, which allows for worldwide operation without adaptors or a change in performance.
- Full compatibility with existing and previous MX upgrade kits, tip-cartridges, hand-pieces and accessories.
- ▶ Greater process control with SmartHeat® Technology
- Reduced space requirements

#### SYSTEM WITH ONE HAND-PIECE

#### SYSTEMS WITH TWO HAND-PIECES



MX-500S Soldering / Rework System Includes: Power supply, MX-RM3E soldering and rework hand-piece and WS1 sleeper workstand

Soldering cartridges: STTC Series and SMTC Series

MX-500 System configuration with MX-H2-UF hand-piece coming soon. Check www.metcal.com for more details.



Tweezer cartridges: PTTC Series.

Soldering Cartridges: STTC and SMTC Series

#### POWER SUPPLY WITH NO HAND-PIECE



MX-500P MX-500 dual port switchable power supply



#### MX-500DS Desoldering System

**MX-500SPT Rework System** 

and WS1 sleeper workstand.

Includes: Power supply, MX-PTZ

precision tweezer hand-piece with MX-W4PT TipSaver workstand and

MX-RM3E soldering and rework hand-piece

Includes: Power supply, MX-DS1 desoldering hand-piece with MX-W5DS TipSaver workstand and MX-RM3E soldering and rework hand-piece and WS1 sleeper workstand

Desoldering cartridges: STDC Series Soldering cartridges: STTC and SMTC Series.

NOTE: Unit requires shop air for desoldering.

NOTE: Additional Hand-pieces and Upgrade Kits are available, see pages 7 and 8





# MX Series Hand-pieces Soldering, Desoldering & Rework Systems

The MX-500 AND MX-5200 Series offers users a choice of hand-pieces to meet the customer's application needs. Each hand-piece has its own range of cartridges with many choices available for tip geometry and temperature. The hand-pieces below are compatible with existing MX-500 and MX-5200 Systems as well as backward compatible with previous MX-500 and MX-5000 Systems













MX-RM3E Metcal Hand-piece





**MX-PTZ** Metcal Precision Tweezer Hand-piece

MX-DS1 Metcal Desoldering Hand-piece







STTC Soldering Cartridges See pages 10-11.

**SMTC Rework Cartridges** See pages 13-14.









**UFTC** Ultra Fine Soldering Cartridges. See page 12.

PTTC Tweezer Cartridges. See page 15.

Also available are TATC Cartridges for the previous TALON hand-piece and the existing MX-TALON-01 upgrade kit. See page 15.

STDC Desoldering Cartridges. See page 16.



	Hand-pieces and Grips
MX-H1-AV 1	Metcal Advanced™ Hand-piece with cord, soldering and rework, two grips included (see *)
MX-H1GR 2	Grip Metcal Advanced™ Hand-piece with black sleeve in ring pattern (*)
MX-H1GS 3	Grip Metcal Advanced™ Hand-piece with black scallop pattern
MX-H1GKG 4	Grip Metcal Advanced™ Hand-piece with green knob pattern (*)
MX-H1-BSR-5	Replacement Sleeve only, black ring pattern (pack of 5) - For MX-H1-AV and MX-H1GR
MX-H1-BSS-5	Replacement Sleeve only, black scallop pattern (pack of 5) - For MX-H1-AV and MX-H1GS
MX-H1-GSK-5	Replacement Sleeve only, green knob pattern (pack of 5) - For MX-H1-AV and MX-H1GKG
MX-H2-UF 5	Metcal UltraFine™ Hand-piece with cord, fine soldering, two grips included (see **)
MX-H2GR 6	Grip Metcal UltraFine™ Hand-piece with black sleeve in ring pattern (**)
MX-H2GRS 7	Short grip Metcal UltraFine™ Hand-piece with black sleeve in ring pattern
MX-H2GS	Grip Metcal UltraFine™ Hand-piece with black sleeve in scallop pattern
MX-H2GKG	Grip Metcal UltraFine™ Hand-piece with green sleeve in knob pattern (**)
MX-H2-BSR-5	Replacement Sleeve only, black ring pattern (pack of 5) - For MX-H2-UF and MX-H2GR
MX-H2-BSS-5	Replacement Sleeve only, black ring pattern (pack of 5) - For MX-H2-UF and MX-H2GS
MX-H2-GSK-5	Replacement Sleeve only, black ring pattern (pack of 5) - For MX-H2-UF and MX-H2GKG
MX-RM3E 8	Metcal Soldering / Rework Hand-piece
MX-PTZ 9	Metcal Precision Tweezer Hand-piece, SMD rework
MX-DS1 10	Metcal Desoldering Hand-piece
MX-RM8E	Metcal Desoldering Hand-piece Cord for MX-DS1
MX-RM5E	Standard Robotic cable (1.83m / 6ft) with connector for Soldering/Rework cartridges
MX-RM6E	Metcal Soldering / Rework Hand-piece for long reach cartridge access

NOTE: Cartridges are not included with hand-pieces. A cartridge removal pad (MX-CP1 see page 8) is included with every hand-piece.



#### <del>-</del>

### **MX Series Accessories**

Workstands and Accessories					
MX-W1AV 1	Metcal TipSaver™ Workstand, for Metcal Advanced™ and UltraFine™ Hand-pieces				
MX-W1CR Cradle for TipSaver™ Workstand, Advanced™ and UltraFine™ Hand-pieces, incl. kno					
MX-W4PT 2	Metcal TipSaver™ Workstand, for MX-PTZ Hand-piece				
MX-W4CR	Cradle for Metcal TipSaver™ Workstand, MX-PTZ Hand-piece, includes knobs				
MX-W5DS	Metcal TipSaver™ Workstand, for MX-DS1 Hand-piece				
MX-W5CR	Cradle for Metcal TipSaver™ Workstand, MX-DS1 Hand-piece, includes knobs				
WS1 3	Sleeper Soldering Workstand for MX-RM3E hand-piece				
WST	Talon Workstand for MX-TALON hand-piece				
AC-Y10 4	Yellow sponge, pack of 10				
AC-YS3-P	Yellow sponge, pack of 50				
AC-BP 5	Brass pad, pack of 10				
AC-BRUSH	Soft Brass Brush				
MX-CP1 7	Cartridge removal pad				
AC-CK2	Green Lead Free identification ring for STTC cartridges (pack of 50)				
AC-PTP1	Rubber tip cleaning pad insert for all MX workstands (pack of 1)				
AC-PTP3	Rubber tip cleaning pad insert for all MX workstands (pack of 3)				
AC-PTP10	Rubber tip cleaning pad insert for all MX workstands (pack of 10)				

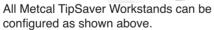
AC-PTP10 Rubber tip cleaning pad insert for all MX workstands (pack of 10)					
Accessories for MX-DS1 Desoldering Hand-piece					
MX-DCF1 Chamber Liners (pack of 15) and Filters (pack of 6)					
MX-DCF1L	Chamber Liners (pack of 40)				
MX-DCF1F	Filters (pack of 20)				
AC-TC 8	Desolder Tip Cleaner				
AC-CB1-P	Desolder Chamber Cleaning Brush (pack of 25)				
AC-CB2-P	Tube Cleaning Brush (pack of 6)				
MX-DSL2	Seal Cartridge				
MX-DSB	Swivel Connector				
MX-DLA	Desolder Gun Latch Adjustment (pack of 10)				
MX-DMK1	Maintenance Kit				
MX-DAH4	ESD air hose for MX-DS1 Desoldering Hand-piece				
MX-DSL1	Seal Chamber				
MX-DVC1	Venturi Cartridge				
MX-DAR1	Air Regulator and Filter				











1000	7



	UPGRADE KITS GUIDE: HAND-PIECE AND WORKSTAND							
PART	Hand-pieces				Workstands			
NUMBER	MX-H1-AV Metcal Advanced™	MX-H2-UF Metcal UltraFine™	MX-PTZ Precision Tweezers	MX-DS1 Desoldering	MX-W1AV	MX-W4PT	MX-W5DS	
MX-UK1	~				~			
MX-UK2		~			<b>~</b>			
MX-UK4			<b>~</b>			~		
MX-UK5				~			~	

MX-TALON-01 Upgrade kit is also available for the MX-500 Series. It includes the previous MX-TALON hand-piece and WST workstand (as shown right). The TALON hand-piece is for use with TATC cartridges only.









# MX Series Specifications Soldering, Desoldering & Rework Systems



#### **MX-5200**

Ambient Operating Temperature	10 - 40°C
Maximum Enclosure Temperature	55°C
Input Line Voltage	100 - 240 VAC, grounded circuit
Input Line Frequency	50/60 Hz
Rated Power Consumption	125W
Output Power	Single mode: 80 Watts max. per channel *
	Dual Mode: 80 Watts shared dynamically *
Output Frequency	13.56 MHz *
Power Supply Dimensions w x d x h	12.1 cm (4.8") x 13.0 cm (5.1") x 23.5 cm (9.3")
Certification / Marking	cTUVus, CE
Tip-to-Ground Potential	<2mV
Tip-to-Ground Resistance	<2 ohms
Idle Temperature Stability	± 1.1°C in still air
Hand-piece Cable Length	L=182 cm (72"), burn proof, ESD safe
Hand-piece Connector	F connector
Weight of the power supply	7.4 lbs (3.35 kg)

<sup>\*</sup> RF SmartHeat Technology provides greater power. More details at www.metcal.com/smartheat

#### **MX-500**

Ambient Operating Temperature	10 - 40°C
Maximum Enclosure Temperature	55°C
Input Line Voltage	100 - 240 VAC, grounded circuit
Input Line Frequency	50/60 Hz
Rated Power Consumption	70 W
Output Power	40 Watts max. RF SmartHeat Power *
Output Frequency	13.56 MHz *
Power Supply Dimensions w x d x h	12.1 cm (4.8") x 12.1 cm (4.8") x 2.2 cm (8.8")
Certification / Marking	cNRTLus, CE
Tip-to-Ground Potential	<2mV
Tip-to-Ground Resistance	<2 ohms
Idle Temperature Stability	± 1.1°C in still air
Hand-piece Cable Length	L=182 cm (72"), burn proof, ESD safe
Hand-piece Connector	F connector
Weight of the power supply	5.85 lbs (2.65 kg)
* DE Consuttlest Technology provide	a greater never Mare details at your material com/amorthoot

<sup>\*</sup> RF SmartHeat Technology provides greater power. More details at www.metcal.com/smartheat



#### **-**

# **STTC Soldering Cartridges**

	STTC SOLDERING CARTRIDGES	Compatible with: MX-500, MX-5	5000	and MX-5200 Systems / MX-RM3E	and MX-H1-AV hand-pieces												
, II 3 E L	0.04" 1.0mm	STTC-125P STTC- <b>8</b> 25P	CHISEL	0.10" — 0.24"   6.0mm   0.25mm — 0.10" — 0.24"   0.24"	STTC-136P STTC- <b>8</b> 36P												
<i>)</i>	9.1mm 1.0mm	STTC- <b>5</b> 25 STTC- <b>0</b> 25 STTC- <b>1</b> 25 STTC- <b>8</b> 25		.10" 9.9mm 12.5mm	STTC- <b>5</b> 36 STTC- <b>0</b> 36 STTC- <b>1</b> 36 STTC- <b>8</b> 36												
	0.055° 1.4mm	STTC-138P STTC- <b>8</b> 38P		.12" 4.8mm	STTC- <b>5</b> 13 STTC- <b>0</b> 13 STTC- <b>1</b> 13 STTC- <b>8</b> 13												
	9.9mm 1.5mm	STTC- <b>5</b> 38 STTC- <b>0</b> 38 STTC- <b>1</b> 38 STTC- <b>8</b> 38		.04* 21.6mm	STTC-020 STTC-120 STTC-820												
	1.5mm 11.9mm	STTC- <b>5</b> 99 STTC- <b>0</b> 99 STTC- <b>1</b> 99 STTC- <b>8</b> 99		7.6mm 7.6mm	STTC-517 STTC-017 STTC-117 STTC-817												
	0.24° 6.0mm 1.8mm	STTC-137P STTC- <b>8</b> 37P														11.4mm	STTC- <b>5</b> 65 STTC- <b>0</b> 65 STTC- <b>1</b> 65 STTC- <b>8</b> 65
	9.9mm 1.78mm	STTC- <b>5</b> 37 STTC- <b>0</b> 37 STTC- <b>1</b> 37 STTC- <b>8</b> 37	ONICAL	.01" .52" .25mm 13.2mm	STTC-590 STTC-090 STTC-190 STTC- <b>8</b> 90												
	.07 <u>†</u> 1.78mm 39° → 9.9mm →	STTC- <b>5</b> 98 STTC- <b>0</b> 98 STTC- <b>1</b> 98 STTC- <b>8</b> 98	O	0.4mm 31° +-7.9mm-+	STTC- <b>5</b> 26 STTC- <b>0</b> 26 STTC- <b>1</b> 26 STTC- <b>8</b> 26												
	.07" 16.0mm	STTC- <b>5</b> 42 STTC- <b>0</b> 42 STTC- <b>1</b> 42 STTC- <b>8</b> 42		016" 8.4mm	STTC-522 STTC-022 STTC-122 STTC-822												
	19° 4.7mm 1 08° 1 2.03mm	STTC- <b>5</b> 14 STTC- <b>0</b> 14 STTC- <b>1</b> 14		0.016" 0.34" - 8.5mm	STTC-145P STTC-845P												

5 = 500 Series and 0 = 600 Series for temperature sensitive applications - 1 = 700 Series for most standard applications. 8 = 800 Series for Ceramic and high thermal demand applications.





# **STTC Soldering Cartridges**

	1988 ·
STTC SOLDERING CARTRIDGES	Compatible with: MX-500, MX-50
.016" 13.7mm	STTC- <b>5</b> 06 STTC- <b>0</b> 06 STTC- <b>1</b> 06 STTC- <b>8</b> 06
.016" 14.7mm	STTC- <b>5</b> 45 STTC- <b>0</b> 45 STTC- <b>1</b> 45 STTC- <b>8</b> 45
0.4mm 0.4mm 16.0mm	STTC- <b>5</b> 40 STTC- <b>0</b> 40 STTC- <b>1</b> 40 STTC- <b>8</b> 40
.02" 1 4.6mm	STTC- <b>5</b> 11 STTC- <b>0</b> 11 STTC- <b>1</b> 11
.02" 4.8mm	STTC- <b>5</b> 16 STTC- <b>0</b> 16 STTC- <b>1</b> 16 STTC- <b>8</b> 16
0.5mm .57" .14.5mm	STTC- <b>5</b> 44 STTC- <b>0</b> 44 STTC- <b>1</b> 44 STTC- <b>8</b> 44
.02"   15.2mm   15.2mm	STTC- <b>5</b> 43 STTC- <b>0</b> 43 STTC- <b>1</b> 43 STTC- <b>8</b> 43
0.25° 6.5mm 1.0mm	STTC-101P STTC-801P
.04" 9.9mm	STTC- <b>5</b> 31 STTC- <b>0</b> 31 STTC- <b>1</b> 31
.04" 13.5mm	STTC- <b>5</b> 01 STTC- <b>0</b> 01 STTC- <b>1</b> 01

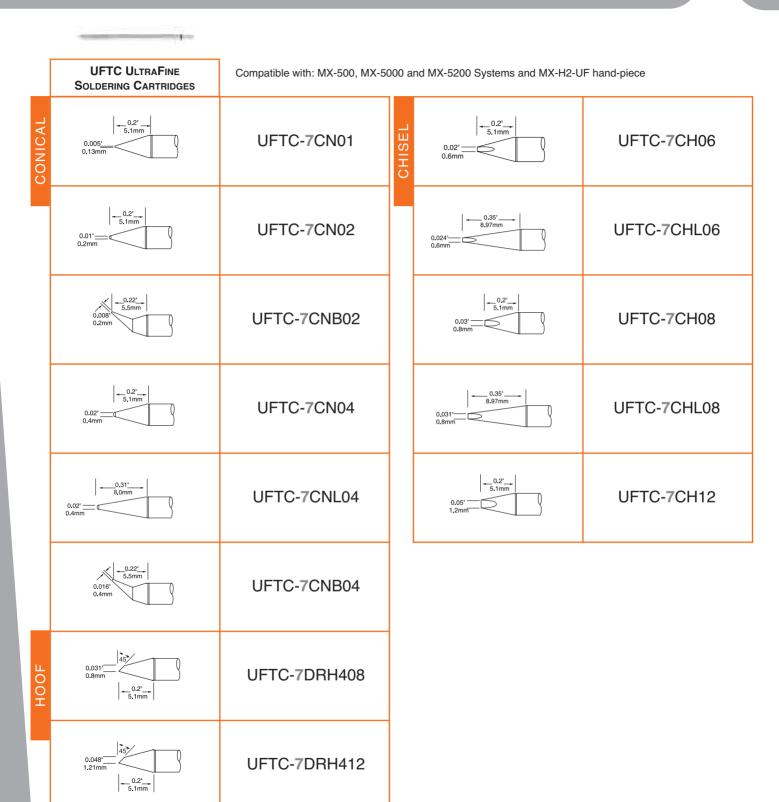
5000 a	and MX-5200 Systems / MX-RM3E a	and MX-H1-AV hand-pieces
CONICAL	.66" 16.7mm	STTC- <b>5</b> 07 STTC- <b>0</b> 07 STTC-107
	1.3mm	STTC-541 STTC-041 STTC-141 STTC-841
BEVEL	05° 00° 14.2mm	STTC-546 STTC-046 STTC-146 STTC-846
	0.25° 6.4mm 0.07° 1.78mm	STTC-147P STTC- <b>8</b> 47P
	1.78mm 39" 1.78mm 9.9mm	STTC- <b>5</b> 35 STTC- <b>0</b> 35 STTC-135
	.07" 11.7mm 1.78mm 30°	STTC- <b>5</b> 05 STTC- <b>0</b> 05 STTC-105
	1.78mm .56" .14.2mm	STTC-547 STTC-047 STTC-147 STTC-847

5 = 500 Series and 0 = 600 Series for temperature sensitive applications - 1 = 700 Series for most standard applications. 8 = 800 Series for Ceramic and high thermal demand applications.





## **UFTC UltraFine Soldering Cartridges**



7 = 700 Series for most standard applications





## **SMTC Rework Cartridges**

SMTC REWORK CARTRIDGES

Compatible with: MX-500, MX-5000 and MX-5200 Systems / MX-RM3E and MX-H1-AV hand-pieces
All dimensions shown are in mm (inches)

A D B SMT TYPE

SMTC-505
SMTC-005
SMTC-105
SMTC-



	Α	D	В	SMT TYPE
SMTC-505 SMTC-005 SMTC-105	1.7 (.068)	1.27 (.05)	2.5 (.10)	SOT-32
SMTC-596 SMTC-096 SMTC-196	1.78 (.070)	1.02 (.040)	1.02 (.040)	Chip 0402, 0603
SMTC-588 SMTC-088 SMTC-188	2.03 (.080)	1.52 (.60)	1.27 (.050)	Chip 0402, 0603, 0805
SMTC-501 SMTC-001 SMTC-101	2.3 (.090)	1.8 (.070)	1.3 (.050)	Chip 0805
SMTC-502 SMTC-002 SMTC-102	3.6 (.14)	1.8 (.07)	1.5 (.06)	Chip 1206,1210
SMTC-132	3.81 (.150)	2.54 (.10)	2.41 (.095)	Chip Box B EIA SOPM-3528
SMTC-536 SMTC-036 SMTC-136	4.8 (.190)	4.06 (.16)	2.8 (.110)	Chip Box B EIA SOPM-4532
SMTC-503 SMTC-003 SMTC-103	4.83 (.190)	1.91 (.075)	2.03 (.080)	Chip 1812

		Α	A2	D	В	SMT TYPE
→ D +	SMTC-004 SMTC-104		5.08 (.20)	2.3 (.90)	4.32 (.17)	SOIC-8
A A2	SMTC-006 SMTC-106		5.08 (.20)	2.3 (.90)	10.16 (.40)	SOIC-14, 16
	SMTC-0142 SMTC-1142					SOIC-14
В	SMTC-047 SMTC-147					DPAC
	SMTC-126	8.64 (.340)	8.0 (.315)		18.8 (.740)	SOJ-28, SOM-32
	SMTC-007 SMTC-107				18.3 (.720)	SOIC-28
	SMTC-009 SMTC-109				15.75 (.620)	SOIC-24
	SMTC-010 SMTC-110		9.53 (.375)		13.20 (.520)	SOIC-20
	SMTC-040 SMTC-140					SOJ-40, SOM-32

5 = 500 Series & 0 = 600 Series for temperature sensitive applications. 1 = 700 Series for most standard applications.





# **SMTC Rework Cartridges**



	SMTC REWORK CARTRIDGES  Compatible with: MX-500, MX-50 and MX-H1-AV hand-pieces. All d													
			Α	A2	D	В	B2	SMT TYPE					Α	BLADE TYPE
		SMTC-0121 SMTC-1121	8.38 (.330)	8.38 (.330)	2.54 (.100)	8.38 (.330)	8.38 (.330)	SQFP 48 (EIJA)	ш	±	SMTC-0		5mm (.20")	Short
A	<sub>D</sub>	SMTC-0112 SMTC-1112	10.16 (.400)	9.14 (.360)	3.80 (.150)	10.16 (.400)	9.14 (.360)	PLCC 20		0.20" [5mm]			(.20 )	
QUAD	A A2	SMTC-0120 SMTC-1120 SMTC-1159	11.18 (.440) 12.19	11.18 (.440) 11.18	2.54 (.100) 2.79	11.18 (.440) 13.21	11.18 (.440) 12.19	SQFP 64 (EIJA) TQFP 44	BLAD	1 de la constant de l	SMTC-5 SMTC-0 SMTC-1 SMTC-8	60 60	10mm (.40")	Long
		SMTC-013 SMTC-113	(.480) 12.70 (.500)	(.440) 11.56 (.455)	(.110) 3.80 (.150)	(.520) 12.70 (.500)	(.480) 11.56 (.455)	PLCC 28			SMTC-50 SMTC-10 SMTC-10	61 61	15.75mm (.62")	Long
		SMTC-116	12.70 (.500) 13.34	11.43 (.450) 12.32	3.80 (.150) 2.79	15.24 (.600) 13.34	13.97 (.550) 12.32	PLCC 32		0.50° (1.6mm)	SMTC-8	61	(.02)	
	, в ,	SMTC-1132 SMTC-0118	(.525)	(.485)	(.110)	(.525)	(.485)	TQFP 80 VQFP 100			SMTC-0	62	22mm (.86")	Long
	B2	SMTC-1118 SMTC-043	(.610) 16.51	(.570) 16.51	(.110)	(.610) 22.48	(.570) 22.48	(EIJA) QFP 100			SMTC-8		Α	BLADE TYPE
		SMTC-143	(.650)	(.650)	(.130)	(.885)	(.885)	Rectangular		1.5° (2.5mm)	SMTC-0BL SMTC-1BL		5mm	Short
		SMTC-014 SMTC-114	17.78 (.700)	16.76 (.660)	3.80 (.150)	17.78 (.700)	16.76 (.660)	PLCC 44			SMTC-1BL SMTC-8BL SMTC-0BL	.050	(.20")	Short
		SMTC-117	20.32 (.800)	19.30 (.760)	3.80 (.150)	20.32 (.800)	19.30 (.760)	PLCC 52			SMTC-1BL SMTC-8BL	100	10mm (.40")	Short
		SMTC-118	25.27 (.995) 26.42	19.30 (.760) 26.42	3.80 (.150) 3.30	25.27 (.995) 26.42	19.30 (.760) 26.42	PLCC 68 QFP 100			SMTC-0BL SMTC-1BL SMTC-8BL	150	15mm (.59")	Short
	<b>►</b> 60°	SMTC-144	(1.040)		(.130)	(1.040) SMTC-	(1.040)	Square		1.34* [3.000]	SMTC-0BL SMTC-1BL SMTC-8BL	.250 .250	25mm (1.0")	Long
00F	.45' 11.43mi				5	SMTC- SMTC- SMTC-	1175			<u>        </u>	SMTC-0BL SMTC-1BL SMTC-8BL	.350 .350	35mm (1.38")	Long
I	.045" .65"				9	SMTC- SMTC- SMTC- SMTC-	0174 1174		ONICAL	30° / 51mm			SMTC- SMTC- SMTC-	0172 1172
İ	.06" 30°	/			5	SMTC-	<b>5</b> 167		8 C(				SMTC-	8172
	.6 1.52mm 16.5	5" <b>—</b>				SMTC- SMTC-			OOK 8	.03" .76mm		SMTC-5171 SMTC-0171 SMTC-1171		0171
	.08"   60°					SMTC-			Ξ	16.51mm	•	SMTC-8171		
	2.03mm60 15.24	mm				SMTC- SMTC-			ш	.19" 4.83mm			SMTC- SMTC-	
	0.10	Simm (			5	SMTC- SMTC- SMTC-	1183		KNIF	2.03mm .65" 16.51mi			SMTC-	1161
	.12" 60°	-02.50mi		SMTC-0170 SMTC-1170			4.83mm 45° 23° 5.84mm 16.51mm			SMTC- SMTC-	1173			
	.13" 770 17.78 3.3mm				9	SMTC- SMTC- SMTC-	0147 1147			0.20° 5.0mm	3		STTC-1 STTC-8	

5 = 500 Series & 0 = 600 Series for temperature sensitive applications. 1 = 700 Series for most standard applications. 8 = 800 Series for Ceramic and high thermal demand applications.





# PTTC Tweezer Cartridges TATC Talon Cartridges

Compatible with: MX-5000 and MX-5200 Systems and MX-PTZ **PTTC TWEEZER CARTRIDGES** Precision Tweezers hand-piece **PTTC-601** 0.90" 23mm PTTC-701 PTTC-801 0.56" -PTTC-701B 0.016 PTTC-801B PTTC-602 PTTC-702 PTTC-802 PTTC-603 PTTC-703 PTTC-803 PTTC-608B PTTC-708B PTTC-808B PTTC-604 PTTC-704 PTTC-804 PTTC-605 PTTC-705 PTTC-805 PTTC-606 PTTC-706 PTTC-806 **PTTC-607** PTTC-707 PTTC-807

TATC TALON CARTRIDGES	Compatible with: MX-500 Systems and MX-Talon hand-piece
02* 0.5mm 013* 0.35mm	TATC-609
12.45mm 12.45mm 0.5mm 0.47r 1.2mm	TATC-601
.05" 1.27mm	TATC-608
2.54mm 40°	TATC-602
0.76mm 40° 10mm	TATC-605
0.5° 1.27mm 15.75mm	TATC-603
.05° 1.27mm 20.57mm 33° 20.57mm	TATC-604
0.76mm 1.1° 0.76mm 27.94mm	TATC-606

6 = 600 Series for temperature sensitive applications. 7 = 700 Series for most standard applications. 8 = 800 Series for Ceramic and high thermal demand applications.





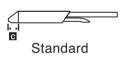
## **STDC Desolder Cartridges**

Compatible with: MX-500 MX-5000 and MX-5200 Systems, MX-DS1 Desoldering hand-piece All dimensions shown are in mm (inches)

STDC DESOLDER CARTRIDGES

A B C







Long Reach

	Α	В	С	TYPE
STDC-102 STDC-802	0.64 (.025)	1.40 (.055)	11.43 (.45)	Standard
STDC-103 STDC-803	0.76 (.029)	1.68 (.066)	11.17 (.44)	Standard
STDC-104 STDC-804	1.02 (.04)	1.78 (.07)	10.92 (.43)	Standard
STDC-105 STDC-805	1.27 (.05)	2.03 (.08)	10.66 (.42)	Standard
STDC-106 STDC-806	1.52 (.06)	2.29 (.09)	10.41 (.41)	Standard
STDC-107 STDC-807	2.41 (.09)	3.18 (.12)	9.14 (.36)	Standard
STDC-703L STDC-803L	0.76 (.03)	1.68 (.06)	21.33 (.84)	Long Reach
STDC-704L STDC-804L	1.02 (.04)	1.79 (.07)	21.08 (.83)	Long Reach
STDC-705L STDC-805L	1.27 (.05)	2.03 (.08)	20.82 (.82)	Long Reach

1 = 700 Series (standard length) and 7 = 700 Series (long reach) for most standard applications. 8 = 800 Series for Ceramic and high thermal demand applications.

#### **-**

# **SSC Soldering Cartridges**

	SSC SOLDERING CARTRIDGES	-	sion		SP200 System and new MFR-1160 & tems with MFR-H6-SSC Hand-piece
TISEL	9.1mm	SSC-671A SSC-771A	ONICAL	.01" .52" .25mm - 13.2mm -	SSC- <b>6</b> 90A SSC- <b>7</b> 90A
: - -	11mm 11mm	SSC-625A SSC-725A	00	.016° 19mm 10.4mm	SSC-645A SSC-745A
	.05° 10mm 1	SSC-638A SSC-738A		02" 11.4mm	SSC-622A SSC-722A
	1.78mm	SSC- <b>6</b> 37A SSC- <b>7</b> 37A		0.51mm 45° — 11.4mm	SSC- <b>6</b> 26A SSC- <b>7</b> 26A
	9.9mm 1.78mm	SSC- <b>6</b> 72A SSC- <b>7</b> 72A		.51mm .73* 	SSC- <b>6</b> 54A SSC- <b>7</b> 54A
	.63"   16mm   1.78mm	SSC-642A SSC-742A		15.2mm	SSC- <b>6</b> 01A SSC- <b>7</b> 01A
	1.78mm65°	SSC-670A SSC-770A		055° 1.4mm .590° 15mm	SSC- <b>6</b> 74A SSC- <b>7</b> 74A
	9.9mm 2.5mm	SSC-636A SSC-736A	HOOF	.05"   .70"   .7	SSC- <b>6</b> 67A SSC- <b>7</b> 67A
	3.3mm 13.3mm	SSC-613A SSC-713A		.016° 17.8mm	SSC- <b>6</b> 39A SSC- <b>7</b> 39A
	3.0mm 65° 16.5mm	SSC- <b>6</b> 46A SSC- <b>7</b> 46A	KNIFE	4.5mm 450 4.5mm 0.5mm	SSC- <b>6</b> 61A SSC- <b>7</b> 61A
	5.3mm 	SSC- <b>6</b> 17A SSC- <b>7</b> 17A		4.5mm 45° 45° 45° 45° 45° 45° 45° 45° 45° 45°	SSC- <b>6</b> 73A SSC- <b>7</b> 73A
BEVEL	.56"	SSC- <b>6</b> 47A SSC- <b>7</b> 47A			

6 = 600 Series for temperature sensitive applications - 7 = 700 Series for most standard applications.



#### <del>-</del>

### **MFR-2200 Series Dual Output**

**Simultaneous Soldering & Rework Systems** 



The MFR-2200 Series features dual output capability allowing users to select operation of one hand-piece or two hand-pieces **simultaneously**.

The MFR-2200 Systems below offer a choice of three hand-pieces, however two additional hand-pieces including the desoldering option are also available as upgrade kits (see pages 21 & 23).



Systems	MFR-PS2200 Power Supply	MFR-H1-SC2 Soldering Cartridge Hand-piece	MFR-H2-ST2 Soldering Tip Hand-piece	MFR-H4-TW Tweezer Hand-piece	WS1 Universal Soldering Workstand	MFR-WSPT Tweezer Workstand
Picture Reference		1	2	3		
MFR-2210	1	1			1	
MFR-2220	1		1		1	
MFR-2240	1			1		1
MFR-2211	1	2			2	
MFR-2222	1		2		2	
MFR-2241	1	1		1	1	1

### **NEW STYLE MFR Tip** and Cartridge Hand-pieces.



Slimmer grip for added comfort and handling.













### MFR-1100 Series Single Output

Soldering & Rework Systems



The MFR-1100 Single Output Series is designed to minimize your training investment, maximize application solutions and increase productivity.

This Series is compact and **versatile** and can be used with either a soldering tip, cartridge or tweezers hand-piece. A shop air desoldering option is also available as an upgrade kit (see pages 21 & 23).




Systems	MFR-PS1100 Power Supply	MFR-H1-SC2 Soldering Cartridge Hand-piece	MFR-H2-ST2 Soldering Tip Hand-piece	MFR-H4-TW Tweezer Hand-piece	MFR-H6-SSC SSC Cartridge Hand-piece	WS1 Soldering Workstand	MFR-WSPT Tweezer Workstand	WS2 Soldering Workstand
Picture Reference		1	2	3	4	5		6
MFR-1110	1	1				1		
MFR-1120	1		1			1		
MFR-1140	1			1			1	
MFR-1160	1				1			1
MFR-1161	1	1			1	1		1

Note: The MFR-1160 replaces the Metcal SP200 Soldering System. The MFR-H6-SSC hand-piece accepts the same SSC cartridges.











### MFR-1100 & MFR-2200 Series

#### **Soldering & Rework Systems**



MFR-2200 and MFR-1100 series



MFR-2200, MFR-1100 and MFR-1300 series (shown on page 14)

#### **Key Features & Benefits**

- SmartHeat® Technology provides exceptional power for high thermal demand applications
- Single or Dual simultaneous outputs allow for single or dual hand-piece use
- ▶ Five hand-pieces available for increased application solutions for soldering, desoldering (upgrade kit) and rework on one system
- Each hand-piece has a comprehensive range of cartridges or tips for maximum flexibility
- Ergonomic hand-pieces for operator safety and comfort

#### Other Accessories Available:

MFR-CA3	Coil Assembly for Tip Hand-piece (MFR-H2-ST2)
WS1G	Auto-sleep Workstand, Green
MFR-PM70	Power Meter
AC-CP2	Cartridge / Tip Removal Pad
AC-BP	Brass Pad (for Workstand) - Pack of 10

#### **Technical Specifications**

Power Supply	MFR-1100	MFR-2200
Ambient Operating Temperature	10 - 40°C (50°F - 104°F)	10 - 40°C (50°F - 104°F)
Maximum Enclosure Temperature	55°C (131°F)	55°C (131°F)
Input Line Voltage	100 - 240 VAC	100 - 240 VAC
Power Consumption	70 Watts maximum	130 Watts maximum
Input Line Frequency	50/60 Hz grounded circuit *	50/60 Hz grounded circuit *
Output Power	60 Watts at 22°C *	60 Watts at 22°C per output (2 outputs)*
Output Frequency	450 KHz	450 KHz
Power Cord (3-wire)	183 cm 18/3 SJT	183 cm 18/3 SJT
Dimensions (approx.) W x D x H	90mm (3.5") x 142mm (5.6")	170mm (7") x 200mm (8")
	x 197mm (7.8")	x 152.5mm (6")
Weight	2.3kg (5.05 lbs)	2.97 kg ( 6.55 lbs)
Surface Resistivity	10 <sup>5</sup> -10 <sup>9</sup> Ohms	10 <sup>5</sup> -10 <sup>9</sup> Ohms
Certification / Marking	cTUVus, CE	cTUVus, CE

#### **Soldering Handle and Coil Assembly**

Tip-to-Ground Potential	<2 mV RMS	< 2 mV RMS
Tip-to-Ground Resistance	<2 ohms	<2 ohms
Idle Temperature Repeatability	± 1.1°C (2°F) in still air	± 1.1°C (2°F) in still air
Handle Cord Assembly Length	122 cm - burn proof, ESD safe	122 cm – burn proof, ESD safe
Connector	8-pin circular DIN	8-pin circular DIN
Workstand W x D x H	100 mm (4") x 200 mm (8")	100 mm (4") x 200 mm (8")
	x 100 mm (4")	x 100 mm (4")
Workstand Weight	0.69 kg (1.51 lbs)	0.69 kg (1.51 lbs)

<sup>\*</sup> RF SmartHeat Technology provides greater power. More details at www.metcal.com/smartheat

# MFR-1150 Single Output Soldering & Desoldering Systems with Venturi

The MFR-1150 Desolder System with Venturi Workstand provides a compact and easy shop air option.

#### **Key Features & Benefits**

- Venturi workstand
- ▶ 2 in 1 Desolder hand-piece (Pistol or Pencil)
- MFR-H5-DS & MFR-WSDSX are compatible for use with all MFR systems (available under MFR-UK5 upgrade kit)
- Uses DxP desolder cartridges and replaceable coil assembly (MFR-HDCA)

Part No.	Description
MFR-1150	Complete System
Includes:	
MFR-PS1100	Power Supply
MFR-H5-DS	Desolder hand-piece
MFR-WSDSX	Workstand with venturi box for desolder hand-piece
MFR-FTKIT	Fittings and air hose kit
AC-TC	Desolder tip cleaner tool







	MFR-PS1100 Power Supply
Input Line Voltage	100-240 VAC
Power Consumption	65 Watts max.
Input Line Frequency	50/60Hz *
Output Power	60 Watts Max *
Output Frequency	450 KHz
Dimensions W x D x H	90mm x 200mm x 152.5mm (3.5" x 8" x 6")

\* RF SmartHeat Technology provides greater power. More details at www.metcal.com/smartheat

	ACO	Constant of
		-
-	-	

Collection chamber replacement

MFR-1150 System
+/- 1.1°C (2°F) in still air
10 - 40°C (50 - 104°F)
55°C (131°F)
<2mV
<2 Ohms
10 <sup>5</sup> – 10 <sup>9</sup> Ohm
cTUVus, CE



Remove grip for Pencil config.

MER-H5-DS Decolder Hand-niece



MFR-UK5 Upgrade Kit Compatible with all MFR **Series Power Supplies** 

	WIFN-H3-D3 Desolder Harid-piece
Power Cord (3-wire)	183cm (72")
Solder Hand-piece cable length	152 cm (60"), burn proof, ESD safe
Hand piece connector	8 pin power connector
	MFR-WSDSX Workstand
Input voltage	24V
Intput power	15W
Workstand dimensions	100mm x 200mm x 140mm (4" x 8" x 5.5")
Noise level	< 55 dB
Recommended Air pressure input	550kPa (80PSI) - Shop air only
Vacuum suction force	0.85 bar (25" Hg)

#### -

### MFR-1300 Dual Switchable Output

#### **Soldering & Desoldering Systems with Internal Air**

The MFR-1300 Desoldering and Rework System features a innovative desoldering hand-piece and a power supply with an **internal pump** providing 0.7 bar of vacuum suction force making through-hole desoldering easy.

#### **Key Features & Benefits**

- Self-contained powerful vacuum pump
- ▶ 2 in 1 ergonomic and flexible hand-piece
- Recyclable collection chamber with increased capacity
- Quick and easy change collection chamber
- Dual switchable output
- Powered by Smartheat® Technology
- Compatible with previous MFR Desolder range

Part No.	Description
MFR-1350	Desolder System with Internal Pump*
MFR-1351	Solder / Desolder System with Internal Pump**
Includes:	
MFR-PS1300	Power Supply
MFR-H5-DS	Desolder hand-piece*
MFR-H1-SC2	Solder Cartridge hand-piece*
MFR-WSDSU	Workstand for Desolder hand-piece*
WS1	Workstand for Solder hand-piece*





#### **Technical Specifications**

	MFR-1350/51
Input Line Voltage	100-240 VAC
Input Line Frequency	50/60Hz
Power Consumption	110 Watts max. (Power Supply MFR-PS1300)
Output Power	60 Watts Max *
Output Frequency	450 KHz *
Idle Tip temperature stability	+/- 1.1°C (2°F) in still air
Ambient Operating Temperature	10 - 40°C (50 - 104°F)
Maximum Enclosure Temperature	55°C (131°F)
Noise level	< 55 dB
Vacuum suction force	0.7 bar (21in Hg at Vacuum pump at sea level)
Power Cord (3-wire)	183cm (72")
Desolder Hand-piece cable length	152 cm (60"), burn proof, ESD safe
Solder Hand-piece cable length	122 cm (48"), burn proof, ESD safe
Hand piece connector	8 pin power connector
Tip to ground Potential	<2mV
Tip to ground resistance	<2 Ohms
Surface Resistivity	10 <sup>5</sup> – 10 <sup>9</sup> Ohms
Approvals	cTUVus, CE
Dimensions (approx.) W x D x H	170mm x 200mm x 152.5mm (7" x 8" x 6")
Workstand dimensions	100mm x 200mm x 100mm (4" x 8" x 4")
A	





Pencil



Pistol





# **Accessories and Spare Parts**For MFR and PS Series











Hand-pieces ar	nd replacement coils
PS-HC3	Soldering Handle with PS-CA3 Coil
1 3-1103	
DO HO	Assembly (PS-900)
PS-H3 1	Soldering Handle without Coil
	Assembly (PS-900)
PS-CA3 2	
	Hand-piece (PS-900)
MFR-H1-SC2 3	Cartridge Solder / Rework Hand-
	piece (MFR)
MFR-H2-ST2 4	Tip Solder Hand-piece (MFR)
MFR-CA3	Coil Assembly for MFR-H2-ST2
WII TI-OAG	Hand-piece (MFR)
MED HA TM -	Dragician Transport Hand piece
MFR-H4-TW 5	Precision Tweezer Hand-piece
	(MFR)
MFR-H6-SSC 6	SSC Cartridge Solder Hand-piece
	(MFR)
MFR-H5-DS 7	Desolder Hand-piece
MFR-HSREC	Cartridge Solder / Rework Hand-
	piece with long cord (1.83m / 6ft)
MFR-HSRLR 8	Cartridge Solder / Rework Hand-
WILLIAM TO THE TO	piece with long reach access
-	piece with long reach access
Workstands	
WS1	Universal Auto Sleep Workstand
WS2	Round Auto Sleep Workstand
14/00 110	Solder Workstand (PS-900)
MFR-WSPT 10	Non Sleeper Precision Tweezer
	Workstand
MFR-WSDSX 11	Venturi Workstand for Desolder
	Hand-piece
MFR-WSDSU	Non Sleeper Workstand for
	Desolder Hand-piece
WS1CB	Solder Rework Cradle Replacement
WSTCD	
	for WS1 Workstand
WS2CB	Solder Rework Cradle Replacement
	for WS2 Workstand
MFR-WSDSCB	Replacement cradle for all MFR
	Desolder Workstands
AC-PTP-1	Rubber tip cleaning pad insert* (1)
AC-PTP-3	Rubber tip cleaning pad insert* (3)
AC-PTP-10	Rubber tip cleaning pad insert* (10)
	* for all rectangular MFR workstands
Upgrade Kits	
MFR-UK1	Solder Cartridge Hand-piece
	(MFR-H1-SC2) and Workstand (WS1)
MFR-UK2	Solder Tip Hand-piece (MFR-H2-ST2)
WII IT OIL	and Workstand (WS1)
MEDILIZA	
MFR-UK4	Tweezer Cartridge Hand-piece (MFR-
	H4-DS) and Workstand (MFR-WSPT)
MFR-UK5	Desolder Hand-piece (MFR-H5-DS)
	and Workstand (MFR-WSDSX)
MFR-UK6	Solder Cartridge Hand-piece (MFR-H6-

	Assembly (PS-900)
PS-CA3	2 Coil Assembly for PS-HC3 / PS-H3
	Hand-piece (PS-900)
MFR-H1-SC2	3 Cartridge Solder / Rework Hand-
	piece (MFR)
MFR-H2-ST2	4 Tip Solder Hand-piece (MFR)
MFR-CA3	Coil Assembly for MFR-H2-ST2
	Hand-piece (MFR)
MFR-H4-TW	5 Precision Tweezer Hand-piece
	(MFR)
MFR-H6-SSC	6 SSC Cartridge Solder Hand-piece
	(MFR)
MFR-H5-DS	7 Desolder Hand-piece
MFR-HSREC	Cartridge Solder / Rework Hand-
	piece with long cord (1.83m / 6ft)
MFR-HSRLR 8	Cartridge Solder / Rework Hand-
	piece with long reach access
Workstands	-
WS1	Universal Auto Sleep Workstand
WS2	Round Auto Sleep Workstand
	9 Solder Workstand (PS-900)
MFR-WSPT	Non Sleeper Precision Tweezer
	Workstand
MFR-WSDSX	
	Hand-piece
MFR-WSDSU	Non Sleeper Workstand for
	Desolder Hand-piece
WS1CB	Solder Rework Cradle Replacement
	for WS1 Workstand
WS2CB	Solder Rework Cradle Replacement
	for WS2 Workstand
MFR-WSDSCB	Replacement cradle for all MFR
	Desolder Workstands
AC-PTP-1	Rubber tip cleaning pad insert* (1)
AC-PTP-3	Rubber tip cleaning pad insert* (3)
AC-PTP-10	Rubber tip cleaning pad insert* (10)
	* for all rectangular MFR workstands
Upgrade Kits	an rotaligatal in it wondands
MFR-UK1	Solder Cartridge Hand-piece
WILL OLK I	(MFR-H1-SC2) and Workstand (WS1)
MFR-UK2	Solder Tip Hand-piece (MFR-H2-ST2)
IVII T-UNZ	
MED LIVA	and Workstand (WS1)
MFR-UK4	Tweezer Cartridge Hand-piece (MFR-
MED III	H4-DS) and Workstand (MFR-WSPT)
MFR-UK5	Desolder Hand-piece (MFR-H5-DS)
	and Workstand (MFR-WSDSX)
MFR-UK6	Solder Cartridge Hand-piece (MFR-H6-
	SSC) and Workstand (MFR-WS2)
MFR-H5-DS-C	Desolder Hand-piece (MFR-H5-DS)
	and Workstand cradle (MFR-WSDSCB)
	· ,

Lead-Free Proc	ess Identification
WS1G 12	Green Universal Auto Sleep
	Workstand
WS2G	Green Solder Workstand (PS-900)
WS1CG	Green Solder Rework Cradle
	Replacement for WS1 Workstand
WS2CG	Green Solder Rework Cradle
	Replacement for WS2 Workstand
AC-CK1 13	Green Identification Ring for OKi
	Cartridges (Pack of 50)
AC-CK3	Green Identification Ring for SSC
	Cartridges (Pack of 50)
AC-CK4 14	Green Identification Ring for OKi
	Tips (Pack of 50)

Miscellaneous Accessories	
AC-BRUSH	15 Soft Brass Brush
AC-CP2	Cartridge and Tip Removal Pad
AC-FX1	16 Fume Extraction Kit
AC-IK	Interlocking / Mounting Kit
MFR-PM70	Power Meter for MFR Series
PS-PM900	Power Meter for PS-900
AC-Y10	Yellow Sponge for WS1 Workstand
	(Pack of 10)
AC-YS4	Yellow Sponge Round for WS2
	Workstand (Pack of 10)
AC-BP	Brass Pad (Pack of 10)

Desoldering Accessories		
MFR-DC10 1	7 Disposable Collection Chamber for	
	MFR-H5-DS (pack of 10)	
MFR-DC100	Disposable Collection Chamber for	
	MFR-H5-DS (pack of 100)	
MFR-HDCA	18 Coil Assembly for MFR Desolder	
	Hand-piece	
MFR-PG	Replacement Pistol grip for	
	MFR-H5-DS Hand-piece	
AC-SK1	Seal Kit Collection Chamber	
	(pack of 2)	
AC-VP	Vacuum Port	
AC-VL	ESD Air Hose	
AC-VPF	Vacuum Port Filter (pack of 5)	
LM-PS	Power supply for MFR-WSDSX	
	with multi plug adapters	
AC-TC	Desoldering Tip Cleaner Tool	











### **PS-900 Production Soldering**



The PS-900 provides power and exceptional SmartHeat thermal control in a **small benchtop footprint**.

#### **Key Features & Benefits**

- ▶ SmartHeat® temperature control
- ▶ Ergonomic, lightweight handle
- Rugged cast aluminum housing
- Added plating thickness to tips
- Low cost, quick-change heater coil





Part No.	Description
PS-900	Complete System
Includes:	
PS-PW900 1	Power Supply
PS-HC3 2	Hand-piece (PS-H3) and Coil Assembly (PS-CA3)
WS2-NS 3	Workstand, Black
SFV-CH15A 6	Economical and Affordable Chisel Solder Tip 1.5mm (.06")
Other Accesso	ries Available:
PS-H3 4	Hand-piece only, NO PS-CA3 Coil Assembly
PS-CA3 5	Coil Assembly for SxV Soldering Tips and CxV Blade Tips ONLY
WS2	Auto-sleep Workstand, Black
WS2G	Auto-sleep Workstand, Green
AC-CP2	Tip Removal Pad









#### ONLY AVAILABLE ON PS-900 SYSTEM AND FOR USE WITH PHT TIPS

PS-CA1	7	Coil Assembly for PHT Soldering Tips ONLY
PS-HC1		Hand-piece (PS-H3) and Coil Assembly (PS-CA1)
PS-H3	8	Hand-piece only, NO PS-CA1 Coil Assembly



PHT
Light Load, Fine
Access Soldering Tips
Full range on page 28



24



### **PS-900 Production Soldering**

#### **Technical Specifications**

Power Supply	
Ambient Operating Temperature	10 - 40°C
Maximum Enclosure Temperature	65°C
Input Line Voltage	100 - 240 VAC
Power Consumption	90 Watts max.
Input Line Frequency	50/60 Hz *
Output Power	60 Watts max.*
Output Frequency	450 KHz
Power Cord (3-wire)	183 cm 18/3 SJT
Dimensions W x D x H	80 x 160 x 115 mm (3.1" x 6.3" x 4.5")

<sup>\*</sup> RF SmartHeat Technology provides greater power. More details at www.metcal.com/smartheat



Tip Soldering Hand-Piece with PS-CA3 Coil Assembly

Soldering Handle and Coil Assembly

boldoning namalo and boli Accombly				
Tip-to-Ground Potential	< 2 mV			
Tip-to-Ground Resistance	< 2 ohms			
Idle Temperature Repeatability	± 1.1°C in still air			
Handle Cord Assembly Length	122 cm – burn proof, ESD safe			
Connector	3-pin power connector			
Overall length (with tip)	230 mm (9.06") with standard tips			
Grip diameter	13 mm (0.51")			
Tip to grip	58 mm (2.28")			
Tip shaft diameter	8.0 mm (0.31")			
Tip length	82 mm (3.23") to 93 mm (3.66") (typical)			
Workstand W x D x H	105 x 175 x 90 mm (4.1" x 6.9" x 3.5")			

#### PS-900-Solar


Part No. PS-900-Solar



#### **Key Features & Benefits**

- Superior photo voltaic tabbing and buss soldering
- ▶ SmartHeat reduces thermal stress on solar cells
- Reduces the likelihood of micro-cracking
- Produces a controlled, high quality solder joint
- Calibration-free system
- Specially designed STV-DRH440A hoof tip for high performance





STV-DRH440A Hoof Tip 4mm (.157")

includes
PS-PW900 Power Supply, PS-900-PC9 Hand-piece
with long cord (274cm / 9ft) & PS-CA3 Coil Assembly,
STV-DRH440A soldering tip, WS2-NS Workstand,
AC-CP2 tip removal pad



#### **-**◆

### **SxV Soldering Tips**

Compatible with: PS-900, MFR-1120, MFR-2220, MFR-2222 Systems, PS-HC3, MFR-H2-ST and MFR-H2-ST2 hand-pieces, PS-CA3, MFR-CA2 and MFR-CA3 Coil Assemblies SXV SOLDERING TIPS SFV-CH25 \_0.719" \_ 18.3mm SFV-CH10A \_\_0.43<u>"\_\_</u> 11.0mm STV-CH25 CHISE STV-CH10A SCV-CH25 SCV-CH10A SFV-CH10AR SFV-CH30AR .54" 13.7mm STV-CH10AR STV-CH30AR SCV-CH10AR SCV-CH30AR NEW SFV-CH10 SFV-CH50A \_\_0.43<u>"\_\_</u> 11.0mm 0.44<u>"</u> 11.3mm STV-CH10 STV-CH50A 0.2" SCV-CH10 SCV-CH50A NEW SFV-CH15A SFV-CH50AR .461" 11.7mm \_\_0.44"\_\_ 11.3mm STV-CH15A STV-CH50AR 197" SCV-CH15A SCV-CH50AR SFV-CH15AR SFV-CH50 \_\_0.4"\_\_ 10.0mm STV-CH15AR STV-CH50 SCV-CH15AR SCV-CH50 SFV-CHB15 SFV-CNL03AR 0.06" .724" STV-CNL03AR STV-CHB15 18 4mm .01" 0.48" 12.2mm SCV-CHB15 SCV-CNL03AR NEW SFV-CH18AR 0.016" SFV-CNB04A 0.61" -\_\_.528"\_**-**13.4mm STV-CH18AR STV-CNB04A SCV-CH18AR SCV-CNB04A NEW SFV-CH20 SFV-CN05A \_\_0.43<u>"\_\_</u>11.0mm 0.72" 18.2mm STV-CH20 STV-CN05A 0.016"\_\_ SCV-CH20 SCV-CN05A NEW SFV-CNB04AR SFV-CH24A .719" STV-CNB04AR 18.3mm STV-CH24A 0.094" SCV-CH24A →19.6mm SCV-CNB04AR SFV-CH25AR SFV-CNL04 \_\_.528"\_\_ 13.4mm 13.6mm STV-CH25AR STV-CNL04 0.016"\_ SCV-CH25AR SCV-CNL04

F = FR4 / Fiber Glass, for most standard applications T = Temperature Sensitive C = Ceramic for high thermal demand applications.



### SxV Soldering Tips **CxV Blade Tips**

Compatible with: PS-900, MFR-1120, MFR-2220, MFR-2222 Systems, PS-HC3, MFR-H2-ST and MFR-H2-ST2 hand-pieces, PS-CA3, MFR-CA2 and MFR-CA3 Coil Assemblies SXV SOLDERING TIPS SFV-CN05AR .02" 13.7mm STV-CN05AR 0.5mm SCV-CN05AR SFV-CN05 0.34" 8.5mm STV-CN05 SCV-CN05 SFV-CNB05 \_\_ 0.51"\_\_ 13.0mm STV-CNB05 0.02 SCV-CNB05 NEW SFV-CNL10A 0.71" 18.0mm STV-CNL10A 0.04" SCV-CNL10A SFV-CNL10AR 15.0mm STV-CNL10AR SCV-CNL10AR SFV-CNL10 STV-CNL10 0.04" <sub>-</sub> 1.0mm SCV-CNL10 SFV-CNL14 STV-CNL14 0.056"-SCV-CNL14 SFV-DRH20 0.8" 14.0mm STV-DRH20 SCV-DRH20 SFV-CNL20 0.59" STV-CNL20 SCV-CNL20 SFV-WV20 STV-WV20 SCV-WV20 SFV-DRK45A STV-DRK45A SCV-DRK45A SFV-DRK50 STV-DRK50 SCV-DRK50

OF	2.0mm 45°	S <b>F</b> V-DRH420AR S <b>T</b> V-DRH420AR S <b>C</b> V-DRH420AR
OH _	0.10*———————————————————————————————————	SFV-DRH20CP STV-DRH20CP SCV-DRH20CP
	3.0mm 45° 12° 20.4mm 0.8°—	S <b>F</b> V-DRH430AR S <b>T</b> V-DRH430AR S <b>C</b> V-DRH430AR
	The State of	S <b>F</b> V-DRH630AR S <b>T</b> V-DRH630AR S <b>C</b> V-DRH630AR
	0.137°	S <b>F</b> V-DRH420A S <b>T</b> V-DRH420A S <b>C</b> V-DRH420A
	0.14' 3.6mm - 0.51' 13.0mm	SFV-DRH30CP STV-DRH30CP SCV-DRH30CP
	20m 40 40 40 40 40 40 40 40 40 40 40 40 40	S <b>F</b> V-DRH440R S <b>T</b> V-DRH440R S <b>C</b> V-DRH440R
	127 CZ Dan	S <b>F</b> V-DRH640AR S <b>T</b> V-DRH640AR S <b>C</b> V-DRH640AR
	0.18* 4.6mm - 0.51* - 13.0mm	S <b>F</b> V-DRH40CP S <b>T</b> V-DRH40CP S <b>C</b> V-DRH40CP
	0.187 0.52° N E W 4.75mm 0.157° 4mm	S <b>F</b> V-DRH440A S <b>T</b> V-DRH440A S <b>C</b> V-DRH440A
	12 74* 13.7mm	S <b>F</b> V-DRK30AR S <b>T</b> V-DRK30AR S <b>C</b> V-DRK30AR
	1.8mm 1.8mm 1.87mm 1.87	S <b>F</b> V-DRK45AR S <b>T</b> V-DRK45AR S <b>C</b> V-DRK45AR

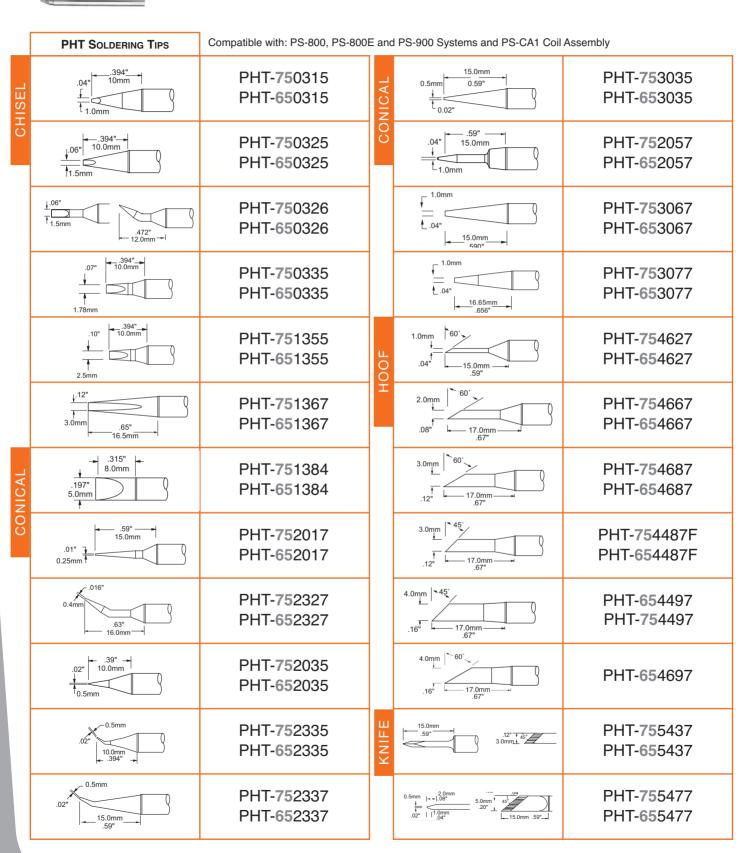
CxV BLADE	TIPS		Α
N E W	CFV-BL100	C <b>C</b> V-BL100	10mm (.40")
0.02° 0.5mm 0.36" 9.1mm	C <b>F</b> V-BL25	60 C <b>C</b> V-BL250	25mm (1")
+ [[] ]	CFV-BL35	60 C <b>C</b> V-BL350	35mm (1.4")
A	C <b>F</b> V-BL40	00 C <b>C</b> V-BL400	40mm (1.6")
	C <b>F</b> V-BL50	00 C <b>C</b> V-BL500	50mm (2")

**F** = FR4 / Fiber Glass, for most standard applications **T** = Temperature Sensitive **C** = Ceramic for high thermal demand applications.



#### **-**◆

### **PHT Soldering Tips**



75 = 750 Series for most standard applications - 65 = 650 Series for temperature sensitive applications



# **SxP Soldering & Rework Cartridges**

SXP SOLDERING & REWORK CARTRIDGES	Compatible with: MFR-1110, MFR-1161, MFR-1351, MFR-2211, MFR-2241 Systems and MFR-H1-SC hand-piec			
0.36" 9.2mm	S <b>F</b> P-CH10 S <b>T</b> P-CH10	0.016* 8.6mm 0.4mm	S <b>F</b> P-CN04 S <b>T</b> P-CN04 S <b>C</b> P-CN04	
ımm	S <b>C</b> P-CH10 S <b>F</b> P-CH15	0.6° 15.21mm 0.4mm	S <b>F</b> P-CNB04 S <b>T</b> P-CNB04 S <b>C</b> P-CNB04	
0.06° 1.5mm	S <b>T</b> P-CH15 S <b>C</b> P-CH15	0.59° 14.9mm 0.4mm	SFP-CNL04 STP-CNL04 SCP-CNL04	
0.06° 1.5mm	SFP-CHB15 STP-CHB15	0.02* 4.95mm 0.5mm	S <b>F</b> P-CN05 S <b>T</b> P-CN05 S <b>C</b> P-CN05	
0.4*	S <b>C</b> P-CHB15 S <b>F</b> P-CH20	0.02* 0.5mm	S <b>F</b> P-CNB05 S <b>T</b> P-CNB05 S <b>C</b> P-CNB05	
0.08' 10.0mm 2.0mm 1	S <b>T</b> P-CH20 S <b>C</b> P-CH20	0.02*	S <b>F</b> P-CNL06 S <b>C</b> P-CNL06	
0.08* 0.08* 2.0mm	SFP-CHL20 STP-CHL20 SCP-CHL20	0.04 1.0mm	S <b>F</b> P-BVL10 S <b>T</b> P-BVL10 S <b>C</b> P-BVL10	
2.011111		0.5	S <b>F</b> P-DRH05 S <b>T</b> P-DRH05 S <b>C</b> P-DRH05	
0.1° 10mm 2.5mm	S <b>T</b> P-CH25 S <b>C</b> P-CH25	1.0mm - 45° - 11.6 mm	S <b>F</b> P-DRH610 S <b>T</b> P-DRH610 S <b>C</b> P-DRH610	
0.12°	S <b>F</b> P-CH30 S <b>T</b> P-CH30 S <b>C</b> P-CH30	1.5mm 0.06" 16.5mm 0.65"	S <b>F</b> P-DRH15 S <b>T</b> P-DRH15 S <b>C</b> P-DRH15	
0.14° 3.5mm	S <b>F</b> P-CH35 S <b>T</b> P-CH35	1.5mm	S <b>F</b> P-DRH615 S <b>T</b> P-DRH615 S <b>C</b> P-DRH615	
0.43°  11.0mm	S <b>C</b> P-CH35	0.14" 3.5mm70" 17.78mm	S <b>F</b> P-DRH35 S <b>T</b> P-DRH35 S <b>C</b> P-DRH35	
0.3" - 7.6mm	S <b>F</b> P-CH50 S <b>T</b> P-CH50 S <b>C</b> P-CH50	0.2° 5.0mm — 0.63° 16mm —	SFP-DRK50 STP-DRK50 SCP-DRK50	
	S <b>C</b> P-CH50	2 0.63° 16mm		

**F** = FR4 / Fiber Glass, for most standard applications **T** = Temperature Sensitive **C** = Ceramic for high thermal demand applications.



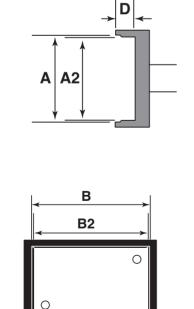
#### **-**

# **RxP Rework Cartridges**

Compatible with: MFR-1110, MFR-1161, MFR-1351, MFR-2211, MFR-2241 Systems, MFR-H1-SC and MFR-H1-SC2 hand-pieces. All dimensions shown are in mm (inches)

	RXP REWORK CARTRIDGES
BLADE	.36" 9.14mm 0.5mm
В	A
TONNEL	A B
	_  B
SLOT	A

	Α	В	D	SMT TYPE
R <b>F</b> P-BL1 R <b>C</b> P-BL1	10 (0.41)	-	-	-
R <b>F</b> P-BL2 R <b>C</b> P-BL2	15.6 (0.62)	-	-	-
R <b>F</b> P-BL3 R <b>C</b> P-BL3	22.1 (0.87)	-	-	-
R <b>F</b> P-DL1	5.18	10.16	3.22	Tunnel
R <b>C</b> P-DL1	(0.204)	(0.40)	(0.127)	SOIC-14-16
R <b>F</b> P-DL2	5.18	4.32	2.29	Tunnel
R <b>C</b> P-DL2	(0.204)	(0.17)	(.09)	SOIC-8
R <b>F</b> P-DL3	6.86	11.15	2.29	Tunnel
R <b>C</b> P-DL3	(.270)	(0.44)	(.09)	SOIC-16
R <b>F</b> P-SL1	2.34	1.37	1.78	0805 Chip
R <b>C</b> P-SL1	(.092)	(.054)	(.07)	Package
R <b>F</b> P-SL2	3.48	1.63	1.78	1206 Chip
R <b>C</b> P-SL2	(.137)	(.064)	(.07)	Package



	Α	<b>A</b> 2	D	В	B2	SMT TYPE
R <b>F</b> P-QD4	12.70	11.43	3.81	15.24	13.97	PLCC 32
R <b>C</b> P-QD4	(.500)	(.450)	(.150)	(.600)	(.550)	
R <b>F</b> P-QD6	17.78	16.76	3.81	17.78	16.76	PLCC 44
R <b>C</b> P-QD6	(.700)	(.660)	(.150)	(.700)	(.660)	
R <b>F</b> P-QD7	25.27	24.38	5.59	25.27	24.38	PLCC 68
R <b>C</b> P-QD7	(.995)	(.960)	(.220)	(.995)	(.960)	
R <b>F</b> P-QD10	20.32	19.30	3.81	20.32	19.30	PLCC 52
R <b>C</b> P-QD10	(.800)	(.760)	(.150)	(.800)	(.760)	
R <b>F</b> P-QD15	13.34	12.32	2.79	13.34	12.32	TQFP 80
R <b>C</b> P-QD15	(.525)	(.485)	(.110)	(.525)	(.485)	
R <b>F</b> P-QD19	16.13	16.13	3.30	16.13	16.13	QFP 44
R <b>C</b> P-QD19	(.635)	(.635)	(.130)	(.635)	(.635)	
R <b>F</b> P-QD20	16.51	16.51	3.30	22.48	22.48	QFP 100
R <b>C</b> P-QD20	(.650)	(.650)	(.130)	(.885)	(.885)	

**F** = FR4 / Fiber Glass, for most standard applications **T** = Temperature Sensitive **C** = Ceramic for high thermal demand applications.



# TxP Tweezer Cartridges DxP Desoldering Tips

	TXP TWEEZER CARTRIDGES	Compatible with: MFR-1140, MFR-2240, MFF	R2241 Systems and MFR-H4-TW hand-piece
DE	0.55° 14mm 1.0mm	T <b>F</b> P-BLP1 T <b>T</b> P-BLP1 T <b>C</b> P-BLP1	1.0mm x 14mm (.04" x .55")
BLAD	0.75 14mm 1 14mm 1 1	T <b>F</b> P-BLP2 T <b>T</b> P-BLP2 T <b>C</b> P-BLP2	2.0mm x 14mm (.08" x .55")
	.015" 19.1mm .38mm	T <b>F</b> P-CNP1 T <b>T</b> P-CNP1 T <b>C</b> P-CNP1	Conical 0.4mm x 19.1mm (.015" x .75")
>			A
HEAVY DUTY		T <b>F</b> P-BLH40 T <b>T</b> P-BLH40 T <b>C</b> P-BLH40	6.35mm (.25")
	A A A A A A A A A A A A A A A A A A A	T <b>F</b> P-BLH50 T <b>T</b> P-BLH50 T <b>C</b> P-BLH50	16mm (.62")
	0.028" 0.57mm 0.055" 1.4mm	T <b>F</b> P-BLH60 T <b>T</b> P-BLH60 T <b>C</b> P-BLH60	20.5mm (.81")
		T <b>F</b> P-BLH70 T <b>T</b> P-BLH70 T <b>C</b> P-BLH70	28mm (1.1")

Compatible with: MFR-1150, MFR-1350, MFR-1351 systems with MFR-H5-DS hand-piece and previous MFR-DSX, -DSI, -SDX, -SDI Systems with MFR-HDS hand-piece.

DXP DESOLDERING TIPS	and previous MFR-DSX, -DSI, -SDX, -SDI Systems with MFR-HDS hand-piece.  All dimensions shown are in mm (inches)			
		Α	В	TYPE
	D <b>F</b> P-CN2	0.64	1.78	Standard
lacksquare B	D <b>C</b> P-CN2	(.025)	(.070)	Glaridard
	D <b>F</b> P-CN3	0.76	2.03	Standard
A	D <b>C</b> P-CN3	(.030)	(.080)	Standard
	D <b>F</b> P-CN4	1.02	2.28	Standard
	D <b>C</b> P-CN4	(.040)	(.090)	Stanuaru
	D <b>F</b> P-CN5	1.27	2.64	Standard
5.54mm	D <b>C</b> P-CN5	(.050)	(.104)	Standard
0.218"	D <b>F</b> P-CN6	1.52	2.84	Standard
Standard	D <b>C</b> P-CN6	(.060)	(.112)	Otaridard
	D <b>F</b> P-CN7	2.41	3.63	Standard
	D <b>C</b> P-CN7	(.095)	(.143)	C 100.1 10.000 C
	D <b>F</b> P-CNL3	0.76	2.03	Long Reach
	D <b>C</b> P-CNL3	(.030)	(.080)	Long Hodon
12.80mm 0.503"	D <b>F</b> P-CNL4	1.02	2.28	Long Doodh
	D <b>C</b> P-CNL4	(.040)	(.090)	Long Reach
Long Reach	D <b>F</b> P-CNL5	1.27	2.64	Long Dooch
	D <b>C</b> P-CNL5	(.050)	(.104)	Long Reach

**F** = FR4 / Fiber Glass, for most standard applications **T** = Temperature Sensitive **C** = Ceramic for high thermal demand applications.



#### **-**

### **Convection Rework Overview**

#### **SYSTEMS SERIES**

MANUAL AND MODULAR SYSTEMS



MRS-1100A Modular Rework System



**APR Scorpion Rework Systems** 

F O R

6 M A L L

T O

M E

D

U M

#### **HANDHELD SERIES**

PRE-HEATERS



PCT-1000 Programmable Pre-Heater



**PCT-100 Pre-Heater** 

DIGITAL

ANALOG



#### **X-ON Electronics**

Largest Supplier of Electrical and Electronic Components

Click to view similar products for Soldering Workstation Equipment category:

Click to view products by Metcal manufacturer:

Other Similar products are found below:

FP-BVX GS1116 2072 BH-010 AC-TX001-4 CA0202 CA0201 AC-TX002-2 MFR-CA3 WXD2N Q-7100-9000 35456 T0051514699N 35457 35450 WS2-NS T0051512299N ALFA T0058757898 T0058768762 T0058744845N T0051512199N BL12 145-2000-ESDN T0058758721N T0058768727N T0058716743 WXD2020N T0058768725N BP0027 CLMU-A8 0352830 FAE1-2A JBC-JNASE-2A QUICK 860DA 0016344 0T56 CL-SFE/1 FILTERS PX0410/03P/5055 RA150 10G.SA.0 36A.SA 3C.SA 3.TA AT850D/P TMT-HA300 TMT-PH200 5-048 5-050 5-051