

# CONTROL DEVICES - HIGH SPEED PIN DIODES

**RoHS Compliant** 





## **DESCRIPTION**

The GC4200 series are high speed (cathode base) PIN diodes made with high resistivity epitaxial silicon material. These diodes are passivated with silicon dioxide for high stability and reliability and have been proven by thousands of device hours in high reliability systems.

These devices can withstand storage temperatures from -65°C to +200°C and will operate over the range from -55°C to +150°C. All devices meet or exceed military environmental specifications of MIL-PRF-19500. The GC4200 series will operate with as little as +10 mA forward bias.

This series of diodes meets RoHS requirements per EU Directive 2002/95/EC. The standard terminal finish is gold unless otherwise specified. Consult the factory if you have special requirements.

## **APPLICATIONS**

The GC4200 series can be used in RF circuits as an on/off element, as a switch, or as a current controlled resistor in attenuators extending over the frequency range from UHF through Ku band.

Switch applications include high speed switches (ECM systems), TR switches, channel or antenna selection switches (telecommunications), duplexers (radar) and digital phase shifters (phased arrays).

The GC4200 series are also used as passive and active limiters for low to moderate RF power levels.

Attenuator type applications include amplitude modulators, AGC attenuators, power levelers and level set attenuators.

ABSOLUTE MAXIMUM RATINGS AT 25° C (UNLESS OTHERWISE SPECIFIED)							
Rating	Symbol	Value	Unit				
Maximum Leakage Current @80% of Minimum Rated V <sub>B</sub>	I <sub>R</sub>	0.5	uA				
Storage Temperature	T <sub>STG</sub>	-65 to +200	°C				
Operating Temperature	T <sub>OP</sub>	-55 to +150	°C				

### **KEY FEATURES**

- Available as packaged devices or as chips for hybrid applications
- Low Loss
- Suitable for application to 18Ghz
- High Speed
- Low Insertion Loss
- High Isolation
- RoHS Compliant <sup>1</sup>
- <sup>1</sup> Most of our devices are supplied with Gold plated terminations. Other terminal finishes are available on request. Consult factory for details.

### APPLICATIONS/BENEFITS

- RF / Microwave Switching
- Duplexers
- Digital Phase Shifting
- Phase Array Radar

**IMPORTANT:** For the most current data, consult *MICROSEMI*'s website: <u>www.MICROSEMI.com</u>
Specifications are subject to change, consult factory for the latest information.



These devices are ESD sensitive and must be handled use using ESD precautions.



## CONTROL DEVICES - HIGH SPEED PIN DIODES

**RoHS Compliant** 





DEVICE ELECTRICAL PARAMETERS @ 25°C (unless otherwise specified)						
Model Number <sup>1</sup>	V <sub>b</sub> (V) I <sub>R</sub> =10μΑ (Min)	C <sub>j</sub> (pF) <sup>2</sup> @V <sub>R</sub> =10V (Max)	R <sub>s</sub> (Ω) <sup>3</sup> @20 mA (Max)	T <sub>L</sub> (nS) I <sub>R</sub> =6mA/I <sub>F</sub> =10mA ( <b>Typ</b> )	Thermal Resistance θ (°C/W) (Max)	
GC4270	70	0.06	1.5	100	80	
GC4271	70	0.10	1.0	100	70	
GC4272	70	0.20	0.8	100	70	
GC4273	70	0.30	0.7	100	60	
GC4274	70	0.40	0.6	100	50	
GC4275	70	0.50	0.5	100	40	
GC4210	100	0.06	1.5	200	80	
GC4211	100	0.10	1.0	200	70	
GC4212	100	0.20	0.75	200	70	
GC4213	100	0.30	0.6	200	60	
GC4214	100	0.40	0.5	200	50	
GC4215	100	0.50	0.35	200	40	
GC4220	250	0.06	2.5	500	80	
GC4221	250	0.10	2.0	500	70	
GC4222	250	0.20	1.5	500	70	
GC4223	250	0.30	1.0	500	60	
GC4224	250	0.40	0.8	500	50	
GC4225	250	0.50	0.6	500	40	

### Notes:

- 1. This series of devices is available in standard case styles 00, 30, and 35. Many other styles are available on request.
- 2. Capacitance is measured at 1 MHz.
- 3. Resistance is measured AT 1 GHz using transmission loss techniques.

The junction capacitance specified is for a 00 (chip) package style. Standard wafer evaluation and characterization is completed using a style 30 package. Diodes are available in many case styles. Each type offers performance trade-offs. The proper choice of package style depends on the end application and operating environment. Consult factory for assistance. Reverse polarity diodes (NIP) and higher voltage PIN and NIP diodes are also available. (See data sheets for GC4300, GC4400, and GC4500 series respectively.)



# **CONTROL DEVICES – HIGH SPEED PIN DIODES**

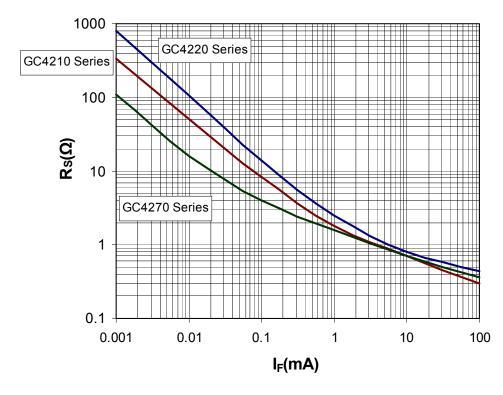
RoHS Compliant





# **RS VS IF CURVES**

# Typical R<sub>S</sub> Vs I<sub>F</sub> Curves



Copyright © 2006 Rev.: 2009-02-19



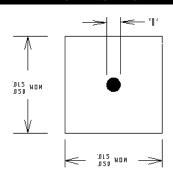
# CONTROL DEVICES - HIGH SPEED PIN DIODES

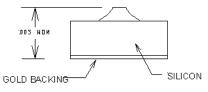
**RoHS Compliant** 





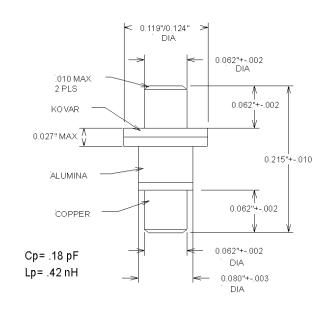
# PACKAGE STYLE 00



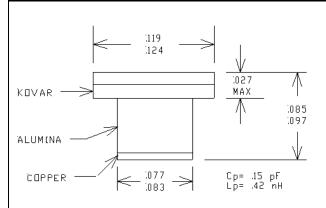


Dimensions vary by model. Consult factory for details.

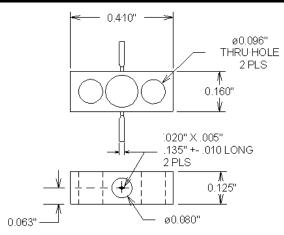
# **PACKAGE STYLE 30**



### PACKAGE STYLE 35



## **PACKAGE STYLE 115**



OUTLINE SAME FOR 115-2 EXCEPT COPPER HEATSINK INSERT

50 OHM BOLT CHANNEL MODULE

OTHER PACKAGE STYLES AVAILABLE ON REQUEST CONSULT FACTORY

Copyright © 2006 Rev.: 2009-02-19

# **X-ON Electronics**

Largest Supplier of Electrical and Electronic Components

Click to view similar products for PIN Diodes category:

Click to view products by Microchip manufacturer:

Other Similar products are found below:

MA45471 MA4SPS502 APD2220-000 APD0810-000 MA4GP907 MA4L032-186 MA4L401-30 MA4P606-258 MA4P7435NM-1091T

MA4PK2000 MA4PK2001 MA4PK2004 MADP-007167-12250T MADP-030025-13140P MA4SPS421 MA4PBL027 MA4P404-30

MA4AGFCP910 MA4P7101F-1072T MA4L022-30 MA47047-54 BAR 89-02LRH E6327 UM7108B UM9701 1SV308,L3F UM9301SM

5082-3077 GC4723-42 MA4L011-1088 MSW2001-200 SMP1321-000 M17X1008 UM4010SM UM6002B UM7006A UM7006B

UM7108C GC4742-42 MADP-000015-000030 MGPN1503-C01A UMX512 LXP1000-23-2 LXP1004-23-2 MPP4205A-206 MPP4201-206

LXP1002-23-0 LXP1004-23-0 MPP4202-206 MPP4205-206 MPC8050-206