



1.5A / 4.5V to 18V Low-Side MOSFET Driver

General Description

The MIC4414 and MIC4415 are low-side MOSFET drivers designed to switch an N-channel enhancement type MOSFET in low-side switch applications. The MIC4414 is a non-inverting driver and the MIC4415 is an inverting driver. These drivers feature short delays and high peak current to produce precise edges and rapid rise and fall times.

The MIC4414/15 are powered from a 4.5V to 18V supply and can sink and source peak currents up to 1.5A, switching a 1000pF capacitor in 12ns. The onstate gate drive output voltage is approximately equal to the supply voltage (no internal regulators or clamps). High supply voltages, such as 10V, are appropriate for use with standard N-channel MOSFETs. Low supply voltages, such as 5V, are appropriate for use with many logic-level N-channel MOSFETs.

In a low-side configuration, the driver can control a MOSFET that switches any voltage up to the rating of the MOSFET.

Datasheets and support documentation can be found on Micrel's web site at: <u>www.micrel.com</u>.

Requirements

The MIC4414/MIC4415 evaluation board requires only a single power supply to power the driver and a function generator or logic signal to drive the IN pin.

Precautions

The MIC4414/MIC4415 evaluation board does not have reverse polarity protection. Applying a negative voltage to the VDD and GND terminals may damage the device. The maximum VDD of the board is rated at 20V. Exceeding 20V on the VDD could damage the device.

Getting Started

1. VDD Supply

Connect a supply to the VS and GND terminals, paying careful attention to the polarity and the supply range (4.5V < VDD < 18V). Monitor I_{DD} with a current meter and VDD at VS and GND terminals with voltmeter. Do not apply power until Step 4.

2. Connect Function Generator to IN pin

Connect the Function generator output to IN pin and GND.

3. OUT Signal

The voltage on OUT pin can be monitored by either a voltmeter or with scope probe.

4. Turn on the Power

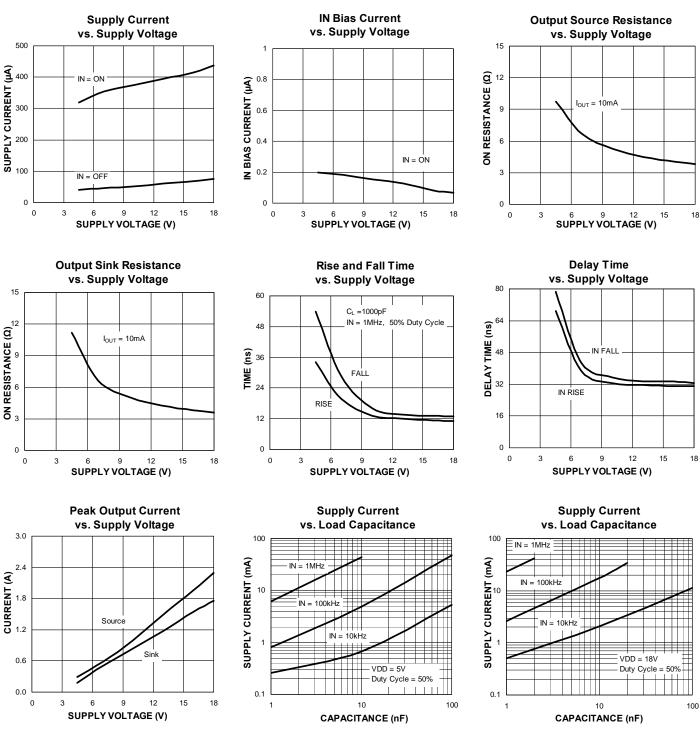
Turn on the VDD supply and apply logic signal to IN pin, and verify OUT signal. The on-state gate drive output voltage is approximately equal to the supply voltage (no internal regulators or clamps). Since the MIC4414 is a non-inverting driver so a logic high signal on the IN pin makes the OUT signal high (typically VDD) and MIC4415 is an inverting driver so logic low signal on the IN pin makes the OUT signal high (typically VDD).

The user has a flexibility of soldering a FET (Q1) or using different values of capacitors to imitate the gate capacitance (C3).

Ordering Information

Part Number	Description
MIC4414YFT EV	MIC4414 Evaluation Board
MIC4415YFT EV	MIC4415 Evaluation Board

Micrel Inc. • 2180 Fortune Drive • San Jose, CA 95131 • USA • tel +1 (408) 944-0800 • fax + 1 (408) 474-1000 • http://www.micrel.com

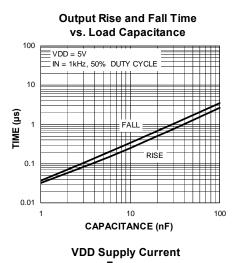


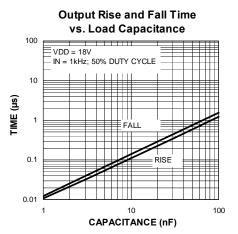
MIC4414/MIC4415 Evaluation Board Typical Characteristics

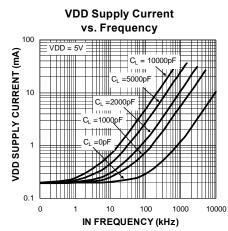
Note:

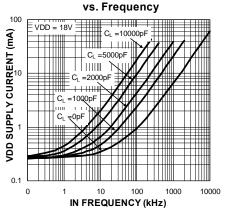
- 1. MIC4414 ON IN =5V; OFF IN = 0V.
- 2. MIC4415 ON IN =0V; OFF IN = 5V.

Typical Characteristics (Continued)

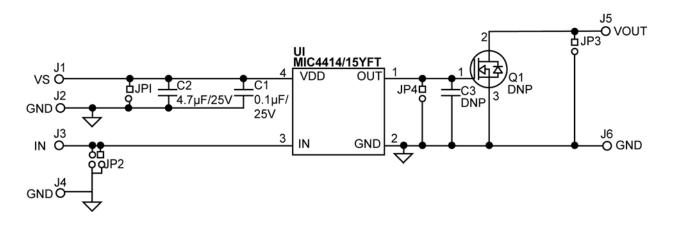


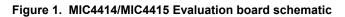






MIC4414/MIC4415 Evaluation Board Schematic





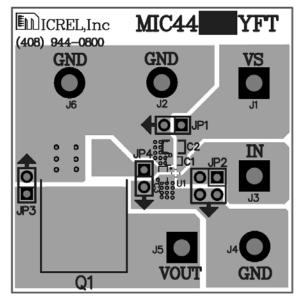
Bill of Materials

Item	Part Number	Manufacturer	Description	Qty
C1	GRM188R71E104KA01D	Murata ⁽¹⁾	0.1µF/25V Ceramic Capacitor, X7R, Size 0603	1
C2	C2012X5R1E475K	TDK ⁽²⁾	4.7µF/25V Ceramic Capacitor, X5R, Size 0805	1
	GRM21BR61E475KA12L	Murata		
	08053D475KAT2A	AVX ⁽³⁾		
C3, Q1			Do not populate (DNP)	
U1	MIC4414YFT	Mierol Inc ⁽⁴⁾	I, Inc. ⁽⁴⁾ 1.5A/4.5V to 18V Low Side MOSFET Driver	1
	MIC4415YFT	witcher, mc.		

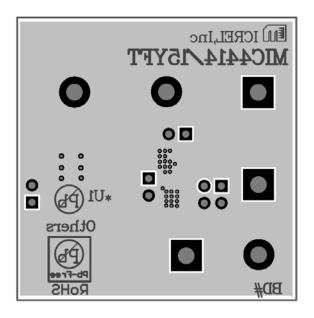
Notes:

- 1. Murata: <u>www.murata.com</u>.
- 2. TDK: <u>www.tdk.com</u>.
- 3. AVX: <u>www.avx.com</u>
- 4. Micrel, Inc.: <u>www.micrel.com</u>.

Evaluation Board PCB Layout



MIC4414/MIC4415 Evaluation Board – Copper Layer 1 (Top)



MIC4414/MIC4415 Evaluation Board – Copper Layer 2 (Bottom)

MICREL, INC. 2180 FORTUNE DRIVE SAN JOSE, CA 95131 USA TEL +1 (408) 944-0800 FAX +1 (408) 474-1000 WEB <u>http://www.micrel.com</u>

Micrel makes no representations or warranties with respect to the accuracy or completeness of the information furnished in this data sheet. This information is not intended as a warranty and Micrel does not assume responsibility for its use. Micrel reserves the right to change circuitry, specifications and descriptions at any time without notice. No license, whether express, implied, arising by estoppel or otherwise, to any intellectual property rights is granted by this document. Except as provided in Micrel's terms and conditions of sale for such products, Micrel assumes no liability whatsoever, and Micrel disclaims any express or implied warranty relating to the sale and/or use of Micrel products including liability or warranties relating to fitness for a particular purpose, merchantability, or infringement of any patent, copyright or other intellectual property right.

Micrel Products are not designed or authorized for use as components in life support appliances, devices or systems where malfunction of a product can reasonably be expected to result in personal injury. Life support devices or systems are devices or systems that (a) are intended for surgical implant into the body or (b) support or sustain life, and whose failure to perform can be reasonably expected to result in a significant injury to the user. A Purchaser's use or sale of Micrel Products for use in life support appliances, devices or systems is a Purchaser's own risk and Purchaser agrees to fully indemnify Micrel for any damages resulting from such use or sale.

© 2012 Micrel, Incorporated.

X-ON Electronics

Largest Supplier of Electrical and Electronic Components

Click to view similar products for Gate Drivers category:

Click to view products by Microchip manufacturer:

Other Similar products are found below :

 89076GBEST
 00053P0231
 56956
 57.404.7355.5
 LT4936
 57.904.0755.0
 5882900001
 00600P0005
 00-9050-LRPP
 00-9090-RDPP

 5951900000
 01-1003W-10/32-15
 0131700000
 00-2240
 LTP70N06
 LVP640
 5J0-1000LG-SIL
 LY1D-2-5S-AC120
 LY2-US-AC240
 LY3

 UA-DC24
 00576P0020
 00600P0010
 LZN4-UA-DC12
 LZNQ2M-US-DC5
 LZNQ2-US-DC12
 LZP40N10
 00-8196-RDPP
 00-8274-RDPP

 00-8275-RDNP
 00-8722-RDPP
 00-8728-WHPP
 00-8869-RDPP
 00-9051-RDPP
 00-9091-LRPP
 00-9291-RDPP
 0207100000
 0207400000

 01312
 0134220000
 60713816
 M15730061
 61161-90
 61278-0020
 6131-204-23149P
 6131-205-17149P
 6131-209-15149P
 6131-218-17149P

 6131-220-21149P
 6131-260-2358P
 6131-265-11149P
 6131-205-17149P
 6131-209-15149P
 6131-218-17149P