

N-Channel Enhancement-Mode Vertical DMOS FET

Features

- Free from secondary breakdown
- Low power drive requirement
- ▶ Ease of paralleling
- Low C_{iss} and fast switching speeds
- Excellent thermal stability
- ► Integral source-drain diode
- High input impedance and high gain

Applications

- Motor controls
- Converters
- Amplifiers
- Switches
- Power supply circuits
- Drivers (relays, hammers, solenoids, lamps, memories, displays, bipolar transistors, etc.)

General Description

This enhancement-mode (normally-off) transistor utilizes a vertical DMOS structure and Supertex's well-proven, silicon-gate manufacturing process. This combination produces a device with the power handling capabilities of bipolar transistors and the high input impedance and positive temperature coefficient inherent in MOS devices. Characteristic of all MOS structures, this device is free from thermal runaway and thermally-induced secondary breakdown.

Supertex's vertical DMOS FETs are ideally suited to a wide range of switching and amplifying applications where very low threshold voltage, high breakdown voltage, high input impedance, low input capacitance, and fast switching speeds are desired.

Ordering Information

Part Number	Package Option	Packing		
VN2410L-G	TO-92	1000/Bag		
VN2410L-G P002				
VN2410L-G P003		2000/Reel		
VN2410L-G P005	TO-92			
VN2410L-G P013				
VN2410L-G P014				

⁻G denotes a lead (Pb)-free / RoHS compliant package.

Contact factory for Wafer / Die availablity.

Devices in Wafer / Die form are lead (Pb)-free / RoHS compliant.

Absolute Maximum Ratings

Parameter	Value
Drain-to-source voltage	BV _{DSS}
Drain-to-gate voltage	BV _{DGS}
Gate-to-source voltage	±20V
Operating and storage temperature	-55°C to +150°C

Absolute Maximum Ratings are those values beyond which damage to the device may occur. Functional operation under these conditions is not implied. Continuous operation of the device at the absolute rating level may affect device reliability. All voltages are referenced to device ground.

Typical Thermal Resistance

Package	$oldsymbol{ heta}_{j_{oldsymbol{a}}}$
TO-92	132°C/W

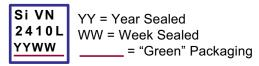
Product Summary

BV_{DSS}/BV_{DGS}	R _{DS(ON)} (max)	I _{DSS} (min)
240V	10Ω	1.0A

Pin Configuration



Product Marking



Package may or may not include the following marks: Si or

TO-92

Thermal Characteristics

Package	$oldsymbol{I}_{D} \qquad oldsymbol{I}_{D} \ \ \ \ \ \ \ \ \ \ \ \ \ \ \ \ \ \ $		Power Dissipation @T _c = 25°C	$\mathbf{I}_{DR}^{}t}$	l _{DRM}	
TO-92	190mA	1.7A	1.0W	190mA	1.7A	

Notes:

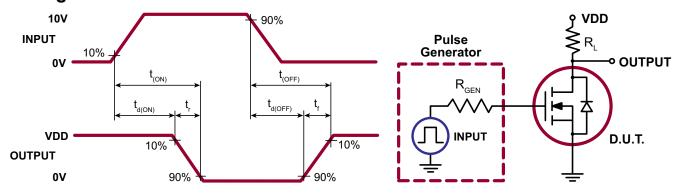
Electrical Characteristics (T_A = 25°C unless otherwise specified)

Sym	Parameter	Min	Тур	Max	Units	Conditions	
BV _{DSS}	Drain-to-source breakdown voltage	240	-	-	V	$V_{GS} = 0V, I_{D} = 100 \mu A$	
$V_{\rm GS(th)}$	Gate threshold voltage	8.0	-	2.0	V	$V_{GS} = V_{DS}$, $I_{D} = 1.0$ mA	
l _{GSS}	Gate body leakage	-	-	100	nA	$V_{GS} = 20V, V_{DS} = 0V$	
		-	-	10		$V_{GS} = 0V$, $V_{DS} = 120V$	
I _{DSS}	Zero gate voltage drain current	-	ı	500	μA	$V_{GS} = 0V, V_{DS} = 120V,$ $T_A = 125$ °C	
I _{D(ON)}	On-state drain current	1.0	-	-	Α	$V_{GS} = 10V, V_{DS} = 15V$	
	Static drain-to-source on-state resistance	-	-	10	Ω	$V_{GS} = 2.5V, I_{D} = 100mA$	
R _{DS(ON)}	Static drain-to-source on-state resistance	-	-	10	Δ2	$V_{GS} = 10V, I_{D} = 500mA$	
$\Delta R_{DS(ON)}$	Change in R _{DS(ON)} with temperature	-	1.0	1.4	%/°C	$V_{GS} = 10V, I_{D} = 500mA$	
G _{FS}	Forward transductance	300	-	-	mmho	$V_{DS} = 10V, I_{D} = 500mA$	
C _{iss}	Input capacitance	-	-	125		V _{GS} = 0V,	
C _{oss}	Common source output capacitance		-	50	pF	$V_{DS} = 25V$,	
C _{RSS}	Reverse transfer capacitance	-	-	20		f = 1.0MHz	
t _r	Rise time	-	-	8.0			
t _{d(ON)}	Turn-on delay time Fall time		-	8.0	ns	$V_{DD} = 60V,$ $I_{D} = 400\text{mA},$ $R_{GEN} = 25\Omega$	
t _f			-	24			
t _{d(OFF)}	Turn-off delay time	-	-	23		OLI.	
V _{SD}	Diode forward voltage drop	-	1.2	-	V	V _{GS} = 0V, I _{SD} = 190mA	

Notes:

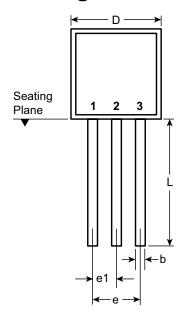
- 1. All D.C. parameters 100% tested at 25°C unless otherwise stated. (Pulse test: 300µs pulse, 2% duty cycle.)
- 2. All A.C. parameters sample tested.

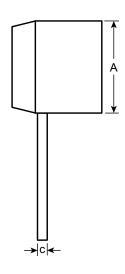
Switching Waveforms and Test Circuit



[†] I_D (continuous) is limited by max rated T_i .

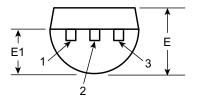
3-Lead TO-92 Package Outline (L)





Front View

Side View



Bottom View

Symb	ool	Α	b	С	D	E	E1	е	e1	L
Dimensions (inches)	MIN	.170	.014 [†]	.014 [†]	.175	.125	.080	.095	.045	.500
	NOM	-	-	-	-	-	-	-	-	-
	MAX	.210	.022 [†]	.022 [†]	.205	.165	.105	.105	.055	.610*

JEDEC Registration TO-92.

Drawings not to scale.

Supertex Doc.#: DSPD-3TO92N3, Version E041009.

(The package drawing(s) in this data sheet may not reflect the most current specifications. For the latest package outline information go to http://www.supertex.com/packaging.html.)

Supertex inc. does not recommend the use of its products in life support applications, and will not knowingly sell them for use in such applications unless it receives an adequate "product liability indemnification insurance agreement." **Supertex inc.** does not assume responsibility for use of devices described, and limits its liability to the replacement of the devices determined defective due to workmanship. No responsibility is assumed for possible omissions and inaccuracies. Circuitry and specifications are subject to change without notice. For the latest product specifications refer to the **Supertex inc.** (website: http://www.supertex.com)

©2013 **Supertex inc.** All rights reserved. Unauthorized use or reproduction is prohibited.



^{*} This dimension is not specified in the JEDEC drawing.

[†] This dimension differs from the JEDEC drawing.

X-ON Electronics

Largest Supplier of Electrical and Electronic Components

Click to view similar products for MOSFET category:

Click to view products by Microchip manufacturer:

Other Similar products are found below:

614233C 648584F IRFD120 JANTX2N5237 FCA20N60_F109 FDZ595PZ 2SK2545(Q,T) 405094E 423220D TPCC8103,L1Q(CM MIC4420CM-TR VN1206L 614234A 715780A NTNS3166NZT5G SSM6J414TU,LF(T 751625C BUK954R8-60E NTE6400 SQJ402EP-T1-GE3 2SK2614(TE16L1,Q) 2N7002KW-FAI DMN1017UCP3-7 EFC2J004NUZTDG ECH8691-TL-W FCAB21350L1 P85W28HP2F-7071 DMN1053UCP4-7 NTE221 NTE222 NTE2384 NTE2903 NTE2941 NTE2945 NTE2946 NTE2960 NTE2967 NTE2969 NTE2976 NTE6400A NTE2910 NTE2916 NTE2956 NTE2911 DMN2080UCB4-7 TK10A80W,S4X(S SSM6P69NU,LF DMP22D4UFO-7B DMN1006UCA6-7 DMN16M9UCA6-7