

R E502650

Features

- Halogen Free Available Upon Request By Adding Suffix "-HF"
- Lead Free Finish/RoHS Compliant (Note1) ("P"Suffix Designates Compliant. See Ordering Information)
- Epoxy Meets UL 94 V-0 Flammability Rating
- Moisture Sensitivity Level 1
- · High Current Capability

Maximum Ratings

- Operating Junction Temperature Range: -55°C to +150°C
- Storage Temperature Range: -55°C to +150°C
- Typical Thermal Resistance: 1.4°C/W Junction to Case

Mechanical Data

• Mounting Torque: 5in-lbs

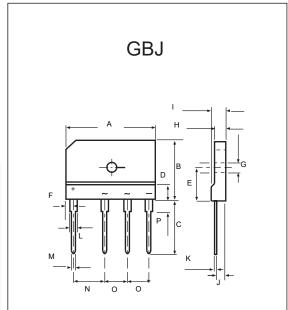
	MCC Part Number	Device Marking	Maximum Recurrent Peak Reverse Voltage	Maximum RMS Voltage	Maximum DC Blocking Voltage
	GBJ10005	GBJ10005	50V	35V	50V
	GBJ1001	GBJ1001	100V	70V	100V
	GBJ1002	GBJ1002	200V	140V	200V
	GBJ1004	GBJ1004	400V	280V	400V
	GBJ1006	GBJ1006	600V	420V	600V
	GBJ1008	GBJ1008	800V	560V	800V
Ì	GBJ1010	GBJ1010	1000V	700V	1000V

Electrical Characteristics @ 25°C Unless Otherwise Specified

Average Forward Current	I _{F(AV)}	10A	T _C = 110°C	
Peak Forward Surge Current	I _{FSM}	170A	8.3ms, Half Sine	
Maximum Instantaneous Forward Voltage	V _F	1.05V	I _{FM} = 5.0A;T _J = 25°C	
Maximum DC Reverse Current At Rated DC Blocking Voltage	I _R	10μA 500μA	$T_J = 25^{\circ}C$ $T_J = 125^{\circ}C$	
Typical Junction Capacitance	C _J	55pF	Measured at 1.0MHz, V _R =4.0V	
Rating for Fusing	l²t	120 A ² s	t<8.3ms	

Note: 1. High Temperature Solder Exemption Applied, See EU Directive Annex 7a.

10 Amp Glass Passivated Bridge Rectifier 50 - 1000 Volts



DIMENSIONS						
DIM	INCHES		MM		NOTE	
DIIVI	MIN	MAX	MIN	MAX	NOIL	
Α	1.170	1.190	29.70	30.30		
В	0.780	0.800	19.70	20.30		
С	0.670	0.710	17.00	18.00		
D	0.190	0.190	4.70	4.90		
E	0.430	0.440	10.80	11.20		
F	0.090	0.110	2.30	2.70		
G	0.120	0.130	3.10	3.40		
Н	0.130	0.150	3.40	3.80		
I	0.170	0.190	4.40	4.80		
J	0.100	0.110	2.50	2.90		
K	0.020	0.030	0.60	0.80		
L	0.080	0.090	2.00	2.40		
M	0.040	0.040	0.90	1.10		
N	0.390	0.400	9.80	10.20		
0	0.290	0.300	7.30	7.70		
Р	0.150	0.170	3.80	4.20		



Curve Characteristics

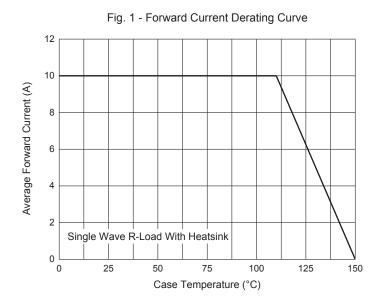


Fig. 3 - Typical Instantaneous Forward Characteristics

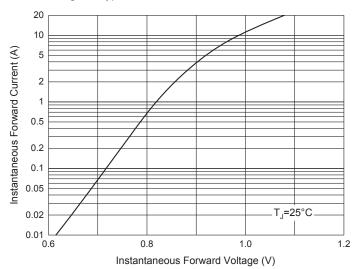


Fig. 2 - Maximum Non-Repetitive Peak Forward Surge

Current

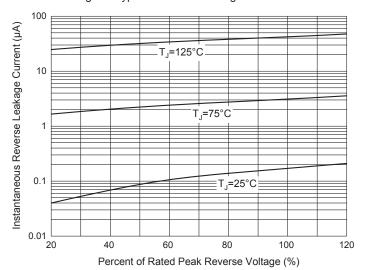
150

8.3 ms Single Half Sine-Wave

1 10 100

Number of Cycles at 60 Hz

Fig. 4 - Typical Reverse Leakage Characteristics





Ordering Information

Device	Packing	
Part Number-BP	Bulk:15pcs/Tube,750pcs/Box,1500pcs/Carton	

Note: Adding "-HF" Suffix For Halogen Free, eg. Part Number-BP-HF

IMPORTANT NOTICE

Micro Commercial Components Corp. reserves the right to make changes without further notice to any product herein to make corrections, modifications, enhancements, improvements, or other changes. **Micro Commercial Components Corp**. does not assume any liability arising out of the application or use of any product described herein; neither does it convey any license under its patent rights, nor the rights of others. The user of products in such applications shall assume all risks of such use and will agree to hold **Micro Commercial Components Corp**, and all the companies whose products are represented on our website, harmless against all damages. **Micro Commercial Components Corp**, products are sold subject to the general terms and conditions of commercial sale, as published at

https://www.mccsemi.com/Home/TermsAndConditions.

LIFE SUPPORT

MCC's products are not authorized for use as critical components in life support devices or systems without the express written approval of Micro Commercial Components Corporation.

CUSTOMER AWARENESS

Counterfeiting of semiconductor parts is a growing problem in the industry. Micro Commercial Components (MCC) is taking strong measures to protect ourselves and our customers from the proliferation of counterfeit parts. MCC strongly encourages customers to purchase MCC parts either directly from MCC or from Authorized MCC Distributors who are listed by country on our web page cited below. Products customers buy either from MCC directly or from Authorized MCC Distributors are genuine parts, have full traceability, meet MCC's quality standards for handling and storage. MCC will not provide any warranty coverage or other assistance for parts bought from Unauthorized Sources. MCC is committed to combat this global problem and encourage our customers to do their part in stopping this practice by buying direct or from authorized distributors.

Rev.3-2-12012020 3/3 MCCSEMI.COM

X-ON Electronics

Largest Supplier of Electrical and Electronic Components

Click to view similar products for Bridge Rectifiers category:

Click to view products by Micro Commercial Components (MCC) manufacturer:

Other Similar products are found below:

MB2510 MB252 MB356G MB358G GBJ1504-BP GBU15J-BP GBU15K-BP GBU4A-BP GBU6B-E3/45 GSIB680-E3/45 DB101-BP DF01 DF10SA-E345 KBPC50-10S RS405GL-BP G5SBA60-E3/51 GBU10J-BP GBU6M GBU8D-BP GBU8J-BP GSIB1520-E3/45 2KBB10 36MB140A TB102M MB1510 MB258 MB6M-G MB86 TL401G MDA920A2 TU602 TU810 MP501W-BP MP502-BP BR101-BP BR84DTP204 BU2008-E3/51 36MB100A KBPC10/15/2501WP KBPC25-02 VS-2KBB60 DF06SA-E345 DF1510S VS-40MT160PAPBF W02M GBL02-E3/45 GBU4G-BP GBJ2506-BP GBU6B-E3/51 GSIB15A80-E3/45