



## **91**

#### E502650

## Features

- Halogen Free Available Upon Request By Adding Suffix "-HF"
- Lead Free Finish/RoHS Compliant (Note1) ("P"Suffix Designates Compliant. See Ordering Information)
- · Epoxy Meets UL 94 V-0 Flammability Rating
- Moisture Sensitivity Level 1
- High Surge Overload Rating

## **Maximum Ratings**

- Operating Junction Temperature Range: -55°C to +150°C
- Storage Temperature Range: -55°C to +150°C
- Typical Thermal Resistance:2.2°C/W Junction To Case(Heatsink)

## **Mechanical Data**

• Mounting Torque: 5in-lbs

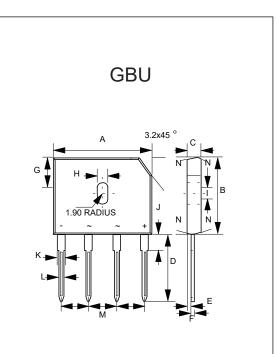
MCC Part Number	Device Marking	Maximum Recurrent Peak Reverse Voltage	Maximum RMS Voltage	Maximum DC Blocking Voltage
GBU15A	GBU15A	50V	35V	50V
GBU15B	GBU15B	100V	70V	100V
GBU15D	GBU15D	200V	140V	200V
GBU15G	GBU15G	400V	280V	400V
GBU15J	GBU15J	600V	420V	600V
GBU15K	GBU15K	800V	560V	800V
GBU15M	GBU15M	1000V	700V	1000V

## Electrical Characteristics @ 25°C Unless Otherwise Specified

Maximum Average Forward Current (With Heatsink)	I <sub>F(AV)</sub>	15A	T <sub>C</sub> = 100°C	
Peak Forward Surge Current	I <sub>FSM</sub>	240A 480A	8.3ms,Half Sine 1.0ms,Half Sine	
Maximum Instantaneous Forward Voltage	V <sub>F</sub>	1.1V	At 7.5A DC	
Maximum DC Reverse Current At Rated DC Blocking Voltage	I <sub>R</sub>	5μΑ 500μΑ	T <sub>A</sub> = 25°C T <sub>A</sub> = 125°C	
Typical Junction Capacitance	CJ	70pF	Measured at 1.0MHz, V <sub>R</sub> =4.0V	
Rating for Fusing	l²t	240A <sup>2</sup> s 198.5A <sup>2</sup> s	t<8.3ms t<1.0ms	

Note: 1. High Temperature Solder Exemption Applied, See EU Directive Annex Notes 7

# 15 Amp Single Phase Glass Passivated Bridge Rectifiers 50 to 1000 Volts



DIMENSIONS					
DIM	INCHES		MM		NOTE
	MIN	MAX	MIN	MAX	
А	0.860	0.880	21.80	22.30	
В	0.720	0.740	18.30	18.80	
С	0.130	0.142	3.30	3.60	
D	0.690	0.717	17.50	18.20	
Е	0.030	0.039	0.76	1.00	
F	0.018	0.024	0.46	0.60	
G	0.290	0.310	7.40	7.90	
Н	0.140	0.160	3.50	4.10	
Ι	0.065	0.085	1.65	2.16	
J	0.060	0.096	1.52	2.45	
Κ	0.077	0.098	1.95	2.50	
L	0.040	0.050	1.02	1.27	
Μ	0.190	0.210	4.83	5.33	
Ν	7.0° TYPICAL				



## **Curve Characteristics**

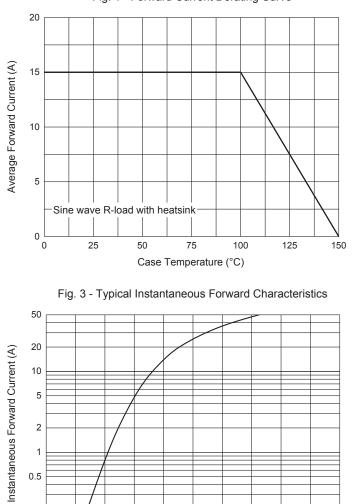


Fig. 1 - Forward Current Derating Curve

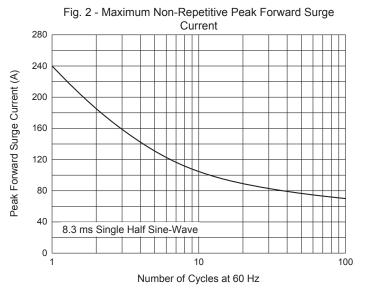
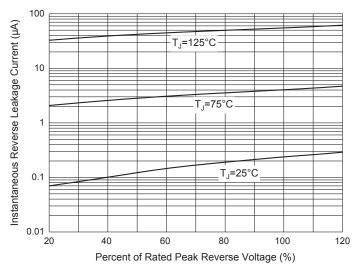


Fig. 4 - Typical Reverse Leakage Characteristics



0.5

0.2

0.1 ∟ 0.6

0.8

1.0

Instantaneous Forward Voltage (V)

1.2

T<sub>J</sub>=25°C

1.6

1.4



## **Ordering Information**

Device	Packing		
Part Number-BP	Bulk:20pcs/Tube,1Kpcs/Box,2Kpcs/Carton		

Note : Adding "-HF" Suffix For Halogen Free, eg. Part Number-BP-HF

## \*\*\*IMPORTANT NOTICE\*\*\*

*Micro Commercial Components Corp.* reserves the right to make changes without further notice to any product herein to make corrections, modifications, enhancements, improvements, or other changes. *Micro Commercial Components Corp*. does not assume any liability arising out of the application or use of any product described herein; neither does it convey any license under its patent rights, nor the rights of others. The user of products in such applications shall assume all risks of such use and will agree to hold *Micro Commercial Components Corp*. and all the companies whose products are represented on our website, harmless against all damages. *Micro Commercial Components Corp*. products are sold subject to the general terms and conditions of commercial sale, as published at

https://www.mccsemi.com/Home/TermsAndConditions.

## \*\*\*LIFE SUPPORT\*\*\*

MCC's products are not authorized for use as critical components in life support devices or systems without the express written approval of Micro Commercial Components Corporation.

## \*\*\*CUSTOMER AWARENESS\*\*\*

Counterfeiting of semiconductor parts is a growing problem in the industry. Micro Commercial Components (MCC) is taking strong measures to protect ourselves and our customers from the proliferation of counterfeit parts. MCC strongly encourages customers to purchase MCC parts either directly from MCC or from Authorized MCC Distributors who are listed by country on our web page cited below. Products customers buy either from MCC directly or from Authorized MCC Distributors are genuine parts, have full traceability, meet MCC's quality standards for handling and storage. **MCC will not provide any warranty coverage or other assistance for parts bought from Unauthorized Sources**. MCC is committed to combat this global problem and encourage our customers to do their part in stopping this practice by buying direct or from authorized distributors.

# **X-ON Electronics**

Largest Supplier of Electrical and Electronic Components

Click to view similar products for Bridge Rectifiers category:

Click to view products by Micro Commercial Components (MCC) manufacturer:

Other Similar products are found below :

 MB2510
 MB252
 MB356G
 MB358G
 GBJ1504-BP
 GBU15J-BP
 GBU15K-BP
 GBU4A-BP
 GBU6B-E3/45
 GSIB680-E3/45
 DB101-BP

 DF01
 DF10SA-E345
 BU1508-E3/45
 KBPC50-10S
 RS405GL-BP
 G5SBA60-E3/51
 GBU10J-BP
 GBU6M
 GBU8D-BP
 GBU8J-BP

 2KBB10
 36MB140A
 TB102M
 MB1510
 MB258
 MB6M-G
 MB86
 TL401G
 MDA920A2
 TU602
 TU810
 MP501W-BP
 MP502-BP

 BR101-BP
 BR84DTP204
 BU2008-E3/51
 KBPC10/15/2501WP
 KBPC25-02
 VS-2KBB60
 DF06SA-E345
 DF1510S
 VS-40MT160PAPBF

 W02M
 GBL02-E3/45
 GBU4G-BP
 GBU6B-E3/51
 GSIB15A80-E3/45
 DB104-BP