

Features

- Advanced Trench MOSFET Process Technology
- Ultra Low On-Resistance with Low Gate Charge
- · Epoxy Meets UL 94 V-0 Flammability Rating
- · Moisture Sensitivity Level 1
- · Halogen Free. "Green" Device (Note 1)
- Lead Free Finish/RoHS Compliant ("P" Suffix Designates RoHS Compliant. See Ordering Information)

Maximum Ratings

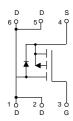
- Operating Junction Temperature Range : -55°C to +150°C
- Storage Temperature Range: -55°C to +150°C
- Thermal Resistance: 50°C/W Junction to Ambient(Note 2)
- Thermal Resistance: 6.9°C/W Junction to Case^(Note 2)

Parameter	Symbol	Rating	Unit		
Drain-Source Voltage	V _{DS}	-12	V		
Gate-Source Volltage		V_{GS}	±8	V	
Continuous Drain Current		I _D	-16	Α	
Pulsed Drain Current ^(Note 3)		I _{DM}	-65	Α	
Total Power Dissipation	T _A =25°C ^(Note 4)	- P _D	2.5	W	
	T _C =25°C ^(Note 5)		18	"	

Note:

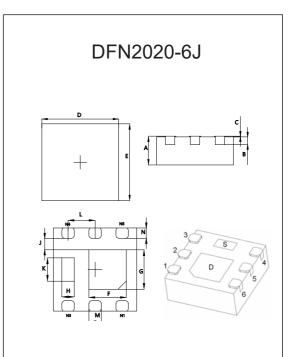
- 1. Halogen free "Green" products are defined as those which contain <900ppm bromine, <900ppm chlorine (<1500ppm total Br + Cl) and <1000ppm antimony compounds.
- 2. Surface Mounted on FR4 Board, t<10 sec.
- 3. Repetitive Rating: Pulse Width Limited by Maximum Junction Temperature.
- 4. This Test is Performed With No Heat Sink at T_A=25°C.
- 5. This Test is Performed With Infinite Heat Sink at T_C =25°C.

Internal Structure



Marking:1216

P-CHANNEL MOSFET



DIMENSIONS					
DIM INCH		HES MM		IM	NOTE
DIIVI	MIN	MAX	MIN	MAX	NOTE
Α	0.028	0.032	0.700	0.800	
В	0.008		0.203		TYP.
С	0.000	0.002	0.000	0.050	
D	0.076	0.082	1.924	2.076	
Е	0.076	0.082	1.924	2.076	
F	0.031	0.039	0.800	1.000	
G	0.033	0.041	0.850	1.050	
Н	0.008	0.016	0.200	0.400	
J	0.008		0.200		
K	0.018	0.026	0.460	0.660	
L	0.026		0.650		TYP.
М	0.010	0.014	0.250	0.350	
N	0.007	0.013	0.174	0.326	



Electrical Characteristics @ 25°C (Unless Otherwise Specified)

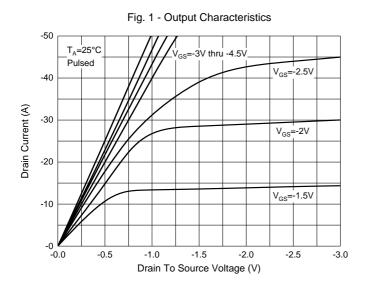
Parameter	Symbol	Test Conditions	Min	Тур	Max	Unit	
Static Characteristics							
Drain-Source Breakdown Voltage	V _{(BR)DSS}	V _{GS} =0V, I _D =-250μA	-12			V	
Gate-Source Leakage Current	I _{GSS}	V _{DS} =0V, V _{GS} =±8V			±100	nA	
Zero Gate Voltage Drain Current	I _{DSS}	V _{DS} =-12V, V _{GS} =0V			-1	μA	
Gate-Threshold Voltage ^(Note 6)	V _{GS(th)}	V _{DS} =V _{GS} , I _D =-250μA	-0.4	-0.7	-1	V	
Drain-Source On-Resistance ^(Note 6)	R _{DS(on)}	V _{GS} =-4.5V, I _D =-6.7A		21		m0	
		V _{GS} =-2.5V, I _D =-6.2A			27	- mΩ	
Diode Forward Voltage	V _{SD}	V _{GS} =0V, I _S =-8A			-1.2	V	
Forward tranconductance ^(Note 6)	g _{FS}	V _{DS} =-10V, I _D =-6.7A		40		S	
Dynamic Characteristics(Note 7)							
Input Capacitance	C _{iss}			2700		pF	
Output Capacitance	C _{oss}	V _{DS} =-10V,V _{GS} =0V,f=1MHz		680			
Reverse Transfer Capacitance	C _{rss}			590			
Total Gate Charge	Q _g	V _{DS} =-6V,V _{GS} =-8V,I _D =-10A		60	100		
				35	48	nC	
Gate-Source Charge	Q_{gs}	V _{DS} =-6V,V _{GS} =-4.5V,I _D =-10A		5			
Gate-Drain Charge	Q_{gd}			10			

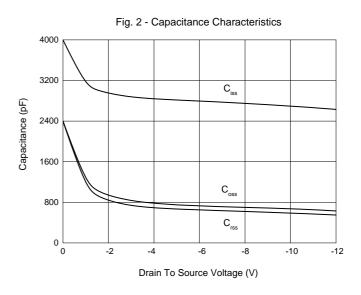
Note 6. Pulse Test : Pulse Width≤300µs, Duty Cycle ≤ 2%.

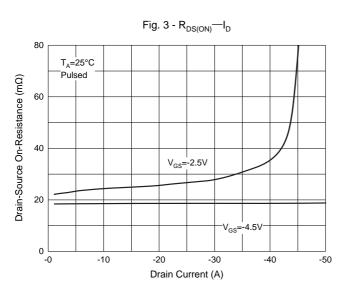
^{7.} Guaranteed by Design, Not Subject to Production Testing.

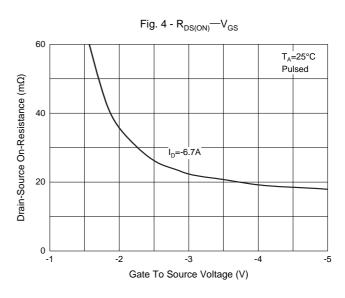


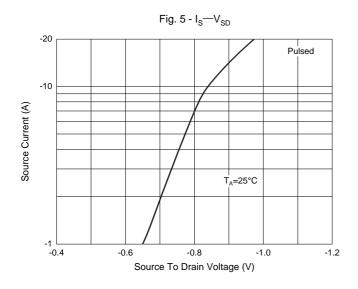
Curve Characteristics

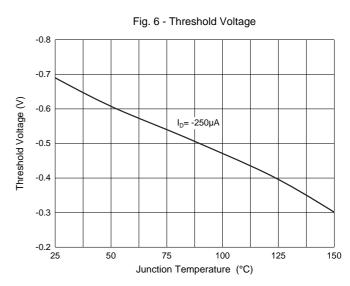














Ordering Information

Device	Packing	
Part Number-TP	Tape&Reel: 3Kpcs/Reel	

IMPORTANT NOTICE

Micro Commercial Components Corp. reserves the right to make changes without further notice to any product herein to make corrections, modifications, enhancements, improvements, or other changes. **Micro Commercial Components Corp**. does not assume any liability arising out of the application or use of any product described herein; neither does it convey any license under its patent rights, nor the rights of others. The user of products in such applications shall assume all risks of such use and will agree to hold **Micro Commercial Components Corp**, and all the companies whose products are represented on our website, harmless against all damages. **Micro Commercial Components Corp**, products are sold subject to the general terms and conditions of commercial sale, as published at

https://www.mccsemi.com/Home/TermsAndConditions.

LIFE SUPPORT

MCC's products are not authorized for use as critical components in life support devices or systems without the express written approval of Micro Commercial Components Corporation.

CUSTOMER AWARENESS

Counterfeiting of semiconductor parts is a growing problem in the industry. Micro Commercial Components (MCC) is taking strong measures to protect ourselves and our customers from the proliferation of counterfeit parts. MCC strongly encourages customers to purchase MCC parts either directly from MCC or from Authorized MCC Distributors who are listed by country on our web page cited below. Products customers buy either from MCC directly or from Authorized MCC Distributors are genuine parts, have full traceability, meet MCC's quality standards for handling and storage. MCC will not provide any warranty coverage or other assistance for parts bought from Unauthorized Sources. MCC is committed to combat this global problem and encourage our customers to do their part in stopping this practice by buying direct or from authorized distributors.

X-ON Electronics

Largest Supplier of Electrical and Electronic Components

Click to view similar products for MOSFET category:

Click to view products by Micro Commercial Components (MCC) manufacturer:

Other Similar products are found below:

614233C 648584F IRFD120 JANTX2N5237 FCA20N60_F109 FDZ595PZ 2SK2545(Q,T) 405094E 423220D TPCC8103,L1Q(CM MIC4420CM-TR VN1206L 614234A 715780A NTNS3166NZT5G SSM6J414TU,LF(T 751625C BUK954R8-60E NTE6400 SQJ402EP-T1-GE3 2SK2614(TE16L1,Q) 2N7002KW-FAI DMN1017UCP3-7 EFC2J004NUZTDG ECH8691-TL-W FCAB21350L1 P85W28HP2F-7071 DMN1053UCP4-7 NTE221 NTE222 NTE2384 NTE2903 NTE2941 NTE2945 NTE2946 NTE2960 NTE2967 NTE2969 NTE2976 NTE6400A NTE2910 NTE2916 NTE2956 NTE2911 DMN2080UCB4-7 TK10A80W,S4X(S SSM6P69NU,LF DMP22D4UFO-7B DMN1006UCA6-7 DMN16M9UCA6-7