

Features

- Halogen Free. "Green" Device (Note 1)
- · AEC-Q101 Qualified
- Moisture Sensitivity Level 1
- Epoxy Meets UL 94 V-0 Flammability Rating
- Lead Free Finish/RoHS Compliant ("P" Suffix Designates RoHS Compliant. See Ordering Information)

Maximum Ratings @ 25°C Unless Otherwise Specified

• Operating Junction Temperature Range: -55°C to +150°C

Storage Temperature Range: -55°C to +150°C

• Thermal Resistance: 357°C/W Junction to Ambient

• Thermal Resistance: 185°C/W Junction to Case

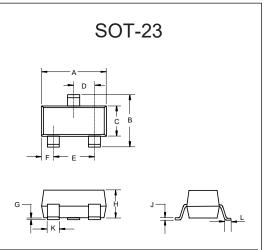
Parameter	Symbol	Rating	Unit
Collector-Base Voltage	V _{CBO}	60	V
Collector-Emitter Voltage	V _{CEO}	40	V
Emitter-Base Voltage	V_{EBO}	6	V
Collector Current	I _C	200	mA
Collector Power Dissipation	Pc	350	mW

Note: 1. Halogen free "Green" products are defined as those which contain <900ppm bromine, <900ppm chlorine (<1500ppm total Br + Cl) and <1000ppm antimony compounds.

Internal Structure

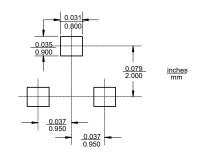


NPN General Purpose Amplifier



DIMENSIONS									
DIM	INC	HES	M	М	NOTE				
Dilvi	MIN	MAX	MIN	MAX	NOIL				
Α	0.110	0.120	2.80	3.04					
В	0.083	0.104	2.10	2.64					
С	0.047	0.055	1.20	1.40					
D	0.034	0.041	0.85	1.05					
E	0.067	0.083	1.70	2.10					
F	0.018	0.024	0.45	0.60					
G	0.0004	0.006	0.01	0.15					
Н	0.035	0.043	0.90	1.10					
J	0.003	0.007	0.08	0.18					
K	0.012	0.020	0.30	0.51					
L	0.007	0.020	0.20	0.50					

Suggested Solder Pad Layout





Electrical Characteristics @ 25°C Unless Otherwise Specified

Parameter	Symbol	Min	Тур	Max	Units	Conditions
Collector-Base Breakdown Voltage	V _{(BR)CBO}	60			V	I _C =10μA, I _E =0
Collector-Emitter Breakdown Voltage ⁽²⁾	V _{(BR)CEO}	40			V	I _C =1mA, I _B =0
Emitter-Base Breakdown Voltage	V _{(BR)EBO}	6			V	I _E =10μA, I _C =0
Collector-Base Cutoff Current	I _{CBO}			50	nA	V_{CB} =30V, I_E =0
Collector Cutoff Current	I _{CEX}			50	nA	V _{CE} =30V, V _{BE} =3V
	h _{FE(1)}	40				V _{CE} =1V, I _C =0.1mA
	h _{FE(2)}	70				V _{CE} =1V, I _C =1mA
DC Current Gain ⁽²⁾	h _{FE(3)}	100		300		V _{CE} =1V, I _C =10mA
	h _{FE(4)}	60				V _{CE} =1V, I _C =50mA
	h _{FE(5)}	30				V _{CE} =1V, I _C =100mA
Collector Emitter Seturation Valtage				0.2	V	I _C =10mA, I _B =1mA
Collector-Emitter Saturation Voltage	V _{CE(sat)}			0.3	V	I _C =50mA, I _B =5mA
Page Emitter Saturation Voltage	W	0.65		0.85	V	I _C =10mA, I _B =1mA
Base-Emitter Saturation Voltage	V _{BE(sat)}			0.95	V	I _C =50mA, I _B =5mA
Transition Frequency	f _T	300			MHz	V _{CE} =20V, I _C =10mA, f=100MHz
Output Capacitance	C _{cbo}			4.0	pF	V _{CB} =5V, I _E =0, f=1MHz,
Input Capacitance	C _{ibo}			8.0	pF	V _{BE} =0.5V, I _C =0, f=1MHz,
Noise Figure	NF			5	dB	V_{CE} =5V, I_{C} =0.1mA
Troise Figure	141				ub.	R_S =1K Ω , f=10Hz to 15.7KHz
Delay Time	t _d			35	ns	V_{CC} =3V, I_{C} =10mA
Rise Time	t _r			35	ns	V_{BE} =0.5V, I_{B1} =1mA
Storage Time	t _s			200	ns	V_{CC} =3V, I_{C} =10mA
Fall Time	t _f			50	ns	$I_{B1}=I_{B2}=1mA$

Note: 2. Pulse Width ≤ 300µs, Duty Cycle≤2.0%

Marking Information



1AM=Product Type Marking Code Y=Date Code Marking

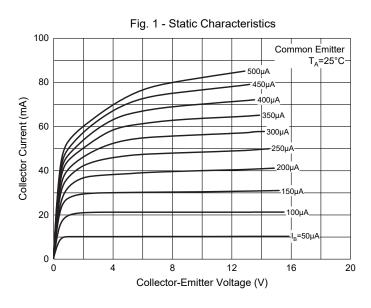
Date code Key (2 years a cycle)

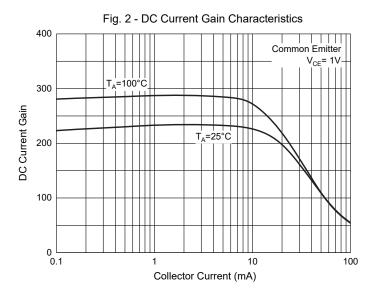
Year		2011										
Month	Jan	Feb	Mar	Apr	May	Jun	Jul	Aug	Sep	Oct	Nov	Dec
Code	J	0	L	С	K	В	Р	D	М	Е	G	F

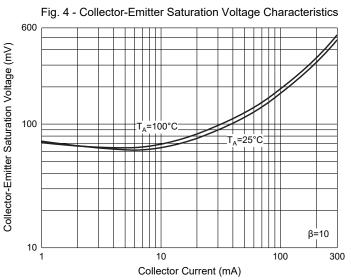
Year	2012											
Month	Jan	Jan Feb Mar Apr May Jun Jul Aug Sep Oct Nov Dec										
Code	W	Ν	Υ	Т	R	Н	Α		J	Х	Z	S

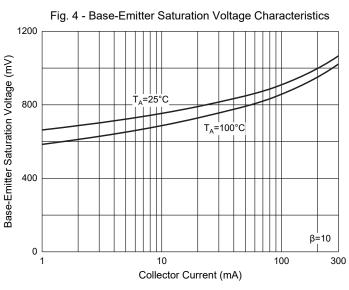


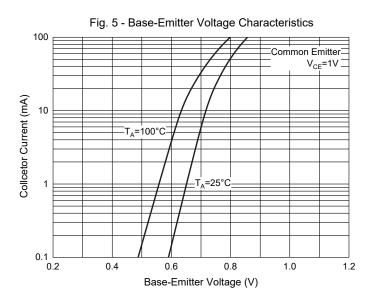
Curve Characteristics

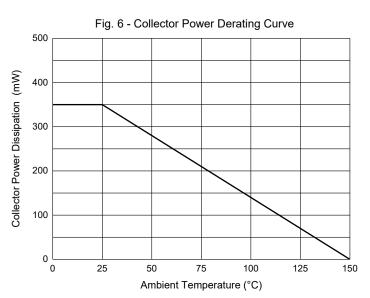














Ordering Information

Device	Packing
Part Number-TP	Tape&Reel: 3Kpcs/Reel

IMPORTANT NOTICE

Micro Commercial Components Corp. reserves the right to make changes without further notice to any product herein to make corrections, modifications, enhancements, improvements, or other changes. **Micro Commercial Components Corp**. does not assume any liability arising out of the application or use of any product described herein; neither does it convey any license under its patent rights, nor the rights of others. The user of products in such applications shall assume all risks of such use and will agree to hold **Micro Commercial Components Corp**, and all the companies whose products are represented on our website, harmless against all damages.

LIFE SUPPORT

MCC's products are not authorized for use as critical components in life support devices or systems without the express written approval of Micro Commercial Components Corporation.

CUSTOMER AWARENESS

Counterfeiting of semiconductor parts is a growing problem in the industry. Micro Commercial Components (MCC) is taking strong measures to protect ourselves and our customers from the proliferation of counterfeit parts. MCC strongly encourages customers to purchase MCC parts either directly from MCC or from Authorized MCC Distributors who are listed by country on our web page cited below. Products customers buy either from MCC directly or from Authorized MCC Distributors are genuine parts, have full traceability, meet MCC's quality standards for handling and storage. MCC will not provide any warranty coverage or other assistance for parts bought from Unauthorized Sources. MCC is committed to combat this global problem and encourage our customers to do their part in stopping this practice by buying direct or from authorized distributors.

Rev.3-2-08012020 4/4 MCCSEMI.COM

X-ON Electronics

Largest Supplier of Electrical and Electronic Components

Click to view similar products for Bipolar Transistors - BJT category:

Click to view products by Micro Commercial Components (MCC) manufacturer:

Other Similar products are found below:

619691C MCH4017-TL-H MJ15024/WS MJ15025/WS BC546/116 BC556/FSC BC557/116 BSW67A HN7G01FU-A(T5L,F,T NJVMJD148T4G NSVMMBT6520LT1G NTE187A NTE195A NTE2302 NTE2330 NTE2353 NTE316 IMX9T110 NTE63 NTE65 C4460 SBC846BLT3G 2SA1419T-TD-H 2SA1721-O(TE85L,F) 2SA1727TLP 2SA2126-E 2SB1202T-TL-E 2SB1204S-TL-E 2SC5488A-TL-H 2SD2150T100R SP000011176 FMC5AT148 2N2369ADCSM 2SB1202S-TL-E 2SC2412KT146S 2SC4618TLN 2SC5490A-TL-H 2SD1816S-TL-E 2SD1816T-TL-E CMXT2207 TR CPH6501-TL-E MCH4021-TL-E BC557B TTC012(Q) BULD128DT4 JANTX2N3810 Jantx2N5416 US6T6TR KSF350 068071B