

### **Features**

- · The Complementary PNP Types are the TIP32 Respectively
- Halogen Free Available Upon Request By Adding Suffix "-HF"
- · Moisture Sensitivity Level 1
- · Epoxy Meets UL 94 V-0 Flammability Rating
- Lead Free Finish/RoHS Compliant(Note 1) ("P" Suffix Designates RoHS Compliant. See Ordering Information)

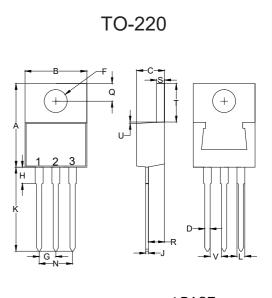
## Maximum Ratings @ 25°C Unless Otherwise Specified

- Operating Junction Temperature Range: -65°C to +150°C
- Storage Temperature Range: -65°C to +150°C
- Thermal Resistance: 3.125°C/W Junction to Case
- Thermal Resistance: 62.5°C/W Junction to Ambient

Parameter	Symbol	Rating	Unit	
Collector-Base Voltage	TIP31		40	V
	TIP31A	V	60	
	TIP31B	V <sub>CBO</sub>	80	
	TIP31C		100	
	TIP31		40	V
Collector-Emitter Voltage	TIP31A	V <sub>CEO</sub>	60	
	TIP31B	V CEO	80	
	TIP31C		100	
Emitter-Base Voltage	V <sub>EBO</sub>	5	V	
Continuous Collector C	I <sub>C</sub>	3	А	
Peak Collector Current	I <sub>CM</sub>	5	А	
Base Current	I <sub>B</sub>	1	А	
Power Dissipation @To	P <sub>D</sub>	40	W	
Power Dissipation @TA	$P_{D}$	2	W	

Note: 1.High Temperature Solder Exemption Applied, see EU Directive Annex 7.

# NPN Silicon Power Transistors



1.BASE 2.COLLECTOR 3.EMITTER

	DIMENSIONS				
DIM INCHES		HES	M	IM	NOTE
DIIVI	MIN	MAX	MIN	MAX	NOTE
Α	0.560	0.625	14.22	15.88	
В	0.380	0.420	9.65	10.67	
С	0.140	0.190	3.56	4.82	
D	0.020	0.045	0.51	1.14	
F	0.139	0.161	3.53	4.09	Ф
G	0.090	0.110	2.29	2.79	
Н		0.250		6.35	
J	0.012	0.025	0.30	0.64	
K	0.500	0.580	12.70	14.73	
L	0.045	0.060	1.14	1.52	
N	0.190	0.210	4.83	5.33	
Q	0.100	0.135	2.54	3.43	
R	0.080	0.115	2.04	2.92	
S	0.045	0.055	1.14	1.39	
Т	0.230	0.270	5.84	6.86	
U		0.050		1.27	
V	0.045		1.15		



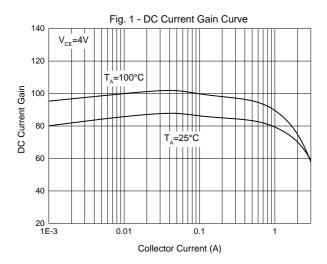
# Electrical Characteristics @ $T_A$ =25°C Unless Otherwise Specified

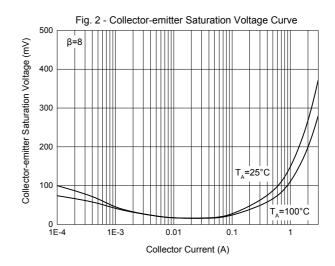
Parameter		Symbol	Min	Тур	Max	Units	Conditions
Collector-Emitter Breakdown Voltage	TIP31	V <sub>(BR)CEO</sub>	40			V	I <sub>C</sub> =30mA, I <sub>B</sub> =0
	TIP31A		60				
	TIP31B		80				
	TIP31C		100				
Collector Cutoff Current	TIP31	I <sub>CES</sub>			200	μΑ	V <sub>CE</sub> =40V, V <sub>EB</sub> =0
	TIP31A				200	μΑ	V <sub>CE</sub> =60V, V <sub>EB</sub> =0
	TIP31B				200	μΑ	V <sub>CE</sub> =80V, V <sub>EB</sub> =0
	TIP31C				200	μΑ	V <sub>CE</sub> =100V, V <sub>EB</sub> =0
Collector Cutoff Current	TIP31	I <sub>CEO</sub>			300	μΑ	$V_{CE}$ =30V, $I_{B}$ =0
	TIP31A				300	μΑ	$V_{CE}$ =30V, $I_{B}$ =0
	TIP31B				300	μΑ	$V_{CE}$ =60V, $I_{B}$ =0
	TIP31C				300	μA	$V_{CE}$ =60V, $I_{B}$ =0
Emitter Cutoff Current		I <sub>EBO</sub>			1	mA	$V_{EB}=5V$ , $I_{C}=0$
DC Current Gain		h <sub>FE(1)</sub>	25				$V_{CE}=4V$ , $I_{C}=1A$
		h <sub>FE(2)</sub>	10		75		$V_{CE}=4V$ , $I_{C}=3A$
Collector-Emitter Saturation Voltage		V <sub>CE(sat)</sub>			1.2	V	I <sub>C</sub> =3A, I <sub>B</sub> =0.375A
Base-Emitter Voltage		$V_{BE}$			1.8	V	$V_{CE}=4V, I_{C}=3A$
Transition Frequency		f <sub>T</sub>	3			MHz	V <sub>CE</sub> =10V, I <sub>C</sub> =500mA

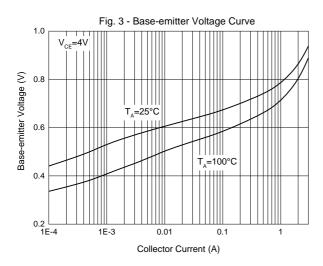
Rev.3-2-01132020 2/4 MCCSEMI.COM

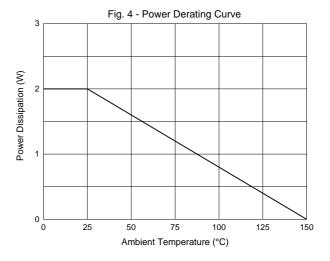


## **Curve Characteristics**











## **Ordering Information**

Device	Packing
Part Number-BP	Bulk: 1Kpcs/Box

Note: Adding "-HF" Suffix for Halogen Free, eg. Part Number-BP-HF

#### \*\*\*IMPORTANT NOTICE\*\*\*

**Micro Commercial Components Corp**. reserves the right to make changes without further notice to any product herein to make corrections, modifications, enhancements, improvements, or other changes. **Micro Commercial Components Corp**. does not assume any liability arising out of the application or use of any product described herein; neither does it convey any license under its patent rights, nor the rights of others. The user of products in such applications shall assume all risks of such use and will agree to hold **Micro Commercial Components Corp**, and all the companies whose products are represented on our website, harmless against all damages.

#### \*\*\*LIFE SUPPORT\*\*\*

MCC's products are not authorized for use as critical components in life support devices or systems without the express written approval of Micro Commercial Components Corporation.

#### \*\*\*CUSTOMER AWARENESS\*\*\*

Counterfeiting of semiconductor parts is a growing problem in the industry. Micro Commercial Components (MCC) is taking strong measures to protect ourselves and our customers from the proliferation of counterfeit parts. MCC strongly encourages customers to purchase MCC parts either directly from MCC or from Authorized MCC Distributors who are listed by country on our web page cited below. Products customers buy either from MCC directly or from Authorized MCC Distributors are genuine parts, have full traceability, meet MCC's quality standards for handling and storage. MCC will not provide any warranty coverage or other assistance for parts bought from Unauthorized Sources. MCC is committed to combat this global problem and encourage our customers to do their part in stopping this practice by buying direct or from authorized distributors.

Rev.3-2-01132020 4/4 MCCSEMI.COM

## **X-ON Electronics**

Largest Supplier of Electrical and Electronic Components

Click to view similar products for Bipolar Transistors - BJT category:

Click to view products by Micro Commercial Components (MCC) manufacturer:

Other Similar products are found below:

619691C MCH4017-TL-H BC546/116 BC557/116 BSW67A NTE158 NTE187A NTE195A NTE2302 NTE2330 NTE63 C4460

2SA1419T-TD-H 2SA1721-O(TE85L,F) 2SA2126-E 2SB1204S-TL-E 2SC5488A-TL-H 2SD2150T100R SP000011176 FMMTA92QTA

2N2369ADCSM 2SC2412KT146S 2SC5490A-TL-H 2SD1816S-TL-E 2SD1816T-TL-E CMXT2207 TR CPH6501-TL-E MCH4021-TL-E

US6T6TR 732314D CMXT3906 TR CPH3121-TL-E CPH6021-TL-H 873787E UMX21NTR EMT2T2R MCH6102-TL-E FP204-TL-E

NJL0302DG 2N3583 2SA1434-TB-E 2SC3143-4-TB-E 2SD1621S-TD-E NTE103 30A02MH-TL-E NSV40301MZ4T1G NTE101 NTE13

NTE15 NTE16001