



 $50\Omega$ DC to 18 GHz

# The Big Deal

- Hand formable with tight bend radius
- SMA-F bulkhead connector at one end
- Excellent Return Loss and Insertion Loss
- Ideal for interconnect of assembled systems

CASE STYLE: KP1567-XX

XX= cable length in inches

## **Product Overview**

The 086 SBSM Series Hand-Flex Coaxial Cables are ideal for interconnection of coaxial components or subsystems to equipment racks. The construction includes a silver-plated copper-clad steel center conductor which maintains the shape after bending. The outer shield is copper braid, tin soaked, which minimizes signal leakage and at the same time flexible for easy bend. Dielectric is low loss PTFE. Connectors have passivated stainlesssteel coupling nut over a gold plated connector body. SMA-M connector has gold plated, brass center conductor and SMA-F has gold plated BeCuB center conductor.

# **Key Features**

Feature	Advantages
Hand-Formable RF Cables	The 086 Series Hand-Flex cables are hand formable making them ideal for use integrating coaxial components and sub-assemblies without the need for special cable-bending tools and alleviating the risk of damage during the bending process typical of semi-rigid coaxial cable assemblies.
SMA-F bulkhead connector at one end	Mounts directly on equipment racks eliminating need for bulkhead adapter, thereby improving reliability.
Tight Bend Radius	Capable of only 6mm bend radius, the 086 Hand Flex series is able to make connections in tight spaces making these cables ideal for dense system integration.
Excellent Return loss	Supporting typical return loss of 26 dB to 6 GHz and 19 dB to 18 GHz, the 086 Series Hand-Flex Cables are ideally suited for interconnecting a wide variety of RF components while minimizing VSWR ripple contribution due to mating cables & connectors.
Good Power Handling Capability: • 211W at 0.5 GHz • 35W at 18 GHz	Mini-Circuits 086 Cable series can support medium to high RF power levels enabling these cables to be used in the transmit path. (power rating is at sea-level altitudes)
Built in Anti-torque nut	Mini-Circuits 086 Series Hand Flex cables include an anti-torque feature to support the straight SMA connector body during installation alleviating risk of stress to the connector/cable interface.

A. Performance and quality attributes and conditions not expressly stated in this specification document are intended to be excluded and do not form a part of this specification document.

B. Electrical specifications and performance data contained in this specification document are based on Mini-Circuit's applicable established test performance criteria and measurement instructions.

C. The parts covered by this specification document are subject to Mini-Circuits standard limited warranty and terms and conditions (collectively, "Standard Terms"); Purchasers of this part are entitled to the rights and benefits contained therein. For a full statement of the Standard Terms and the exclusive rights and remedies thereunder, please visit Mini-Circuits' website at www.ninicircuits.com/MCLStore/terms.jsp



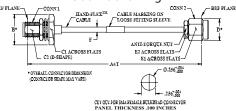
#### $50\Omega$ 6 inch DC to 18 GHz

#### Maximum Ratings

maximum macings				
Operating Temperature	-	-55°C to 105°C		
Storage Temperature	-	-55°C to 105°C		
Power Handling at 25°C,	211W	at	0.5 GHz	
Sea Level	150W	at	1 GHz	
	101W	at	2 GHz	
	59W	at	6 GHz	
	45W	at	10 GHz	
	35W	at	18 GHz	

Permanent damage may occur if any of these limits are exceeded.

## **Outline Drawing**



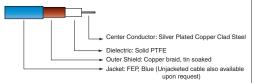
#### Outline Dimensions ( in)th C1 C2 D 6.0 .438 .232 .51 .36 152.40 12.95 11.13 5.89 9.14 F **E1** E2 wt .313 250 108 0.05 grams

2.75

1.27

8.74

### Cable Construction



Connectors: Coupling Nut: Stainless Steel Passivated Body: Stainless Steel Gold Plated Center Pin: Brass, Gold Plated (SMA-M) and BeCuB Gold Plated (SMA-F)

# · Wideband frequency coverage, DC to 18 GHz

Generic photo used for illustration purposes only

### CASE STYLE: KP1567-6

086-6SBSM+

Connector	S	Model
Conn1	Conn2	
SMA-Male	SMA-Female Bulkhead	086-6SBSM+

#### +RoHS Compliant

The +Suffix identifies RoHS Compliance. See our web site for RoHS Compliance methodologies and qualifications

## **Features**

- · Low Loss, 0.7 dB at 18 GHz
- Excellent Return Loss, 24 dB at 18 GHz
- · SMA-F bulkhead connector at one end
- · Hand formable to almost any custom shape without special bending tools
- 6mm bend radius for tight installations
- Anti-torque nut prevents cable stress during installation
- · Insulated outer jacket standard
- Connector interface, meets MIL-STD-348
- · Ideal for interconnect of assembled systems

### **Applications**

- Bulkhead connector mounts on front panel of equipment racks
- Replacement for custom bent 0.086" semi-rigid cables
- Communication receivers and transmitters
- · Military and aerospace system
- · Environmental and test chambers

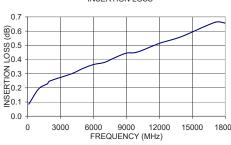
## Electrical Specifications at 25°C

Parameter	Condition (GHz)	Min.	Тур.	Max.	Unit
Frequency Range		DC		18	GHz
Length <sup>1</sup>			6		inches
	DC - 2	_	0.12	0.4	dB
Insertion Loss	2 - 6	_	0.21	0.6	
Insertion Loss	6 - 10	_	0.34	0.8	
	10 - 18	_	0.47	1.1	
Return Loss	DC - 2	23	40	_	
	2 - 6	23	39	_	dB
	6 - 10	17	32	_	
	10 - 18	16	27	_	

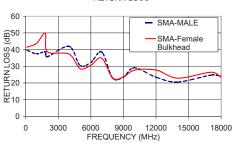
# Typical Performance Data

Frequency (MHz)	Insertion Loss (dB)	Return Loss (dB)		
(IVITZ)	(UB)			
			SMA-Female	
		SMA-Male	Bulkhead	
100	0.08	39.7	41.4	
1000	0.19	37.5	43.7	
1800	0.23	38.8	49.9	
2000	0.25	35.8	38.7	
4000	0.30	41.9	37.3	
5000	0.34	30.5	28.6	
6000	0.36	32.3	30.7	
7000	0.38	38.5	34.9	
8000	0.41	23.0	23.0	
9000	0.44	23.6	23.5	
10000	0.45	29.1	27.7	
12000	0.51	23.5	27.7	
14000	0.56	20.6	22.9	
17069	0.66	24.7	26.4	
18000	0.66	24.0	23.5	

#### 086-6SBSM+ INSERTION LOSS



#### 086-6SBSM+ **RETURN LOSS**



7.95

6.35

- A. Performance and quality attributes and conditions not expressly stated in this specification document are intended to be excluded and do not form a part of this specification document.

  B. Electrical specifications and performance data contained in this specification document are based on Mini-Circuit's applicable established test performance criteria and measurement ins.


  C. The parts covered by this specification document are subject to Mini-Circuits standard limited warranty and terms and conditions (collectively: "Standard Topod"). Durch teams at the conditions are subject to Mini-Circuits standard limited warranty and terms and conditions (collectively: "Standard Topod"). Durch teams at the conditions are subject to Mini-Circuits standard limited warranty and terms and conditions (collectively: "Standard Topod"). Durch teams at the collectively: "Standard Topod" (collectively: "Standard Topod"). Durch teams at the collectively: "Standard Topod" (collectively: "Standard Topod"). Durch teams at the collectively: "Standard Topod" (collectively: "Standard Topod"). Durch teams at the collectively: "Standard Topod" (collectively: "Standard Topod"). Durch teams at the collectively: "Standard Topod" (collectively: "Standard Topod"). Ferrormance and updany attributes and contained in this specification document are based on Mini-Circuit's applicable established test performance criteria and measurement instructions. The parts covered by this specification document are subject to Mini-Circuits standard limited warranty and terms and conditions (collectively, "Standard Terms"); Purchasers of this part are entitled to the rights and benefits contained therein. For a full statement of the Standard Terms and the exclusive rights and remedies thereunder, please visit Mini-Circuits' website at www.minicircuits.com/MCLStore/terms.jsp

# **Proper Cable Connection Using Anti-Torque Nut**


Mini-Circuits 086-series HandFlex™ interconnect cables are constructed with an anti-torque nut adjacent to the connector coupling nut. When used properly, this feature prevents possible damage to the cable due to torqueing and twisting when tightening the cable connector.

## To properly tighten the cable connector:

1) The cable connector includes a coupling nut which rotates to fasten the connector, and an anti-torque nut, which is fixed to prevent the cable from twisting during connection.



- 2) To properly tighten the cable, use a standard 1/4-inch open end wrench to brace the anti-torque nut.
- 3) Using a 5/16-inch open end wrench, rotate the coupling nut clockwise to tighten the cable connector.



\*NOTE: Mini-Circuits recommends using a 5/16-inch open end wrench calibrated to 8 inch-pounds maximum torque to prevent damage due to over-torqueing the connector.

A. Performance and quality attributes and conditions not expressly stated in this specification document are intended to be excluded and do not form a part of this specification document.

B. Electrical specifications and performance data contained in this specification document are based on Mini-Circuit's applicable established test performance criteria and account are subject to Mini-Circuit's attacked in this specification document. Ferrormance and updany authorities and contained in this specification document are based on Mini-Circuit's applicable established test performance criteria and measurement instructions. The parts covered by this specification document are subject to Mini-Circuit's standard limited warranty and terms and conditions (collectively, "Standard Terms"); Purchasers of this part are entitled to the rights and benefits contained therein. For a full statement of the Standard Terms and the exclusive rights and remedies thereunder, please visit Mini-Circuits' website at www.minicircuits.com/MCLStore/terms.jsp

# **X-ON Electronics**

Largest Supplier of Electrical and Electronic Components

Click to view similar products for RF Cable Assemblies category:

Click to view products by Mini-Circuits manufacturer:

Other Similar products are found below:

73-6352-10 73-6353-3 73-6364-6 R285001001 R288940004 R288940005 145111-05-12.00 1661-C-24 1801171170914KE 24P104C24J1-012 24P104C24P1-006 24P104C24P1-018 24P204C24J1-003 172-2150-EX 1800920920914PJ FCB-3030-ALT 21117-046 21117-050 PCX-24-50 24P103C24P2-003 25P203C25P2-003 PTWY-24-78 R284008001 R285001021 R285426000 R288940003 R288940008 RF179-74BJ3-77RP1-0305 4814-BB-24 5260-72 JT2N1-CL1-1F DLP-COAX1 4814-K-48 115101-09-06.00 CCNTN2-MM-LL335-26 73-6351-25 73-6352-3 73-6353-25 1800920920610PJ GD0BQ0BQ024.0 1-3636-600-5210 TL8A-11SMA-11SMA-01500-51 R284C0351060 R288940009 R288040009 R284C0351028 R288940002 9702-1SL-1 PT82NSMA 73-6353-10 R285020301W