

141 Model Series

The Big Deal

- Hand Formable
- Tight Bend Radius
- Excellent Return Loss and Insertion Loss
- · Ideal for interconnect of assembled systems

Product Overview

The 141 Series Hand-Flex Coaxial Cables are ideal for interconnection of coaxial components or sub-systems. The construction includes a silver-plated copper-clad steel center conductor which maintains the shape after bending. The outer shield is copper braid, tin soaked, which minimizes signal leakage and at the same time flexible for easy bend. Dielectric is low loss PTFE. Connectors have passivated stainless-steel coupling nut over a gold plated connector body and Silver Plated Copper Clad Steel.

Key Features

Feature	Advantages
Hand-Formable RF Cables	The 141 Series Hand-Flex cables are hand formable making them ideal for use integrating coaxial components and sub-assemblies without the need for special cable-bending tools and alleviating the risk of damage during the bending process typical of semi-rigid coaxial cable assemblies.
Tight Bend Radius	Capable of only 8mm bend radius, the 141 Hand Flex series is able to make connections in tight spaces making these cables ideal for dense system integration
Excellent Return loss	Supporting typical return loss of 30 dB to 6 GHz and 21 dB to 18 GHz, the 141 Series Hand-Flex Cables are ideally suited for interconnecting a wide variety of RF components while minimizing VSWR ripple contribution due to mating cables & connectors.
Good Power Handling Capability: • 546W at 0.5 GHz • 90W at 18 GHz	Mini-Circuits 141 Cable series can support medium to high RF power levels enabling these cables to be used in the transmit path. NOTE: power rating is at sea-level altitudes.
Built in Anti-torque nut	Mini-Circuits 141 Series Hand Flex cables include an anti-torque feature to support the connector body during installation alleviating risk of stress to the connector/cable interface.
Jacketed and Unjacketed options	Standard 141 Series cables include a blue FEP insulator jacket reducing the risk of accidental shorting of DC power lines or active pins during installation and operation. Un-jacketed versions are available upon request.



XX= cable length in inches

- Notes
- A Performance and quality attributes and conditions not expressly stated in this specification document are intended to be excluded and do not form a part of this specification document. B. Electrical specifications and performance data contained in this specification document are based on Mini-Circuit's applicable established test performance criteria and measurement instructions. C. The parts covered by this specification document are subject to Mini-Circuits standard limited warranty and terms and conditions (collectively, "Standard Terms"); Purchasers of this part are entitled to the rights and benefits contained therein. For a full statement of the Standard Terms and the exclusive rights and remedies thereunder, please visit Mini-Circuit's website at www.minicircuits.com/MCLStore/terms.jsp





DC to 18 GHz **50**Ω 5 inch

Maximum Ratings

Operating Temperature	-55°C to 105°C
Storage Temperature	-55°C to 105°C
Power Handling at 25°C,	546W at 0.5 GHz
Sea Level	387W at 1 GHz
	273W at 2 GHz
	156W at 6 GHz
	121W at 10 GHz
	90W at 18 GHz

Permanent damage may occur if any of these limits are exceeded.

Outline Drawing



Outline Dimensions (inch)

D	C2	C1	B	A
.36	.2 50	.315	.36	5.0
9.14	6.35	8.00	9.14	127.00
wt	T	F	E2	E1
grams	.05	.163±.004	.250	.315
10.32	1.27	4.14±0.10	6.35	8.00

Cable Construction



Typical Bending Capability



Features

- · Wideband frequency coverage, DC to 18 GHz
- Low Loss, 0.36 dB at 18 GHz
- Excellent Return Loss, 25 dB at 18 GHz · Hand formable to almost any custom shape without special bending tools
- · 8mm bend radius for tight installations
- · Anti-torque nut prevents cable stress during installation
- · Insulated outer jacket standard1
- · Ideal for interconnect of assembled systems

Applications

- Replacement for custom bent 0.141" semi-rigid cables
- · Communication receivers and transmitters
- Military and aerospace system
- · Environmental and test chambers



Generic photo used for illustration purposes only

CASE STYLE: KQ1506-5

Connectors Model 141-5SM+ SMA-Male

+RoHS Compliant

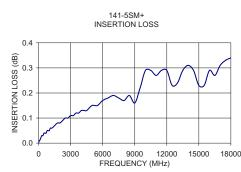
The +Suffix identifies RoHS Compliance. See our web site for RoHS Compliance methodologies and qualifications

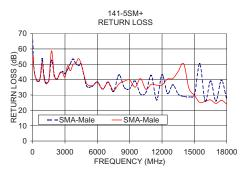
Electrical Specifications at 25°C

Min.	Тур.	Max.	Unit
DC		18	GHz
	5		inches
—	.03	.18	dB
_	.13	.33	
_	.19	.44	
_	.29	.61	
23	48	—	dB
23	43	—	
17	37	—	
17	32	—	
	17	17 32	17 32 —

Typical Performance Data

Frequency (MHz)	Insertion Loss (dB)	Return Loss (dB)		
		SMA-MALE	SMA-MALE	
10.0	0.01	65.97	52.21	
1000.0	0.05	45.78	43.79	
2000.0	0.08	43.01	41.97	
2500.0	0.10	43.99	43.69	
4000.0	0.13	50.56	50.40	
5000.0	0.15	35.91	37.55	
6000.0	0.17	38.54	38.13	
7000.0	0.19	38.36	38.23	
8000.0	0.17	43.18	37.21	
9000.0	0.16	34.18	39.77	
10000.0	0.29	30.50	40.70	
12000.0	0.29	43.31	36.55	
13000.0	0.24	36.68	40.73	
15000.0	0.23	29.68	29.82	
18000.0	0.34	27.08	24.02	





Rev. A M151107 141-5SM+ RS/CP/AM

200812 Page 2 of 3

Notes

A Performance and quality attributes and conditions not expressly stated in this specification document are intended to be excluded and do not form a part of this specification document. B. Electrical specifications and performance data contained in this specification document are based on Mini-Circuit's applicable established test performance criteria and measurement instructions. C. The parts covered by this specification document are subject to Mini-Circuits standard limited warranty and terms and conditions (collectively, "Standard Terms"); Purchasers of this part are entitled to the rights and benefits contained therein. For a full statement of the Standard Terms and the exclusive rights and remedies thereunder, please visit Mini-Circuit's website at www.minicircuits.com/WCLStore/terms.jsp

Proper Cable Connection Using Anti-Torgue Nut

Mini-Circuits 141-series HandFlex[™] interconnect cables are constructed with an anti-torque nut adjacent to the connector coupling nut. When used properly, this feature prevents possible damage to the cable due to torqueing and twisting when tightening the cable connector.

To properly tighten the cable connector:


1) The cable connector includes a coupling nut which rotates to fasten the connector, and an anti-torque nut, which is fixed to prevent the cable from twisting during connection.


- 2) To properly tighten the cable, use a standard 1/4-inch open end wrench to brace the anti-torque nut.
- 3) Using a 5/16-inch open end wrench, rotate the coupling nut clockwise to tighten the cable connector.

*NOTE: Mini-Circuits recommends using a 5/16-inch open end wrench calibrated to 8 inch-pounds maximum torque to prevent damage due to over-torqueing the connector.

A Performance and quality attributes and conditions not expressly stated in this specification document are intended to be excluded and do not form a part of this specification document. B. Electrical specifications and performance data contained in this specification document are based on Mini-Circuit's applicable established test performance criteria and measurement instructions. C. The parts covered by this specification document are subject to Mini-Circuits standard limited warranty and terms and conditions (collectively, "Standard Terms"); Purchasers of this part are entitled to the rights and benefits contained therein. For a full statement of the Standard Terms and the exclusive rights and remedies thereunder, please visit Mini-Circuit's website at www.minicircuits.com/MCLStore/terms.jsp







X-ON Electronics

Largest Supplier of Electrical and Electronic Components

Click to view similar products for RF Cable Assemblies category:

Click to view products by Mini-Circuits manufacturer:

Other Similar products are found below :

 73-6352-10
 73-6353-3
 73-6364-6
 R285001001
 R288940004
 R288940005
 145111-05-12.00
 1661-C-24
 1801171170914KE
 24P104C24J1

 012
 24P104C24P1-006
 24P104C24P1-018
 24P204C24J1-003
 172-2150-EX
 1800920920914PJ
 FCB-3030-ALT
 21117-046
 21117-050

 PCX-24-50
 24P103C24P2-003
 25P203C25P2-003
 PTWY-24-78
 R284008001
 R285001021
 R285426000
 R288940003
 R288940008
 RF179

 74BJ3-77RP1-0305
 4814-BB-24
 5260-72
 JT2N1-CL1-1F
 DLP-COAX1
 4814-K-48
 115101-09-06.00
 CCNTN2-MM-LL335-26
 73-6351-25

 73-6352-3
 73-6353-25
 1800920920610PJ
 GD0BQ0BQ024.0
 1-3636-600-5210
 TL8A-11SMA-11SMA-01500-51
 R284C0351060

 R288940009
 R288940002
 9702-1SL-1
 PT82NSMA
 73-6353-10
 R285020301W