

#### 1M DC to 40 GHz Low Loss

#### Maximum Ratings

maxiiiaiii i latii 195				
Operating Temperature	-55°C to +85°C			
Storage Temperature	-55°C to +85°C			
Power Handling at 25°C,	53W	at	2 GHz	
Sea Level	17W	at	18 GHz	
	15W	at 2	26.5 GHz	
	11W	at	40 GHz	
Coupling Nut Torque		1	1.09 N.M	
Permanent damage may occur if any of these limits are exceeded.				

## **Features**

- · extremely low insertion loss
- extra rugged construction includes protective shield and strain relief for longer life
- stainless steel 40 GHz connector for long mating-cycle life
- double shield cable for excellent shielding effectiveness
- 40 GHz connector mates with 2.92 mm, K\*, 3.5mm, SMA

### **Applications**

- · military and defense applications
- research & development labs

# KBL-1M-LOW+



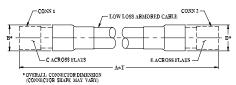
CASE STYLE: MA1628-3.28

Connectors	Model
2.92mm Male	KBL-1M-LOW+

#### +RoHS Compliant

The +Suffix identifies RoHS Compliance. See our web site for RoHS Compliance methodologies and qualifications

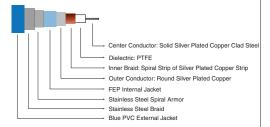
#### **Outline Drawing**



### Outline Dimensions (inch)

	A	В	С	D	Е		T	wt
Feet	Meters	.40	.312	.40	.312	Inch	mm	grams
3.28	1.00	10.16	7.92	10.16	7.92	+.79/-0	+20.0/-0	130

## **Cable Construction**



#### **Product Guarantee**

Mini-Circuits® will repair or replace your test cable at its option if the connector attachment fails within  $\underline{six}$ months of shipment. This guarantee excludes cable or connector interface damage from misuse or abuse.

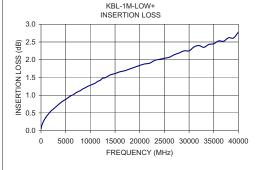
## Electrical Specifications at 25°C

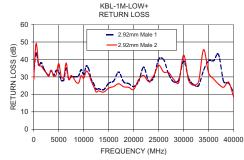
Parameter	Condition (GHz)	Min.	Тур.	Max.	Units	
Frequency Range		DC		40	GHz	
Length			1		М	
Insertion Loss	DC - 6	_	1.05	1.35	dB	
	6-18	_	1.87	2.15		
	18-26.5	_	2.35	2.65		
	26.5-40	_	3.05	3.35		
Return Loss	DC - 6	17	25	_	dB	
	6-18	17	20	_		
	18-26.5	16	19	_	ub l	
	26.5-40	14	17	_		

\*K Connector is a trademark of Anritsu Custom sizes available, consult factory.

## **Typical Performance Data**

Frequency (MHz)	Insertion Loss (dB)	Return Loss (dB)	
		MALE 1	MALE 2
50.0	0.06	29.0	28.7
1000.0	0.38	36.7	36.8
1500.0	0.47	38.2	36.2
2000.0	0.55	34.9	34.1
4000.0	0.79	31.0	30.3
5000.0	0.88	32.7	37.7
6000.0	0.98	28.1	29.6
7000.0	1.06	28.7	28.5
8000.0	1.13	30.2	29.2
9000.0	1.21	30.7	26.6
10000.0	1.28	31.5	29.3
18000.0	1.74	27.2	24.3
26000.0	2.07	39.9	32.8
30000.0	2.25	39.0	42.5
40000.0	2.78	21.0	18.6





- A. Performance and quality attributes and conditions not expressly stated in this specification document are intended to be excluded and do not form a part of this specification document.

  B. Electrical specifications and performance data contained in this specification document are based on Mini-Circuit's applicable established test performance criteria and measurement instructions.

  C. The parts covered by this specification document are subject to Mini-Circuits standard limited warranty and terms and conditions (collectively, "Standard Terms"); Purchasers of this part are entitled to the rights and benefits contained therein. For a full statement of the Standard Terms and the exclusive rights and remedies thereunder, please visit Mini-Circuits' website at www.minicircuits.com/MCLStore/terms.jsp

# **X-ON Electronics**

Largest Supplier of Electrical and Electronic Components

Click to view similar products for RF Cable Assemblies category:

Click to view products by Mini-Circuits manufacturer:

Other Similar products are found below:

73-6352-10 73-6353-3 73-6364-6 R285001001 R288940004 R288940005 145111-05-12.00 1661-C-24 1801171170914KE 24P104C24J1-012 24P104C24P1-006 24P104C24P1-018 24P204C24J1-003 172-2150-EX 1800920920914PJ FCB-3030-ALT 21117-046 21117-050 PCX-24-50 24P103C24P2-003 25P203C25P2-003 PTWY-24-78 R284008001 R285001021 R285426000 R288940003 R288940008 RF179-74BJ3-77RP1-0305 4814-BB-24 5260-72 JT2N1-CL1-1F DLP-COAX1 4814-K-48 115101-09-06.00 CCNTN2-MM-LL335-26 73-6351-25 73-6352-3 73-6353-25 1800920920610PJ GD0BQ0BQ024.0 1-3636-600-5210 TL8A-11SMA-11SMA-01500-51 R284C0351060 R288940009 R288040009 R284C0351028 R288940002 9702-1SL-1 PT82NSMA 73-6353-10 R285020301W