# Microwave Precision Fixed Attenuator

# **QAT-SERIES**

 $50\Omega$  Up to 2W DC to 50 GHz

# **The Big Deal**

- Super bandwidth, Up to 50 GHz
- Exceptional Power Handling, from 0.8W to 2W
- Small Size, 2 mm x 2 mm



CASE STYLE: MC3000

# **Product Overview**

QAT models are a series of absorptive fixed attenuators fabricated using highly reliable and repeatable GaAs MMIC IPD\* process. The models operate from DC up to 50 GHz. They have outstanding attenuation accuracy and flatness while maintaining excellent VSWR throughout the entire band. The models can also handle input power up to around 2W, depending on each value, which makes this model series an ideal choice for a wide range of applications.

# **Key Features**

Feature	Advantages	
Wideband operation, From DC to 50 GHz	Supports a wide array of applications including 5G, wireless infrastructure, microwave communications, satellite, defense and aerospace, medical broadband and optic applications.	
Small Size and simple to use (2 mm x 2 mm)	As a single chip solution, the QAT series occupies less board space than a lumped element approach, minimizes component count and ensures repeatable performance over wide frequency range.	
Wide range of nominal attenuation values (0,1,2,3,4,5,6,7,8,9,10,12,15,20 & 30)	Small increment offering enables circuit designer to change attenuation values without motherboard redesign making the QAT series ideal for select at test application.	
MCLP™ Package	Low Inductance, repeatable transitions, excellent thermal path make the QAT series an ideal solution as an alternative to "do it yourself" lumped element-based approach.	

<sup>\*</sup> IPD - Integraded Passive Device.



**QAT-20+** 

 $50\Omega$  0.8W 20dB DC to 50 GHz

#### **Product Features**

- Small package, 2x2 MCLP™
- Super Wide bandwidth, DC-50 GHz
- Excellent VSWR, 1.18:1 typ. at 25 GHz
- High Power Handling, 0.8W
- Patent pending

## **Typical Applications**

- 5G
- Test and Measurement
- Radar
- Communication
- Defense
- Satellite

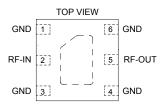


Generic photo used for illustration purposes only CASE STYLE: MC3000

+RoHS Compliant
The +Suffix identifies RoHS Compliance. See our web site for RoHS Compliance methodologies and qualifications

#### **General Description**

QAT-20+ is an absorptive fixed attenuator fabricated using highly reliable and repeatable GaAs MMIC IPD process. The model operates from DC to 50 GHz. It achieves outstanding attenuation accuracy and flatness while maintains excellent VSWR throughout the entire band. The model can also handle input power up to 0.8W, which makes this model an ideal choice for a wide range of applications.



#### **Pad Description**

Function	Pad Number	Description
RF-IN	2	RF input pad
RF-OUT	5	RF output pad
GND	1,3,4,6 & Paddle	Ground



# Electrical Specifications at 25°C, $50\Omega$ , unless noted

Parameter	Condition (GHz)	Min.	Тур.	Max.	Unit
Frequency Range		DC	_	50	GHz
	0.01 - 5	19.5	20.1	20.5	dB
	5 - 10	19.7	20.2	20.5	
Attonuction	10 - 20	19.8	20.2	20.6	
Attenuation	20 - 30	19.6	20.2	20.8	
	30 - 40		20.0		
	40 - 50		19.4		
	0.01 - 5		1.12	1.4	
	5 - 10		1.18	1.5	
VSWR	10 - 20		1.09	1.5	:1
VOWIT	20 - 30		1.16		
	30 - 40		1.23		
	40 - 50		1.34		

<sup>1.</sup> Tested on Mini-Circuits test board TB-QAT-20C+. See Characterization/Application Circuit in Fig. 1

# Absolute Maximum Ratings<sup>2</sup>

Operating Case Temperature <sup>3</sup>	-55°C to 105°C		
Storage Temperature	-65°C to 150°C		
RF Input Power	0.8W <sup>3</sup>		

- 2. Permanent damage may occur if any of these limits are exceeded. 3. Power rating derated to 0.6W at  $85^{\circ}\text{C}$  and 0.5W at  $105^{\circ}\text{C}$ .

## **Characterization Test Circuit**

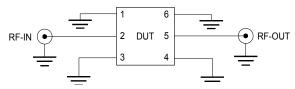
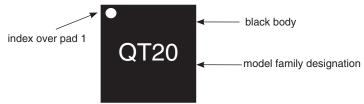


Fig 1. Block diagram of Test Circuit used for characterization, Test board TB-QAT-20C+ Conditions: Attenuation, VSWR: Pin=0 dBm

## **Product Marking**



Marking may contain other features or characters for internal lot control

Fixed Attenuator QAT-20+

Additional Detailed Technical Information additional information is available on our dash board. To access this information click here				
Performance Data	Data Table			
	Swept Graphs			
Case Style	MC3000 Plastic package, Terminal finish: Matte Tin			
Tape & Reel	F66			
Standard quantities available on reel	7" reels with 20, 50, 100, 200, 500, 1K, 2K devices.			
Suggested Layout for PCB Design	PL-676			
Evaluation Board	TB-QAT-20+ (without connectors) TB-QAT-20C+ (with connectors)			
Environmental Ratings	ENV08T1			

## **ESD Rating**

Human Body Model (HBM): Class 2 (Pass 2000V) per ANSI/ESD STM 5.1 - 2001

## **Additional Notes**

- A. Performance and quality attributes and conditions not expressly stated in this specification document are intended to be excluded and do not form a part of this specification document.
- B. Electrical specifications and performance data contained in this specification document are based on Mini-Circuit's applicable established test performance criteria and measurement instructions.
- C. The parts covered by this specification document are subject to Mini-Circuits standard limited warranty and terms and conditions (collectively, "Standard Terms"); Purchasers of this part are entitled to the rights and benefits contained therein. For a full statement of the Standard Terms and the exclusive rights and remedies thereunder, please visit Mini-Circuits' website at www.minicircuits.com/MCLStore/terms.jsp



# **X-ON Electronics**

Largest Supplier of Electrical and Electronic Components

Click to view similar products for Attenuators category:

Click to view products by Mini-Circuits manufacturer:

Other Similar products are found below:

HMC305SLP4ETR MAAD-009195-000100 TGL4201-00 TGL4201-02 TGL4201-03 TGL4201-06 TGL4201-10 ATN3590-15 20-50TPC

D10AA5Z4 18AH-01 18AH-08 ATN3590-09 20-50RP PCAF-10 EXB-24AT9AR5X ATN3580-06 ATN3580-10 HMC539ALP3ETR

ATN3580-02 WA04P006XCTL SKY12408-321LF ATN3580-03 WA04P005XBTL HMC-VVD104-SX WA04P007XCTL SKY12236-11

MAATSS0018TR-3000 HMC656-SX WA04P001XBTL MAAV-007941-TR3000 WA04P004XBTL WA04P002XBTL EXB-24N182JX

EXB-24N181JX EXB-24N183JX C3A50Z4 HMC941A PAT0816-C-0DB-T5 PAT0816-C-8DB-T5 PAT1632-C-3DB-T1 PAT1632-C-6DB
T1 PAT1632-C-10DB-T1 PAT1632-C-1DB-T1 PAT0816-C-2DB-T5 PAT0816-C-4DB-T5 DHM510-0100-006 CMD172 MAT10300

MAT10180