# Adapter SMP-Male to 2.4mm-Male

SMPM-24M+

50 $\Omega$  DC to 40 GHz

## **The Big Deal**

- Ultra-wideband, DC-40 GHz
- Flat response
- Low insertion loss, 0.27 dB typ.
- Excellent VSWR, 1.1:1 typ.
- SMP-Male with full detent



CASE STYLE: DJ2382-2

## **Product Overview**

Mini-Circuits' SMPM-24M+ is a  $50\Omega$  coaxial SMP-Male (Snap-on) to 2.4mm-Male adapter supporting a wide range of applications from DC to 40 GHz. This model provides excellent VSWR, low insertion loss, and flat response versus frequency. The SMPM-24M+ features passivated stainless steel body and measures only 0.82" (I) x 0.28" (dia.)

## **Key Features**

Feature	Advantages			
Wide band, DC to 40 GHz	Wide frequency range provides application flexibility and makes this model ideal for broadband and multi-band use.			
Excellent VSWR, 1.1:1 typ.	Provides good matching for $50\Omega$ systems and minimizes signal reflections across wide frequency range.			
Low insertion loss, 0.27 dB typ.	Provides excellent signal power transmission from input to output.			
Full Detent: Force needed to mate, 9 lbs, Force needed to de-mate, 7 lbs	Prevents the connector from detaching accidently			
Rugged, passivated stainless steel construction	Stands up to wear and tear in demanding environments and provides excellent reliability.			
Very wide operating temperature range, -55 to +100°C	Withstands extreme operating conditions and is suitable for use near high power componentry where heat rise is common.			

#### Notes

A. Performance and quality attributes and conditions not expressly stated in this specification document are intended to be excluded and do not form a part of this specification document.

B. Electrical specifications and performance data contained in this specification document are based on Mini-Circuit's applicable established test performance criteria and measurement instructions.

C. The parts covered by this specification document are subject to Mini-Circuits standard limited warranty and terms and conditions (collectively, "Standard Terms"); Purchasers of this part are entitled to the rights and benefits contained therein. For a full statement of the Standard Terms and the exclusive rights and remedies thereunder, please visit Mini-Circuits' website at www.ninicircuits.com/MCLStore/terms.jsp



# Adapter SMP-Male to 2.4 mm-Male

## SMPM-24M+

5G, KA/KU band Satellite Comm

#### DC to 40 GHz $50\Omega$

#### **Maximum Ratings**

**Operating Temperature** -55°C to 100°C -55°C to 100°C Storage Temperature Permanent damage may occur if any of these limits are exceeded.

#### **Features** · flat response

• excellent VSWR, 1.1 typ. up to 40 GHz

#### Rugged stainless steel body

## • SMP-Male with full detent

Generic photo used for illustration purposes only CASE STYLE: DJ2382-2

Connectors Model SMP-Male to 2.4mm-Male SMPM-24M+

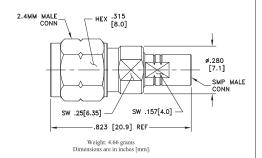
+RoHS Compliant

The +Suffix identifies RoHS Compliance. See our web site for RoHS Compliance methodologies and qualifications

#### **Applications**

- 5G
- KA/KU band
- Satellite Comm

### **Outline Drawing**

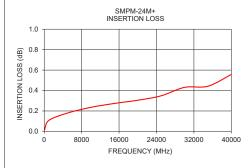


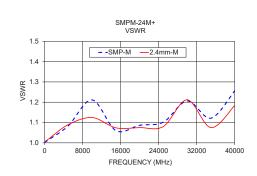
### Flectrical Specifications at 25°C

Parameter	Condition (GHz)	Min.	Тур.	Max.	Units	
Frequency Range		DC		40	GHz	
Insertion Loss	DC - 40	_	0.27	0.8	dB	
VSWR	DC - 40	_	1.10	1.35	:1	

#### **Typical Performance Data**

Frequency (MHz)	Insertion Loss (dB)	VSWR (:1)		
		SMP-Male	2.4mm-M	
10	0.01	1.00	1.00	
1000	0.11	1.02	1.02	
5000	0.18	1.08	1.09	
10000	0.24	1.21	1.12	
15000	0.27	1.06	1.07	
20000	0.31	1.09	1.08	
25000	0.35	1.10	1.08	
30000	0.43	1.21	1.21	
35000	0.44	1.12	1.07	
40000	0.56	1.26	1.18	





A. Performance and quality attributes and conditions not expressly stated in this specification document are intended to be excluded and do not form a part of this specification document.

B. Electrical specifications and performance data contained in this specification document are based on Mini-Circuit's applicable established test performance criteria and measurement instructions.

C. The parts covered by this specification document are subject to Mini-Circuits standard limited warranty and terms and conditions (collectively, "Standard Terms"); Purchasers of this part are entitled to the rights and benefits contained therein. For a full statement of the Standard Terms and the exclusive rights and remedies thereunder, please visit Mini-Circuits' website at www.ninicircuits.com/MCLStore/terms.jsp

## **X-ON Electronics**

Largest Supplier of Electrical and Electronic Components

Click to view similar products for RF Adapters - In Series category:

Click to view products by Mini-Circuits manufacturer:

Other Similar products are found below:

5916-1103-603 5918-1103-000 5919-1503-000 651A505 82-5552 9030-9523-502 A0407000 R114703000W R125704000 R125771001

R141710000W R141723161 R141730000 R143730700 R143770000 R161703000W R161730000 R161753000W R161791500W

R161791530W R201705000 R222705200 R222M40010W R223703180 R316754000 R405006000 R443162000 AD78TL HRM-513S

1996352-2 2157155-1 252169-75 AD158 2101130-1 252186 R114704000W R114720000W R125705001 R125705701 R125771000

R125771001W R125791501W R127704001 R127.870.001 R127872001 R141717000 R142710000 R142723000 R143703000 R143704000