

 $50\Omega$ Wideband 10 MHz to 10 GHz



CASE STYLE: GU1414-2

# **The Big Deal**

- Extremely Wideband 10 GHz
- Miniature SMT (0.15"x0.15")

## **Product Overview**

The TCBT-14R+ surface mount bias tee provides outstanding application versatility, covering an ultra-wide frequency range of 10 MHz to 10 GHz with excellent isolation performance over the band. Its miniature package and surface mount are space-efficient and practical for automated pick and place operation. Designed to handle 30 dBm of RF power and 200 mA input current, the TCBT-14R+ is ideal for many communications and testing applications including biasing of amplifiers and MMICs, laser diodes and active antennas.

# **Key Features**

Feature	Advantages
Wideband	The TCBT-14R+ achieves wide 10 MHz – 10 GHz frequency range to serve a large host of applications.
Low Insertion Loss	0.6 dB typ. insertion loss enables highly efficient signal amplification with minimal impact on gain.
Excellent VSWR	Well-matched for $50\Omega$ systems at 1.25:1 typ. VSWR.
Miniature Size	Its miniature footprint (0.15" x 0.15") makes the TCBT-14R+ a high-performing space-saver in surface mount assemblies.
Aqueous Washable	The TCBT-14R+ features a unique open casing style which allows easy washing without trapping water.

A. Performance and quality attributes and conditions not expressly stated in this specification document are intended to be excluded and do not form a part of this specification document.

B. Electrical specifications and performance data contained in this specification document are based on Mini-Circuit's applicable established test performance criteria and measurement instructions.

C. The parts covered by this specification document are subject to Mini-Circuit standard limited warranty and terms and conditions (collectively, "Standard Terms"); Purchasers of this part are entitled to the rights and benefits contained therein. For a full statement of the Standard Terms and the exclusive rights and remedies thereunder, please visit Mini-Circuits website at www.minicircuits.com/MCLStore/terms.jsp

# Bias-Tee

#### 10 MHz to 10 GHz $50\Omega$ Widehand

### **Maximum Ratings**

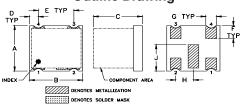
Operating Temperature	-40°C to 85°C
Storage Temperature	-55°C to 100°C
RF Power	30dBm max.
Voltage at DC port	25V max.
Input Current	200mA

Permanent damage may occur if any of these limits are exceeded

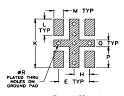
#### **Pad Terminations**

RF	1
RF&DC	2
DC	4
NOT USED	3

#### **Outline Drawing**



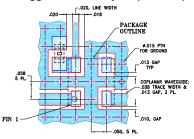
#### **PCB Land Pattern**



### Outline Dimensions (inch mm)

Α	В	C		_		_	Н
0.150 3.81	0.150 3.81	0.140 3.56	0.025 0.64	0.100 2.54	0.043 1.09	0.030 0.76	0.050 1.27
J	K	L	М	Р	Q	R	wt
0.087	0.193 4.90	0.066	0.031	0.083	0.027	0.013	grams 0.06

#### Demo Board MCL P/N: TB-268 Suggested PCB Layout (PL-146A)



AR WAYEGUIDE PARAMETERS ARE SHOWN FOR ROGERS RO4350B ELECTRIC THICKNESS 0.020±0.0015; COPPER: 1/2 02. EACH SIDE. HER MATERIAS TRACE WIDTH AND GAP MAY NEED TO BE MODIFIED. SIDE OF THE PCB IS CONTINUOUS GROUND PLANE.

DENOTES PCB COPPER LAYOUT WITH SMOBC (SOLDER MASK OVER BARE COPPER).

A. Performance and quality attributes and conditions not expressly stated in this specification document are intended to be excluded and do not form a part of this specification document.

B. Electrical specifications and performance data contained in this specification document are based on Mini-Circuit's applicable established test performance criteria and measurement instructions.

C. The parts covered by this specification document are subject to Mini-Circuits standard limited warranty and terms and conditions (collectively, "Standard Terms"); Purchasers of this part are entitled to the rights and benefits contained therein. For a full statement of the Standard Terms and the exclusive rights and remedies thereunder, please visit Mini-Circuits' website at www.minicircuits.com/MCLStore/terms.jsp

# TCBT-14R+



CASE STYLE: GU1414-2

+RoHS Compliant

The +Suffix identifies RoHS Compliance. See our web site for RoHS Compliance methodologies and qualifications



#### **Applications**

**Features** 

• biasing amplifiers

• aqueous washable

- biasing of laser diodes
- · biasing of active antennas

• wideband, 10 to 10000 MHz

• low insertion loss, 0.6 dB typ. • excellent VSWR, 1.25:1 typ. • miniature surface mount 0.15"x0.15"

protected by US Patent 8,644,029

# Electrical Specifications at 25°C

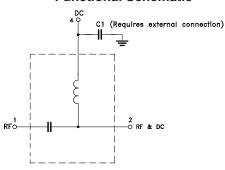
Parameter	Frequency (MHz)	Min.	Тур.	Max.	Unit
Frequency Range		10		10000	MHz
Insertion Loss	10 - 10000	0.05	0.6	1.6	dB
Isolation*	10 - 10000	15	33	_	dB
VSWR	10 - 10000	1.02	1.25	1.7	:1
DC Resistance, DC to RF and DC port	10 - 10000	_	1.0	_	ohms

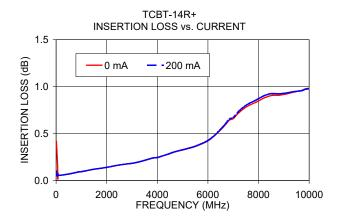
<sup>\*</sup> Isolation between DC to RF & DC 14 dB/min at 6-10 GHz

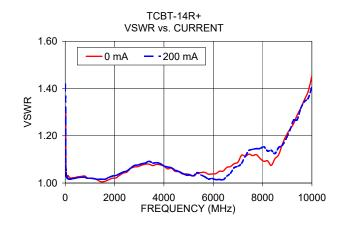
# **Typical Performance Data**

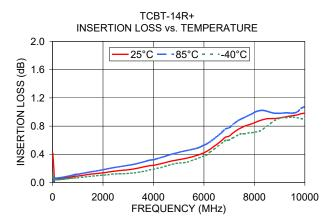
Frequency (MHz)	INSERTION LOSS (dB)	VSWR (:1)		Isolation 0 mA		
		RF	RF&DC	RF-DC	RF&DC-DC	
10.00	0.42	1.19	1.42	36.38	35.97	
50.00	0.21	1.03	1.03	67.83	76.42	
100.00	0.05	1.03	1.02	65.56	66.99	
500.00	0.07	1.03	1.02	60.34	56.95	
1000.00	0.09	1.02	1.02	51.24	48.05	
2050.00	0.14	1.02	1.03	37.50	36.11	
3100.00	0.19	1.08	1.08	31.08	29.64	
4000.00	0.24	1.07	1.07	29.31	27.43	
5050.00	0.33	1.04	1.03	26.34	24.91	
6100.00	0.44	1.04	1.01	20.43	19.27	
7000.00	0.66	1.09	1.07	16.60	15.87	
8050.00	0.86	1.09	1.15	17.92	17.69	
9100.00	0.92	1.23	1.22	19.03	18.34	
9400.00	0.94	1.29	1.27	18.86	18.17	
10000.00	0.98	1.45	1.41	17.61	17.20	

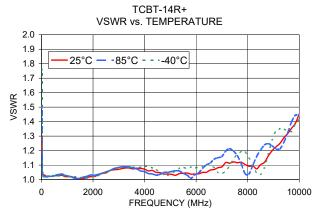
### **Functional Schematic**

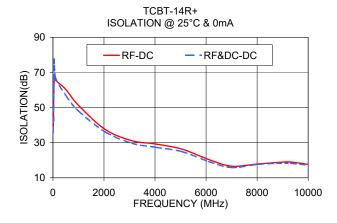












Notes
A. Performance and quality attributes and conditions not expressly stated in this specification document are intended to be excluded and do not form a part of this specification document.

B. Electrical specifications and performance data contained in this specification document are based on Mini-Circuit's applicable established test performance criteria and measurement instructions.

C. The parts covered by this specification document are subject to Mini-Circuits standard limited warranty and terms and conditions (collectively, "Standard Terms"); Purchasers of this part are entitled to the rights and benefits contained therein. For a full statement of the Standard Terms and the exclusive rights and remedies thereunder, please visit Mini-Circuits' website at www.minicircuits.com/MCLStore/terms.jsp

# **X-ON Electronics**

Largest Supplier of Electrical and Electronic Components

Click to view similar products for Signal Conditioning category:

Click to view products by Mini-Circuits manufacturer:

Other Similar products are found below:

MAPDCC0001 MAPDCC0004 PD0409J5050S2HF 880157 HHS-109-PIN DC1417J5005AHF AFS14A30-2185.00-T3 AFS14A35-1591.50-T3 DS-323-PIN B39321R801H210 1A0220-3 JP510S LFB212G45SG8C341 LFB322G45SN1A504 LFL182G45TC3B746 SF2159E 30057 FM-104-PIN CER0813B MAPDCC0005 3A325 40287 41180 ATB3225-75032NCT BD0810N50100AHF BD2425J50200AHF C5060J5003AHF JHS-115-PIN JP503AS DC0710J5005AHF DC2327J5005AHF DC3338J5005AHF 43020 LFB2H2G60BB1C106 LFL15869MTC1B787 X3C19F1-20S XC3500P-20S 10013-20 SF2194E CDBLB455KCAX39-B0 TGL2208-SM, EVAL RF1353C PD0922J5050D2HF 1E1305-3 1G1304-30 B0922J7575AHF 2020-6622-20 TP-102-PIN TP-103-PIN BD1222J50200AHF