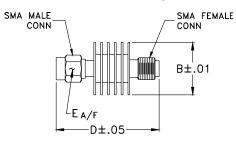
Coaxial **SMA Fixed Attenuator**

50Ω 10dB 2W

Maximum Ratings

Operating Temperature	-45°C to 100°C
Storage Temperature	-55°C to 100°C
Permanent damage may occur if any	of these limits are exceeded.

Outline Drawing



Outline Dimensions (inch)

wt	Е	D	В
grams	.312	1.43	.74
11.4	7.92	36.32	18.80

DC to 6000 MHz

Features

- wideband coverage, DC to 6000 MHz
- 2 watt rating
- rugged unibody construction
- off-the-shelf availability
- · very low cost

Applications

- impedance matching
- signal level adjustment





Generic photo used for illustration purposes only CASE STYLE: DC1066

Connectors Model SMA VAT-10W2+

+RoHS Compliant

The +Suffix identifies RoHS Compliance. See our web site for RoHS Compliance methodologies and qualifications

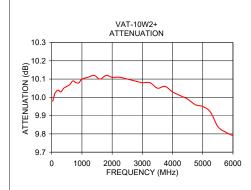
Electrical Specifications

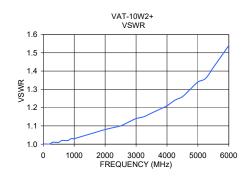
FREQ. RANGE (MHz)	ATTENUATION * (dB) Flatness **				VSWR (:1)			MAX. INPUT POWER	
		DC-3 GHz	3-5 GHz	5-6 GHz	DC-6 GHz	DC-3 GHz	3-5 GHz	5-6 GHz	(W)
f _L -f _U	Nom.	Тур.	Тур.	Тур.	Тур.	Тур. Мах.	Тур. Мах.	Тур.	
DC-6000	10±0.3	0.10	0.20	0.15	0.35	1.15 1.25	1.35 1.60	1.60	2.0

* Attenuation varies by 0.3 dB max. over temperature.

** Flatness= variation over band divided by 2.

Typical Performance Data Attenuation VSWR Frequency (MHz) (dB) (:1) 9.98 10.00 1.00 100.00 10.02 1.00 1000.00 10.10 1.03 2000.00 1.08 10.11 3000.00 10.08 1.14 4000.00 10.03 1.21 4500.00 9.99 1.26 5000.00 9.95 1.34 5500.00 9.84 1.42 6000.00 9.79 1.54





A. Performance and quality attributes and conditions not expressly stated in this specification document are intended to be excluded and do not form a part of this specification document. B. Electrical specifications and performance data contained in this specification document are based on Mini-Circuit's applicable established test performance criteria and measurement ins C. The parts covered by this specification document are subject to Mini-Circuit's standard limited warrantv and terms and conditions (collectively: "Standard Terms"): Purchasers of this performance

Electrical specifications and performance data contained in this specification document are based on Mini-Circuit's applicable established test performance criteria and measurement instructions. The parts covered by this specification document are subject to Mini-Circuits standard limited warranty and terms and conditions (collectively, "Standard Terms"); Purchasers of this part are entitled to the rights and benefits contained therein. For a full statement of the Standard Terms and the exclusive rights and remedies thereunder, please visit Mini-Circuit's website at www.minicircuits.com/MCLStore/terms.jsp



Mini-Circuits

www.minicircuits.com P.O. Box 350166, Brooklyn, NY 11235-0003 (718) 934-4500 sales@minicircuits.com

X-ON Electronics

Largest Supplier of Electrical and Electronic Components

Click to view similar products for Attenuators - Interconnects category:

Click to view products by Mini-Circuits manufacturer:

Other Similar products are found below :

 R411803119
 R413806115
 R413808000
 R413810115
 R413850115
 R414510000
 R414701000
 R415303000
 BNC-13
 R41180121

 R411801121
 R412412124
 R412450000
 R41380000
 R413805000
 R413830000
 R413840115
 R414730000
 R415420000
 R415703000

 R416010000
 R420003110
 R411801000
 R411815121
 R413305000
 R413801000
 R414520000
 R411808121
 R412500124
 R412414124

 R412501124
 HMC-C584
 R413802000
 R412400124
 R411700124
 R417310130
 R411801119
 R412419124
 R411703124
 R412401124

 R443131000
 R417130110
 R414700000
 R414505000
 R411802119
 R417720128
 R420706110
 R413811000
 R413803115
 R414501000