SMA Fixed Attenuator

 50Ω 0.5W 30dB

DC to 6000 MHz

• wideband coverage, DC to 6000 MHz

rugged unibody construction

· off-the-shelf availability

 impedance matching • signal level adjustment

Features

very low cost

Applications

VAT-30+

Generic photo used for illustration purposes only

CASE STYLE: FF704 Connectors Model SMA VAT-30+

+RoHS Compliant

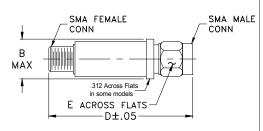
The +Suffix identifies RoHS Compliance. See our web site for RoHS Compliance methodologies and qualifications

Maximum Ratings

Operating Temperature -45°C to 100°C Storage Temperature -55°C to 100°C

Permanent damage may occur if any of these limits are exceeded

Outline Drawing



Outline Dimensions (inch)

wt	E	D	В
grams	.312	1.43	.410
10.0	7.92	36.32	10.41

Electrical Specifications

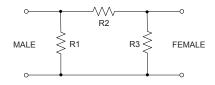
FREQ. RANGE (MHz)		Δ	ATTENUATION (dB)	ON * ess **		MAX. INPUT POWER			
		DC-3 GHz	3-5 GHz	5-6 GHz	DC-6 GHz	DC-3 GHz	3-5 GHz	5-6 GHz	(W)
f _L f _U	Nom.	Тур.	Тур.	Тур.	Тур.	Тур. Мах.	Тур. Мах.	Тур.	
DC-6000	30±0.3	1.10	0.70	0.35	1.30	1.05 1.20	1.15 1.30	1.25	0.5

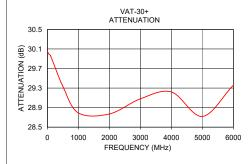
^{*} Attenuation varies by 0.3 dB max. over temperature.

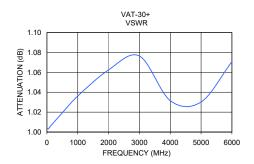
Typical Performance Data

Frequency (MHz)	Attenuation (dB)	VSWR (:1)
0.03	30.05	1.00
50.00	29.99	1.00
100.00	29.96	1.01
500.00	29.33	1.02
1000.00	28.79	1.04
2000.00	28.77	1.06
3000.00	29.08	1.08
4000.00	29.22	1.03
5000.00	28.72	1.03
6000.00	29.36	1.07

Electrical Schematic







A. Performance and quality attributes and conditions not expressly stated in this specification document are intended to be excluded and do not form a part of this specification document.

B. Electrical specifications and performance data contained in this specification document are based on Mini-Circuit's applicable established test performance criteria and measurement ins.

C. The parts covered by this specification document are subject to Mini-Circuits standard limited warranty and terms and conditions (collectively: "Standard Terms"): Purchases of this part. Ferrormance and updany authorities and contained in this specification document are based on Mini-Circuit's applicable established test performance criteria and measurement instructions. The parts covered by this specification document are subject to Mini-Circuit's standard limited warranty and terms and conditions (collectively, "Standard Terms"); Purchasers of this part are entitled to the rights and benefits contained therein. For a full statement of the Standard Terms and the exclusive rights and remedies thereunder, please visit Mini-Circuits' website at www.minicircuits.com/MCLStore/terms.jsp

^{**} Flatness= variation over band divided by 2.

X-ON Electronics

Largest Supplier of Electrical and Electronic Components

Click to view similar products for Attenuators - Interconnects category:

Click to view products by Mini-Circuits manufacturer:

Other Similar products are found below:

R411803119	R413806115	R413808000	R413810115	R413850115	R414510000	R414701000	R415303000	BNC-13 R41	11800121
R411801121	R412412124	R412450000	R413800000	R413805000	R413830000	R413840115	R414730000	R415420000	R415703000
R416010000	R420003110	R411801000	R411815121	R413305000	R413801000	R414520000	R411808121	R412500124	R412414124
R412501124	HMC-C584	R413802000	R412400124	R411700124	R417310130	R411801119	R412419124	R411703124	R412401124
R443131000	R417130110	R414700000	R414505000	R411802119	R417720128	R420706110	R413811000	R413803115	R414501000