# Microwave Precision **Fixed Attenuator**

# **YAT-A-SERIES**

Up to 2W DC to 18 GHz

## The Big Deal

- Exceptional Power Handling, Up to 2W
- Wide bandwidth, DC 18 GHz
- Small Size, 2 mm x 2 mm



CASE STYLE: MC1630

### **Product Overview**

YAT-A attenuators (ROHS compliant) are fixed value, absorptive attenuators fabricated using highly repetitive MMIC processing including thin film resistors on GaAs substrates. YAT-A attenuators contain throughwafer metallization vias to realize low thermal resistance and wideband operation. YAT-As are available with nominal attenuation values of 0 to 10 dB (in 1 dB steps), and 12, 15, 20, and 30 dB. Packaged in tiny 2 mm x 2 mm MCLP<sup>TM</sup> package fits into tiny spaces.

## **Key Features**

Feature	Advantages
Wideband operation, DC to 18 GHz	Supports a wide array of applications including wireless cellular, microwave Communications, satellite, Defense and aerospace, medical broadband and optic applications.
Small Size and simple to use (2 mm x 2 mm)	As a single chip solution, the YAT-A series occupies less board space than a "T" or "Pi" pad configuration, and ensures repeatable performance over wide frequency ranges.
High Power, Up to 2W	High power handling in a small size package.
Wide range of nominal attenuation values 0 to 10 dB (in 1 dB steps), and 12, 15, 20, and 30 dB	Small increment offering enables circuit designer to change attenuation values without motherboard redesign making the YAT-A series ideal for select at test application.
MCLP™ Package	Low Inductance, repeatable transitions, excellent thermal path make the YAT-A series an ideal solution as an alternative to "do it yourself" resistor based attenuators.

Notes
A. Performance and quality attributes and conditions not expressly stated in this specification document are intended to be excluded and do not form a part of this specification document.

B. Electrical specifications and performance data contained in this specification document are based on Mini-Circuit's applicable established test performance criteria and measurement instructions.

C. The parts covered by this specification document are subject to Mini-Circuit standard limited warranty and terms and conditions (collectively, "Standard Terms"); Purchasers of this part are entitled to the rights and benefits contained therein. For a full statement of the Standard Terms and the exclusive rights and remedies thereunder, please visit Mini-Circuits' website at www.ninicircuits.com/MCLStore/terms.jsp

# Microwave Precision **Fixed Attenuator**

**YAT-30A+** 

**1W** 30 dB 50Q DC to 18 GHz

#### **Product Features**

- Miniature package MCLP™ 2 x 2 mm
- Wide bandwidth, DC-18 GHz
- Excellent attenuation accuracy & flatness



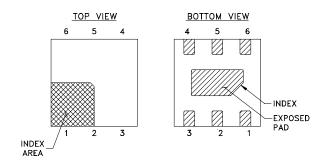
+RoHS Compliant The +Suffix identifies RoHS Compliance. See our web site for RoHS Compliance methodologies and qualifications

#### **Typical Applications**

- cellular
- PCS
- Communications
- Radar
- Defense

#### **General Description**

YAT-30A+ is a 30-dB absorptive attenuator fabricated using highly repetitive MMIC process including thin film resistors on GaAs substrate. YAT-30A+ attenuator contains through-wafer metallization vias to realize low thermal resistance and wideband operation. Packaged in tiny 2 mm x 2 mm MCLP<sup>TM</sup> package fits into tiny spaces.



#### **Pad Description**

Function	Pad Number	Description
RF IN	2	RF input pad
RF-OUT	5	RF output pad
GND	1,3,4,6 Bottom Exposed pad	Connected to ground externally

Notes
A. Performance and quality attributes and conditions not expressly stated in this specification document are intended to be excluded and do not form a part of this specification document.
B. Electrical specifications and performance data contained in this specification document are based on Mini-Circuit's applicable established test performance criteria and measurement instructions.
C. The parts covered by this specification document are subject to Mini-Circuits standard limited warranty and terms and conditions (collectively, "Standard Terms"); Purchasers of this part are entitled to the rights and benefits contained therein. For a full statement of the Standard Terms and the exclusive rights and remedies thereunder, please visit Mini-Circuits' website at www.minicircuits.com/MCLStore/terms.jsp





### Electrical Specifications<sup>1</sup> at 25°C, 50Ω (CPW)

Parameter	Condition (GHz)	Min.	Тур.	Max.	Unit
Frequency Range		DC	_	18	GHz
	0.01	_	30	_	
Attenuation	DC - 5	29.5	29.97	30.5	dB
	5 - 15	29.6	30.41	31.7	
	15 - 18	30.2	30.95	31.8	
	DC - 5	_	1.16	1.37	
VSWR	5 - 15	_	1.12	2.10	:1
	15 - 18	_	1.20	2.10	
Input Power <sup>2</sup>	DC - 18	_	_	1.0	W

<sup>1.</sup> Tested on Mini-Circuits test board TB-YAT-30A+ using coplanar wave guide (CPW) input and output traces (see suggested PCB layout on page 4 of this data sheet)

### **Absolute Maximum Ratings**

Operating Case Temperature <sup>3</sup>	-40°C to 85°C
Storage Temperature	-65°C to 150°C
RF Input Power <sup>2</sup>	1.0W

<sup>3.</sup> Case is defined as ground lead.

Permanent damage may occur if any of these limits are exceeded.

#### **Characterization Test Circuit**

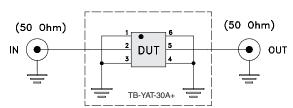
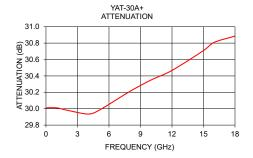
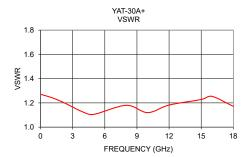


Fig 1. Block diagram of Test Circuit used for characterization, Test board TB-YAT-30A+ Conditions: Attenuation, VSWR: Pin=-10 dBm

### Typical Performance Data at 25°C

Frequency (GHz)	Attenuation (dB)	VSWR (:1)
0.01	30.01	1.27
1.0	30.01	1.24
2.0	29.98	1.21
4.0	29.93	1.12
5.0	29.98	1.11
8.0	30.21	1.18
10.0	30.35	1.12
12.0	30.47	1.18
15.0	30.71	1.23
16.0	30.81	1.25
18.0	30.89	1.17





<sup>2.</sup> RF Power at 25°C case temperature: 1.0 Watt. Derate linearly to 0.8 W at 85°C.

Notes

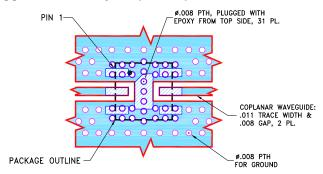
A. Performance and quality attributes and conditions not expressly stated in this specification document are intended to be excluded and do not form a part of this specification document.

B. Electrical specifications and performance data contained in this specification document are based on Mini-Circuit's applicable established test performance criteria and measurement instructions.

C. The parts covered by this specification document are subject to Mini-Circuits standard limited warranty and terms and conditions (collectively, "Standard Terms"); Purchasers of this part are entitled to the rights and benefits contained therein. For a full statement of the Standard Terms and the exclusive rights and remedies thereunder, please visit Mini-Circuits' website at www.minicircuits.com/MCLStore/terms.jsp



### Suggested PCB Layout (PL-586)



#### **Product Marking**



NOTES:

1. TRACE WIDTH & GAP PARAMETERS ARE SHOWN FOR ROGERS RO4350B WITH DIELECTRIC THICKNESS .0066±.0007. COPPER: 1/2 OZ. EACH SIDE. FOR OTHER MATERIALS TRACE WIDTH & GAP MAY NEED TO BE MODIFIED. 2. BOTTOM SIDE OF THE PCB IS CONTINUOUS GROUND PLANE.

DENOTES PCB COPPER LAYOUT WITH SMOBC (SOLDER MASK OVER BARE COPPER).

DENOTES COPPER LAND PATTERN FREE OF SOLDER MASK.

Additional Detailed Technical Information additional information is available on our dash board. To access this information click here		
Performance Data	Data Table	
	Swept Graphs	
Case Style	MC1630 Plastic package, Terminal finish: Matte Tin Plate	
Tape & Reel	F108	
Standard quantities available on reel	7" reels with 20, 50, 100, 200, 500, 1K, 2K devices.	
Suggested Layout for PCB Design	PL-586	
Evaluation Board	TB-YAT-30A+	
Environmental Ratings	ENV08T1	

#### **ESD Rating**

Human Body Model (HBM): Class 2 (Pass 2000 V) per ANSI/ESD STM 5.1-2001

#### **MSL Rating**

Moisture Sensitivity: MSL1 in accordance with IPC/JEDEC J-STD-020D

Notes
A. Performance and quality attributes and conditions not expressly stated in this specification document are intended to be excluded and do not form a part of this specification document.
B. Electrical specifications and performance data contained in this specification document are based on Mini-Circuit's applicable established test performance criteria and measurement instructions.
C. The parts covered by this specification document are subject to Mini-Circuits standard limited warranty and terms and conditions (collectively, "Standard Terms"); Purchasers of this part are entitled to the rights and benefits contained therein. For a full statement of the Standard Terms and the exclusive rights and remedies thereunder, please visit Mini-Circuits' website at www.minicircuits.com/MCLStore/terms.jsp



# **X-ON Electronics**

Largest Supplier of Electrical and Electronic Components

Click to view similar products for Attenuators category:

Click to view products by Mini-Circuits manufacturer:

Other Similar products are found below:

HMC305SLP4ETR MAAD-009195-000100 TGL4201-00 TGL4201-02 TGL4201-03 TGL4201-06 TGL4201-10 ATN3590-15 20-50TPC

D10AA5Z4 18AH-01 18AH-08 ATN3590-09 20-50RP PCAF-10 EXB-24AT9AR5X ATN3580-06 ATN3580-10 HMC539ALP3ETR

ATN3580-02 WA04P006XCTL SKY12408-321LF ATN3580-03 WA04P005XBTL HMC-VVD104-SX WA04P007XCTL SKY12236-11

MAATSS0018TR-3000 HMC656-SX WA04P001XBTL MAAV-007941-TR3000 WA04P004XBTL WA04P002XBTL EXB-24N182JX

EXB-24N181JX EXB-24N183JX C3A50Z4 HMC941A PAT0816-C-0DB-T5 PAT0816-C-8DB-T5 PAT1632-C-3DB-T1 PAT1632-C-6DB
T1 PAT1632-C-10DB-T1 PAT1632-C-1DB-T1 PAT0816-C-2DB-T5 PAT0816-C-4DB-T5 DHM510-0100-006 CMD172 MAT10300

MAT10180