Low Noise Amplifier

ZX60-06183LN+

 50Ω 6 to 18 GHz

The Big Deal

- Low noise figure, 1.9 dB typ, 8 to 16 GHz
- Excellent gain flatness
- High gain broadband performance
- Voltage regulated internally and reverse voltage protected
- Excellent directivity, 20 dB typ.



CASE STYLE: GC957

Product Overview

Mini-Circuits' ZX60-06183LN+ is a wideband low noise connectorized amplifier providing a unique combination of low noise figure, high IP3 and flat gain over a very wide frequency range, supporting a wide range of sensitive, high-dynamic range receiver applications and many systems where high performance over wideband is needed. This design operates on a single 5 V supply and comes in a rugged, compact unibody case (0.74 x 0.75 x 0.46") with SMA connectors, making it an excellent candidate for tough operating conditions and crowded system layouts.

Key Features

Feature	Advantages
Ultra-wideband with excellent gain flatness, ±1 dB for entire band 6 - 18 GHz	Enables a single amplifier to be used in a wide range of applications including EW and communication systems instrumentation and more.
Low noise over the whole band	Enables lower system noise figure performance.
High gain, 25 dB typ.	Reduces the number of gain stages, lowering component count and overall system cost.
Low operating voltage, 5V	The amplifier features low operating voltage
Rugged, unibody construction	Mini-Circuits unibody construction integrates the RF connector into the case body, providing high reliability and excellent survivability in critical applications.
Excellent Directivity (Isolation-Gain), 20 dB typ	Ideal for use as a buffer amplifier, minimizing need for adjacent components.

Notes

A. Performance and quality attributes and conditions not expressly stated in this specification document are intended to be excluded and do not form a part of this specification document.

B. Electrical specifications and performance data contained in this specification document are based on Mini-Circuit's applicable established test performance criteria and measurement instructions.

C. The parts covered by this specification document are subject to Mini-Circuits standard limited warranty and terms and conditions (collectively, "Standard Terms"); Purchasers of this part are entitled to the rights and benefits contained therein. For a full statement of the Standard Terms and the exclusive rights and remedies thereunder, please visit Mini-Circuits' website at www.ninicircuits.com/MCLStore/terms.jsp

Coaxial

Low Noise Amplifier

ZX60-06183LN+

50Ω 6 to 18 GHz

Features

- Low noise figure, 1.9 dB typ, over 8 to 16 GHz
- High gain 25 dB typ over 6 to 18 GHz
- Excellent Gain flatness, ±1 dB over 6 to 18 GHz
- Excellent Directivity, 20 dB typ

Applications

- Microwave point-to-point radios
- · Military EW and radar
- Satellite Systems



Generic photo used for illustration purposes only

CASE STYLE: GC957

Connectors Model SMA ZX60-06183LN+

+RoHS Compliant

The +Suffix identifies RoHS Compliance. See our web site for RoHS Compliance methodologies and qualifications

Electrical Specifications at 25°C and 5V, unless noted

			V _{DD} =5.0			
Parameter	Condition (GHz)	Min.	Тур.	Max.	Units	
Frequency Range		6.0		18.0	GHz	
Noise Figure	6.0-8.0		2.2		dB	
	8.0-12.0		2.0			
	12.0-16.0		2.1			
	16.0-18.0		2.0			
Gain	6.0-8.0		25.4		dB	
	8.0-12.0	22.0	26.2			
	12.0-16.0	21.0	25.3			
	16.0-18.0		25.2			
Input Return Loss	6.0-8.0		16.5		dB	
	8.0-12.0		9.8			
	12.0-16.0		8.5			
	16.0-18.0		11.0			
Output Return Loss	6.0-8.0		12.3		dB	
	8.0-12.0		12.4			
	12.0-16.0		9.5			
	16.0-18.0		8.9			
Output Power at 1dB Compression (1)	6.0-8.0		11.8		dBm	
	8.0-12.0		12.0			
	12.0-16.0		10.5			
	16.0-18.0		11.5			
Output IP3 ²	6.0-8.0		25.0		dBm	
	8.0-12.0		25.0			
	12.0-16.0		21.3			
	16.0-18.0		23.8			
Device Operating Voltage (V _{DD})		4.9	5.0	7.0	V	
Device Operating Current (I _{DD})			64	75	mA	

^{1.} Current increases at P1dB

A. Performance and quality attributes and conditions not expressly stated in this specification document are intended to be excluded and do not form a part of this specification document.

B. Electrical specifications and performance data contained in this specification document are based on Mini-Circuit's applicable established test performance criteria and measurement instructions.

C. The parts covered by this specification document are subject to Mini-Circuits standard limited warranty and terms and conditions (collectively, "Standard Terms"); Purchasers of this part are entitled to the rights and benefits contained therein. For a full statement of the Standard Terms and the exclusive rights and remedies thereunder, please visit Mini-Circuits' website at www.minicircuits.com/MCLStore/terms.jsp



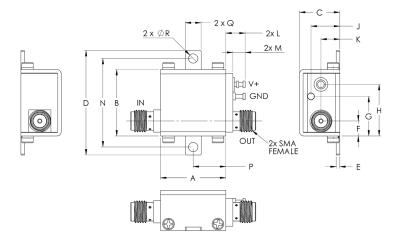
^{2.} OIP3 measured with 0 dBm tones and 1 MHz spacing.

Absolute Maximum Ratings³

Parameter	Ratings		
Operating Temperature (ground	-40°C to 85°C		
Storage Temperature	-55°C to 100°C		
Total Power Dissipation	0.7 W		
Input Power (CW), Vd=5V	17 dBm		
DC Voltage	7V		

^{3.} Permanent damage may occur if any of these limits are exceeded. Electrical maximum ratings are not intended for continuous normal operation.

Outline Drawing





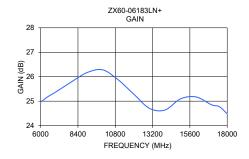
NOTE: When soldering the DC connections, caution must be used to avoid overheating the DC terminal. See Application Note. <u>AN-40-010.</u>

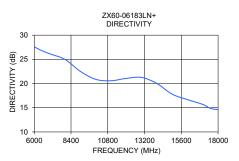
Outline Dimensions (inch)

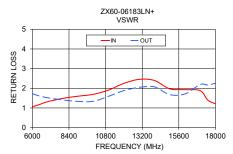
wt	R	Q	Р	N	M	L	K	J	Н	G	F	E	D	С	В	Α
grams	.106	.18	.37	1.00	.14	.22	.21	.33	.59	.45	.17	.04	1.18	.46	.75	.74
23.0	2 69	4 57	9 40	25 40	3.56	5 59	5.33	8.38	14 99	11 4	4.32	1.02	30.0	11 68	19 1	18 80

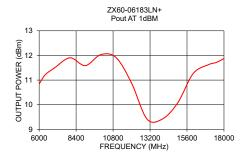
Notes
A. Performance and quality attributes and conditions not expressly stated in this specification document are intended to be excluded and do not form a part of this specification document.
B. Electrical specifications and performance data contained in this specification document are based on Mini-Circuit's applicable established test performance criteria and measurement instructions.
C. The parts covered by this specification document are subject to Mini-Circuits standard limited warranty and terms and conditions (collectively, "Standard Terms"); Purchasers of this part are entitled to the rights and benefits contained therein. For a full statement of the Standard Terms and the exclusive rights and remedies thereunder, please visit Mini-Circuits' website at www.minicircuits.com/MCLStore/terms.jsp

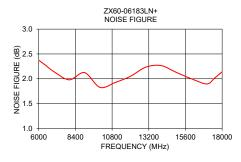
FREQUENCY (MHz)	GAIN (dB)	DIRECTIVITY (dB)	VSWR (:1) 5V		POWER OUT @1 dB COMPR. (dBm)	NF (dB)	IP3 (dBm)
	5V		IN	OUT	5V	5V	5V
6000	24.96	27.61	1.06	1.73	10.84	2.37	23.29
6400	25.16	26.93	1.16	1.62	11.22	2.28	24.56
7000	25.39	26.16	1.32	1.52	11.49	2.14	24.84
8000	25.80	25.00	1.49	1.41	11.90	1.98	26.01
9000	26.17	22.53	1.60	1.33	11.59	2.12	24.40
10000	26.28	20.88	1.69	1.34	12.03	1.83	24.55
11000	25.87	20.58	1.91	1.59	11.91	1.92	24.27
12000	25.28	21.06	2.25	1.88	10.88	2.05	22.46
13000	24.71	21.26	2.45	2.05	9.42	2.23	20.26
14000	24.64	20.03	2.40	2.07	9.42	2.27	20.00
15000	25.09	17.81	1.97	1.68	10.08	2.13	20.67
16000	25.17	16.68	1.93	1.71	11.27	2.00	22.68
17000	24.85	15.69	1.88	2.19	11.63	1.90	23.92
17500	24.78	14.87	1.40	2.17	11.72	2.01	24.19
18000	24.48	14.61	1.21	2.25	11.87	2.14	24.84

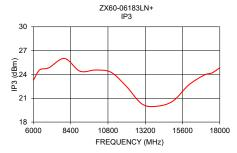












Notes
A. Performance and quality attributes and conditions not expressly stated in this specification document are intended to be excluded and do not form a part of this specification document.
B. Electrical specifications and performance data contained in this specification document are based on Mini-Circuit's applicable established test performance criteria and measurement instructions.
C. The parts covered by this specification document are subject to Mini-Circuits standard limited warranty and terms and conditions (collectively, "Standard Terms"); Purchasers of this part are entitled to the rights and benefits contained therein. For a full statement of the Standard Terms and the exclusive rights and remedies thereunder, please visit Mini-Circuits' website at www.minicircuits.com/MCLStore/terms.jsp

X-ON Electronics

Largest Supplier of Electrical and Electronic Components

Click to view similar products for RF Amplifier category:

Click to view products by Mini-Circuits manufacturer:

Other Similar products are found below:

A82-1 BGA622H6820XTSA1 BGA 728L7 E6327 BGB719N7ESDE6327XTMA1 HMC397-SX HMC405 HMC561-SX HMC8120-SX HMC8121-SX HMC-ALH382-SX HMC-ALH476-SX SE2433T-R SMA3101-TL-E SMA39 A66-1 A66-3 A67-1 LX5535LQ LX5540LL MAAM02350 HMC3653LP3BETR HMC549MS8GETR HMC-ALH435-SX SMA101 SMA32 SMA411 SMA531 SST12LP17E-XX8E SST12LP19E-QX6E WPM0510A HMC5929LS6TR HMC5879LS7TR HMC1126 HMC1087F10 HMC1086 HMC1016 SMA1212 MAX2689EWS+T MACS-007802-0M1RS0 MAAMSS0041TR MAAM37000-A1G CHA5115-QDG SMA70-2 SMA4011 A231 HMC-AUH232 LX5511LQ LX5511LQ-TR HMC7441-SX HMC-ALH310