



COLOR TFT-LCD MODULES FOR INDUSTRIAL USE

The Next Step in the Evolution of Displays



True-to-life Color Reproduction & Variety of Sizes Highly Advanced TFT-LCD Modules by Mitsubishi Electric



LINEUP A line-up rich in variety to match diversified customer requirements

Standard



1	5.7"	6.5"	8.4"	10.4"	12.1"	15.0"	17.0"	19.0"
	5.7	0.5	0.4	10.4	12,1	13.0	17.0	19.0
QVGA 320x240	Standard Type							
VGA 640x480	Super High Brightness Transflective	Super High Brightness Low Reflection	Standard Type Super High Brightness Transflective	Standard Type Super High Brightness				
SVGA 800x600	CMOS-IF Compatible		Standard Type Super High Brightness Super Wide Viewing Angle	Standard Type Super High Brightness Super Wide Viewing Angle	Standard Type Super High Brightness Super Wide Wiewing Angle			
XGA 1024x768			Standard Type Super High Brightness LVDS-IF Compatible	Standard Type Super High Brightness	Standard Type Super High Brightness	Standard Type* Super High Brightness* Super Wide Viewing Angle*		
SXGA 1280x1024	Mounting Compatible						Standard Type 2ch LVDS-IF Compatible	Super High Brightness

Mitsubishi Electric color thin-film transistor liquid-crystal display (TFT-LCD) modules are produced utilizing advanced imaging and color reproduction technologies and come in a variety of sizes to match diversified needs. With applications including point of sale (POS) terminals, vending and ticketing machines, bank automatic teller machines (ATMs) and monitors in vehicles and boats, our TFT-LCD modules have become an essential part of society and people's lives today. Features include excellent visibility, stylish design, simplicity of use and customer-focused product development.



Special	i.	
	9.0"	19.2"
QHD 960x540	Super Wide Viewing Angle	
1/3HD 1920x360	LVDS-IF Compatible	Standard Type **

^{*}The pin assignment is compatible, but the connector model name is different. **There are Landscape(AA192AA01) and Portrait(AA192AA51).

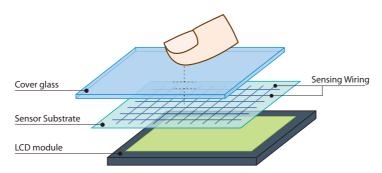
Color TFT-LCD Modules for Industrial Use with Touch Panel

■ TFT-LCD Modules with PCAP* Touch Panel (NEW)

There is a growing demand in the industrial equipment market for intuitive touch interfaces like those on smartphones and tablet PCs. Mitsubishi Electric has responded to that demand with new LCD modules employing PCAP touch panel technology for superior visibility and durability. Our unique TFT array processing technology coupled with low-resistance material has paved the way to a breakthrough development in microfine sensing wires for touch panels. You can now say goodbye to color shift and hello to superior visibility without the need for any transparent conductive film like ITO**. Our proprietary detective processing technologies deliver seamless performance through a 2.8-mm-thick protective glass that's designed for superior durability. The touch panel's

sensors can detect a user's touch even if he or she is wearing gloves or water drops exist on the screen. Everything, including the LCD module's touch panel, control board, driver software, and glass bonding, has been integrated during manufacturing to deliver all its outstanding features in one neat package. This integrated assembly process ensures a highly reliable user interface environment that delivers steady performance in the toughest industrial or outdoor environments.

* PCAP: Projected Capacitive **ITO: Indium-tin-oxide



Simplified image of TFT-LCD PCAP Touch Panel



Intuitive touch



With gloves

■ TFT-LCD Modules with 4-wire resistive Touch Panel

We offer a complete line of highly versatile industrial LCD modules equipped with a 4-wire resistive touch panel designed to meet a world of industrial equipment needs. Our integrated assembly method builds reliability into every LCD module with touch panel.



Glass bonding and touch panel options are also available. Please contact our sales office.

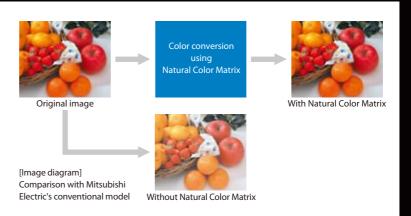
White LED Backlighting

White light-emitting diodes (LEDs), which consume less power and have superior electrical properties compared to their conventional cold cathode fluorescent lamp(CCFL) counterparts, are increasingly being used as LCD backlights. Among pioneers in the use of white LEDs, Mitsubishi Electric was the first to complete introducing LED into industrial-use LCD line-up. White LED backlights are used in all our standard product models as well as our high-brightness products designed especially for outdoor use.



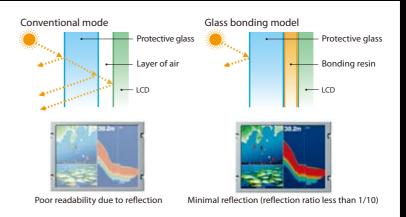
Natural Color Matrix

Today, industrial-use LCDs are incorporated into a range of different equipment where they display a wide variety of content. An increasing number of these applications require natural color reproduction. Mitsubishi Electric's unique Natural Color Matrix color conversion technology was introduced as a standard feature in the company's industrial-use LCDs beginning from the early stages of production providing stunningly vivid color reproduction.



Glass Bonding Technology

Outdoor-use equipment incorporating LCDs often comes equipped with a glass panel to protect the LCD surface. However, the reflection of sunlight off the surface of the LCD can adversely affect visibility. As a solution, Mitsubishi Electric has introduced bonding of the LCD and protective glass with resin. This minimizes the reflection of sunlight and realizes superior visibility for products with protective glass.



Wide Product Line-up

A diverse line-up of TFT-LCD modules is available, including a full range of standard resolution displays. Examples of special industrial-use LCDs include a 9.0-inch quarter-high-definition (QHD) resolution monitor ideal for camera monitor applications and a wide 19.2-inch full high-definition monitor that is one-third the height of conventional displays.




Specification

Specification																
						Feat	ures*						/R>			
Screen Size (inch)	Resolution (pixel)	Model Name	جَبُ LED Driver	Natural Color Matrix	Solor Saturation 72%	🗹 Low Reflection	* Transflective	💨 Super High Brightness	📋 Super Wide Viewing Angle	Feed Forward Driving (Motion Improvement Technology)	Electric Interface	Brightness (cd/mႆ)	Contrast Ratio	Viewing Angle (°) <u d=""><l r=""></l></u>	Number of Colors	Outline Dimensions (mm) <w><h><d></d></h></w>
4.3	Wide-VGA (800x480)	AA043MA01		~							CMOS	200	400:1	45/65, 65/65	262K/16.7M	103.0x67.5x5.3
	Wide-VGA	AA050ME01									CMOS	420	450:1	65/45, 65/65	16.7M	118.5x77.8x3.5
5.0	(800x480)	AA050MG01							~		CMOS	800	900:1	85/85, 85/85	16.7M	118.5x84.7x3.9
	QVGA (320x240)	AA057QD01	~								CMOS	450	800:1	80/60, 80/80	262K	144.0x104.6x8.8
5.7	VGA	AA057VF12 (NEW	~	~				~			CMOS	1100	600:1	80/60, 80/80	262K	135x104.6x8.85
	(640x480)	AA057VG12 (NEW	~	~			~				CMOS	500*2	185:1*2	50/65, 80/80*2	262K	135x104.6x8.85
	VGA	AA065VE11 (NEW		V				V			LVDS	1300	600:1	80/60, 80/80	262K/16.7M	154.0x121.0x11.0
6.5	(640x480)	AA065VE13 (NEW		~		~		~			LVDS	1300	600:1	80/60, 80/80	262K/16.7M	154.0x121.0x11.0
		AA070MC01 (NEW	~	~				~	~		LVDS	1000	1000:1	85/85, 85/85	262K/16.7M	169.8x109.7x8.9
	Wide-VGA (800x480)	AA070MC11 (NEW		~				~	~		LVDS	1300	1000:1	85/85, 85/85	262K/16.7M	169.8x109.7x8.9
		AA070ME01 (NEW	~	~				~			LVDS	1000	800:1	60/80, 80/80	262K/16.7M	169.8x109.7x8.9
	VGA (640x480)	AA084VJ01 (NEW	~	~							LVDS	800	800:1	80/60, 80/80	262K/16.7M	199.5x149.0x9.7
		AA084VJ11 (NEW		V				~			LVDS	1500	800:1	80/60, 80/80	262K/16.7M	199.5x149.0x9.7
		AA084VL01 (NEW		~			~				CMOS	300*2	200:1*2	(50/70), (80/80)	262K	199.5x149.0x11.5
9.4	SVGA (800x600)	AA084SC01 (NEW	~	~	~				~		LVDS	600	1000:1	85/85, 85/85	262K/16.7M	199.5x149.0x9.7
8.4		AA084SD01 (NEW	~	~							LVDS	600	600:1	80/60, 80/80	262K/16.7M	199.5x149.0x9.7
		AA084SD11 (NEW		~				~			LVDS	1200	600:1	80/60, 80/80	262K/16.7M	199.5x149.0x9.7
	XGA (1024x768)	AA084XE01 (NEW	~	~							LVDS	500	600:1	80/60, 80/80	262K/16.7M	199.5x149.0x9.7
		AA084XE11 (NEW		~				~			LVDS	1000	600:1	80/60, 80/80	262K/16.7M	199.5x149.0x9.7
	Wide-VGA (800x480)	AA090ME01		~	~				~		LVDS	400	900:1	85/85, 85/85	262K/16.7M	219.0x136.2x9.5
		AA090MF01		~							LVDS	800	800:1	80/60, 80/80	262K/16.7M	219.0x136.2x9.5
9.0		AA090MF11 (NEW		~				~			LVDS	1500	800:1	80/60, 80/80	262K/16.7M	219.0x136.2x9.5
	QHD (960x540)	AA090AA01	~		V				~	~	LVDS	400	1000:1	85/85, 85/85	262K/16.7M	217.0x130.0x9.5
	Wide-XGA (1280x768)	AA090TA01 (NEW		~					~		LVDS	800	1000:1	85/85, 85/85	262K/16.7M	219.0x136.2x9.5
	VGA (640x480) SVGA (800x600)	AA104VJ02 (NEW	~	~							LVDS	800	800:1	80/60, 80/80	262K/16.7M	230.0x180.2x9.5
10.4		AA104VJ12 (NEW		~				~			LVDS	1500	800:1	80/60, 80/80	262K/16.7M	230.0x180.2x9.5
		AA104SJ02 (NEW	>	~	~				~		LVDS	600	1000:1	85/85, 85/85	262K/16.7M	230.0x180.2x9.5
		AA104SL02 (NEW	~	~							LVDS	700	700:1	80/60, 80/80	262K/16.7M	230.0x180.2x9.5
		AA104SL12 (NEW		~				~			LVDS	1200	700:1	80/60, 80/80	262K/16.7M	230.0x180.2x9.5
	XGA (1024x768)	AA104XF02 (NEW	~	~							LVDS	600	700:1	80/80, 80/80	262K/16.7M	230.0x180.2x9.5
		AA104XF12 (NEW		~				~			LVDS	1000	700:1	80/80, 80/80	262K/16.7M	230.0x180.2x9.5

^{*1} White LED backlights are used in all models.
*2 Transmissive mode

						Feat	ures*					Electric interface Brightness (cd/m̂)	Contrast Ratio	Viewing Angle (°) <u d=""><l r=""></l></u>	Number of Colors	Outline Dimensions (mm) <w><h><d></d></h></w>
Screen Size (inch)	Resolution (pixel)	Model Name	्रें ट्रे	Natural Color Matrix	Color Saturation 72%	🗹 Low Reflection	Transflective	╬ Super High Brightness	📵 Super Wide Viewing Angle	Feed Forward Driving (Motion Improvement Technology)	Electric Interface					
10.6	Wide-XGA	AA106TA01 (NEW	~	>				~	~		LVDS	1000	1000:1	85/85, 85/85	262K/16.7M	250.0x157.0x8.9
10.0	(1280x768)	AA106TA11 (NEW		>				~	~		LVDS	1000	1000:1	85/85, 85/85	262K/16.7M	250.0x157.0x8.9
		AA121SU01 (NEW	V	\							LVDS	800	600:1	80/80, 80/80	262K/16.7M	260.5x203.0x9.5
12.1	SVGA (800x600)	AA121SU11 (NEW		>				~			LVDS	1500	600:1	80/80, 80/80	262K/16.7M	260.5x203.0x9.5
		AA121ST01 (NEW	V	~	~				~		LVDS	600	1000:1	85/85, 85/85	262K/16.7M	260.5x203.0x9.5
	XGA (1024x768)	AA121XN01 (NEW	V	~							LVDS	700	600:1	80/80, 80/80	262K/16.7M	260.5x203.0x9.5
		AA121XN11 (NEW		~				~			LVDS	1300	600:1	80/80, 80/80	262K/16.7M	260.5x203.0x9.5
	Wide-XGA (1280x800)	AA121TD01	V	~							LVDS	800	700:1	80/60, 80/80	262K/16.7M	283.0x185.1x9.7
		AA121TD11 (NEW		>				~			LVDS	1500	700:1	80/60, 80/80	262K/16.7M	283.0x185.1x9.7
14.1	Wide-XGA (1280x800)	AA141TC01		>							LVDS	800	700:1	80/60, 80/80	262K/16.7M	326.0x216.5x16.0
		AA150XS02			~				~		LVDS	350	1000:1	85/85, 85/85	262K/16.7M	326.0x255.0x16.6
15.0	XGA (1024x768)	AA150XS11		>	~			~	~		LVDS	1100	1000:1	85/85, 85/85	262K/16.7M	326.0x255.0x16.6
15.0		AA150XT01		>							LVDS	800	800:1	60/80, 80/80	262K/16.7M	326.0x255.0x16.6
		AA150XT11		>				~			LVDS	1500	800:1	60/80, 80/80	262K/16.7M	326.0x255.0x16.6
17.0	SXGA (1280x1024)	AA170EC01 NEW		>	~						LVDS	600	800:1	80/60, 80/80	262K/16.7M	358.5x296.5x16.9
17.5	Wide-XGA (1280x768)	AA175TD01		>							LVDS	700	700:1	80/60, 80/80	262K/16.7M	404.0x258.0x16.2
19.0	SXGA (1280x1024)	AA190EA01		~				>			LVDS	1500	800:1	80/80, 80/80	262K/16.7M	404.2x330.0x14.9
10.2	1/3HD	AA192AA01	~	>							LVDS	500	700:1	80/60, 80/80	262K/16.7M	496.0x109.2x13.9
19.2 (1	(1920x360)	AA192AA51 (NEW	~	>							LVDS	650	700:1	80/80, 60/80	262K/16.7M	496.0x109.2x13.9

^{*1} White LED backlights are used in all models.
*2 Transmissive mode



COLOR TFT-LCD MODULES FOR INDUSTRIAL USE

Please see here in detail. http://www.MitsubishiElectric.com

Keep safety first in your circuit designs!

•Mitsubishi Electric Corporation puts the maximum effort into making LCD products better and more reliable, but there is always the possibility that trouble may occur with them. Trouble with LCD may lead to personal injury, fire or property damage. Remember to give due consideration to safety when making your circuit designs, with appropriate measures such as(i) placement of substitutive, auxiliary circuits,(ii) use of non-flammable material and(iii) prevention against any malfunction or mishap.

Notes regarding these materials

- These materials are intended as a reference to assist our customers in the selection of the Mitsubishi LCD product best suited to the customer's application; they do not convey any license under any intellectual property rights, or any other rights, belonging to Mitsubishi Electric Corporation or a third party. Mitsubishi Electric Corporation assumes no responsibility for any damage, or infringement of any third-party's rights, originating in the use of any product data, diagrams, charts or circuit application examples contained in these materials. All information contained in these materials, including product data, diagrams and charts, represent information on products at the time of publication of these materials, and are subject to change by Mitsubishi Electric Corporation without notice due to product information on the reasons. It is therefore recommended that customers contact Mitsubishi Electric Corporation or an authorized Mitsubishi LCD product distributor for the latest product information before purchasing a product listed herein. Mitsubishi Electric Corporation LCDs are not designed or manufactured for use in a device or system that is used under circumstances in which human life is potentially at stake. Please contact Mitsubishi Electric Corporation or an authorized Mitsubishi Electric Corporation, vehicular, medical, aerospace, nuclear, or undersea repeater use. The prior written approval of Mitsubishi Electric Corporation is necessary to reprint or reproduce these materials in whole or in part. If these products or technologies are subject to the Japanese export control restrictions, they must be exported under a license from the Japanese government and cannot be imported into a country other than the approved destination. Any diversion or reexport control laws and regulations of Japan and/or the country of destination is prohibited. Please contact Mitsubishi Electric Corporation or an authorized Mitsubishi Electric LCD product distributor for further details on these materials or the products c
- •All products in this catalog are designed and produced by Melco Display Technology Inc. The pictures shown in the displays are simulated images. VGA and XGA are registered trademarks of IBM Corporation. All other products and company names mentioned herein are trademarks and/or registered trademarks of their respective companies.

MITSUBISHI ELECTRIC CORPORATION HEAD OFFICE: TOKYO BLDG., 2-7-3, MARUNOUCHI, CHIYODA-KU, TOKYO 100-8310, JAPAN

http://www.MitsubishiElectric.com

VEGETABLE

X-ON Electronics

Largest Supplier of Electrical and Electronic Components

Click to view similar products for TFT Displays & Accessories category:

Click to view products by Mitsubishi manufacturer:

Other Similar products are found below:

F3ET2-005-150 HDA430T-3G1H NB7W-KBA04 NB-ATT01 NB5Q-ATT01 NB5Q-KBA04 NB-CN001 OAI-80038AA-2008-A 315-U004B15300 UMSH-8596MD-34T (REV D) TCG121WXLRXVNNANX35 EIC-LCD-1080P T-55619GD065J-LW-ABN

TCG104SVLPEANN-AN30 NL6448BC33-70 NL6448BC20-30D NL10276BC16-06 NL192108AC10-01D NL12880BC20-05BD NL8060BC26-35BA NL8060BC31-50F TM070DDHG03-40 PTPW16-070WV1S02 PTPW17-070WV1S02 PTPW16-084SV1S02 MTD0300ECP06DF-1 DEM 320240T VMX-PW-N (A-TOUCH) DEM 480128B TMH-PW-N (A-TOUCH) DEM 480272P VMX-PW-N (C-TOUCH) DEM 480272Q VMX-PW-N (A-TOUCH) DEM 480272Q VMX-PW-N (C-TOUCH) DEM 640480E TMH-PW-N (A-TOUCH) DEM 800480K1 TMH-PW-N (A-TOUCH) DEM 800480K2 TMH-PW-N (A-TOUCH) DEM 800480K3 TMH-PW-N (C-TOUCH) DEM 800480K4 TMH