1W isolated DC-DC converter Fixed input voltage, unregulated dual output









- Continuous short-circuit protection
- No-load input current as low as 8mA
- Operating ambient temperature range: -40°C to +105℃
- High efficiency up to 85%
- Compact SMD package
- I/O isolation test voltage: 1.5k VDC
- Industry standard pin-out
- IEC62368, UL62368, EN62368 approved

A_XT-1WR3 series are specially designed for applications where two isolated voltage is required in a distributed power supply system. They are suitable for: pure digital circuits, low frequency analog circuits, relay-driven circuits and data switching circuits.

Selection	Guide					
		Input Voltage (VDC)	О	utput	Full Load	Capacitive
Certification	Part No.	Nominal (Range)	Voltage (VDC)	Current (mA) Max./Min.	Efficiency (%) Min./Typ.	Load(µF) Max.*
UL/CE/CB	A1205XT-1WR3		±5	±100/±10	78/82	1200
	A12Y7XT-1WR3		±7.5	±67/±7	78/82	470
	A1209XT-1WR3	12 (10.8-13.2)	±9	±56/±6	79/83	470
	A1212XT-1WR3		±12	±42/±5	79/83	220
	A1215XT-1WR3		±15	±34/±4	79/83	220
	A1224XT-1WR3		±24	±21/±3	81/85	100
UL/CE/CB	A1515XT-1WR3	15 (13.5-16.5)	±15	±34/±4	79/83	220
,,	A2405XT-1WR3		±5	±100/±10	76/82	1200
	A2409XT-1WR3		±9	±56/±6	77/83	470
	A2412XT-1WR3	24 (21.6-26.4)	±12	±42/±5	77/83	220
	A2415XT-1WR3	(21.0 20.4)	±15	±34/±4	77/83	220
	A2424XT-1WR3		±24	±21/±3	79/85	100

Noto: *	The specified	mavimum	oangoith (o	load for r	accitive an	d poadtive	output is identica	
INOIE:	THE SDECINED	HIGKIIIUIII	CODOCIIIVE	IOGG IOLL	JUSHIVE CITI	a neaanve i	ourbur is id e nifica	

Input Specifications							
Item	Operating (Conditions	Min.	Тур.	Max.	Unit	
		±5VDC/±7.5VDC output		102/8	107/		
	12V input	±9VDC/±12VDC/±15VDC output		101/8	106/		
Input Current		±24VDC output		99/8	103/		
(full load / no-load)	15V input			81/8	85/	mA	
	24V input	±5VDC/±9VDC/±12VDC/±15VDC 51		51/8	55/		
		±24VDC output		50/8	53/		
Reflected Ripple Current*				15	-		
	12VDC inpu	t	-0.7	_	18	VDC	
Surge Voltage(1sec. max.)	15VDC inpu	t	-0.7	_	21		
	24VDC input		-0.7	_	30		
Input Filter			Capacitance filter				
Hot Plug			Unavailable				

Note: * Reflected ripple current testing method please see DC-DC Converter Application Notes for specific operation. **MORNSUN®**

MORNSUN Guangzhou Science & Technology Co., Ltd.

Item	Operating Condition	s	Min.	Тур.	Max.	Unit	
Voltage Accuracy			See	output regulat	tion curves (F	g. 1)	
Linear Regulation	Input voltage chang	e: ±1%	-	_	1.2		
		±5VDC output	-	5	15		
	10%-100% load	±7.5VDC output	-	5	15	%	
Land Damidaklan		±9VDC output	-	3	10		
Load Regulation		±12VDC output	-	3	10		
		±15VDC output	-	3	10		
		±24VDC output		2	10		
Ripple & Noise*	20MHz bandwidth	±5VDC/±7.5VDC/±9VDC/ ±12VDC/±15VDC output	-	30	75	mVp-r	
		±24VDC output		50	100		
Temperature Coefficient	Full load			±0.02		%/℃	
Short-Circuit Protection				Continuous,	self-recovery		

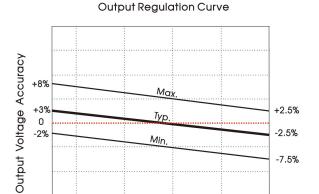
General Specification	S				
Item	Operating Conditions	Min.	Тур.	Max.	Unit
Isolation	Input-output electric strength test for 1 minute with a leakage current of 1mA max.	1500	_		VDC
Insulation Resistance	Input-output resistance at 500VDC	1000			M Ω
Isolation Capacitance	Input-output capacitance at 100kHz/0.1V		20		pF
Operating Temperature	Derating when operating temperature ≥ 100°C, (see Fig. 2)	-40	-	105	
Storage Temperature		-55	-	125	℃
Case Temperature Rise	Ta=25℃		25		
Storage Humidity	Non-condensing	5		95	%RH
Reflow Soldering Temperature*		Peak temp. over 217°C	≤ 245 °C, maxin	num duration	time≤60s
Vibration		10-15	0Hz, 5G, 0.75m	nm. along X, Y	and Z
Switching Frequency	Full load, nominal input voltage	-	260	-	kHz
MTBF	MIL-HDBK-217F@25℃	3500		-	k hours
Moisture Sensitivity Level (MSL)	IPC/JEDEC J-STD-020D.1		Lev	vel 1	
Note: * For actual application, please	e refer to IPC/JEDEC J-STD-020D.1.	1			

Mechanical Specifications							
Case Material	Black plastic; flame-retardant and heat-resistant (UL94 V-0)						
Dimensions	15.24 x 11.40 x 7.25 mm						
Weight	1.4g(Typ.)						
Cooling Method	Free air convection						

Electromagnetic Compatibility (EMC)									
Emissions	CE	CISPR32/EN55032	CLASS B						
ETTHISSIONS	RE	CISPR32/EN55032	CLASS B						
Immunity	ESD	IEC/EN61000-4-2	Air ±8kV, Contact ±6kV perf. Criteria B						
Note: Refer to Fig.4 for recommended circuit test.									

10% 20%

Typical Performance Curves



Output Current Percentage (Nominal Input Voltage)

100%

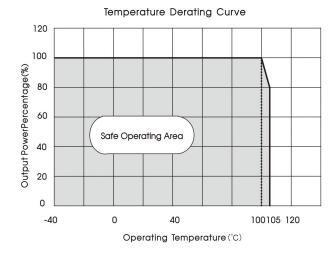
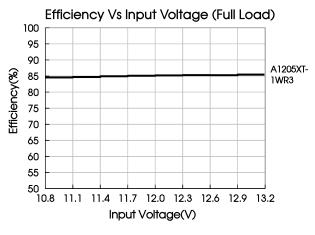
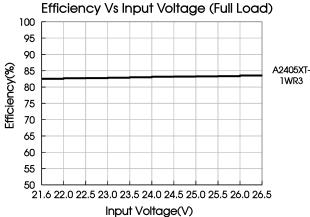
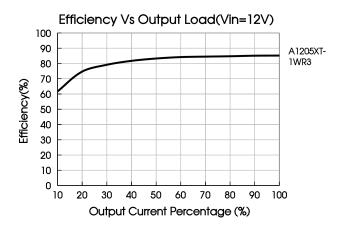


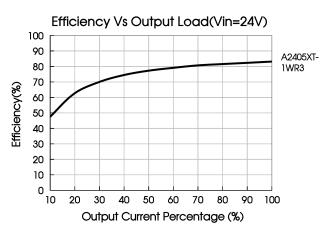
Fig. 2











Design Reference

1. Typical application

Input and/or output ripple can be further reduced, by connecting a filter capacitor from the input and/or output terminals to ground as shown in Fig.3.

Choosing suitable filter capacitor values is very important for a smooth operation of the modules, particularly to avoid start-up problems caused by capacitor values that are too high. For recommended input and output capacitor values refer to Table 1.

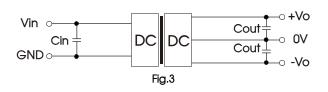


Table 1: Recommended input and output capacitor values

Vin	Cin	Vo	Cout
12VDC	2.2µF/25V	±5VDC	4.7µF/16V
15VDC	2.2µF/25V	±7.5VDC	1µF/16V
24VDC	1µF/50V	±9VDC	1µF/16V
		±12VDC	1µF/25V
			0.47µF/25V
		+24VDC	0.47uF/50V

2. EMC compliance circuit

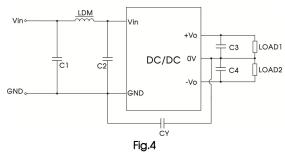


Table 2: EMC recommended circuit value table

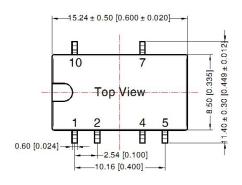
Emissions	C1	4.7μF/50V
	C2	4.7µF/50V
	CY	270pF/2kV
	C3	Refer to the Cout in table 1
	C4	Refer to the Cout in table 1
	LDM	6.8µH

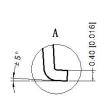
3. For additional information, please refer to DC-DC converter application notes on www.mornsun-power.com

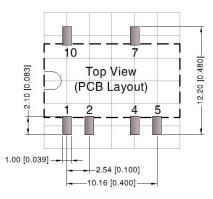
Dimensions and Recommended Layout

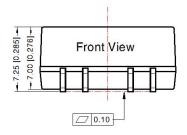


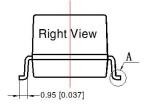












Note: Grid 2.54*2.54mm

Pin-Out							
Pin	Mark						
1	GND						
2	Vin						
4	OV						
5	-Vo						
7	+Vo						
10	NC						

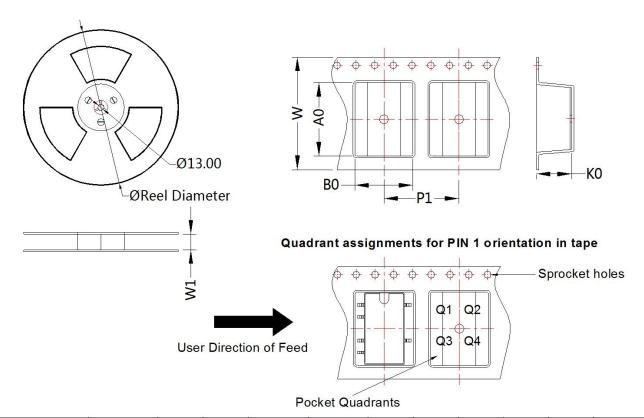
Note:

Unit: mm[inch]

Pin section tolerances: $\pm 0.10[\pm 0.004]$ General tolerances: $\pm 0.25[\pm 0.010]$

NC: Pin to be isolated from circuitry

Tape and Reel Info



Device	Package Type	Pin	SPQ	Reel Diameter (mm)	Reel Width W1 (mm)	A0 (mm)	B0 (mm)	K0 (mm)	P1 (mm)	W (mm)	Pin1 Quadrant
A_XT-1WR3	SMD	6	500	330.0	24.5	15.64	12.4	7.45	16.0	24.0	Q1

Notes:

- For additional information on Product Packaging please refer to <u>www.mornsun-power.com</u>. Tube Packaging bag number: 58210023, Roll Packaging bag number: 58210034;
- If the product is not operated within the required load range, the product performance cannot be guaranteed to comply with all parameters in the datasheet;
- 3. The maximum capacitive load offered were tested at input voltage range and full load;
- 4. Unless otherwise specified, parameters in this datasheet were measured under the conditions of Ta=25°C, humidity<75%RH with nominal input voltage and rated output load;
- 5. All index testing methods in this datasheet are based on our company corporate standards;
- 6. We can provide product customization service, please contact our technicians directly for specific information;
- 7. Products are related to laws and regulations: see "Features" and "EMC";
- 8. Our products shall be classified according to ISO14001 and related environmental laws and regulations, and shall be handled by qualified units.

MORNSUN Guangzhou Science & Technology Co., Ltd.

Address: No. 5, Kehui St. 1, Kehui Development Center, Science Ave., Guangzhou Science City, Huangpu District, Guangzhou, P. R. China Tel: 86-20-38601850 Fax: 86-20-38601272 E-mail: info@mornsun.cn www.mornsun-power.com

MORNSUN®

MORNSUN Guangzhou Science & Technology Co., Ltd.

X-ON Electronics

Largest Supplier of Electrical and Electronic Components

Click to view similar products for Power Management Modules category:

Click to view products by MORNSUN manufacturer:

Other Similar products are found below:

FPF1C2P5BF07A FPF1C2P5MF07AM FH2000NPBAP LD05-23B12R2 IF1205S-1WR3 A1205XT-1WR3 E1215XT-1WR3 A0505S-1WR2 A2415S-1WR2 A2415S-1WR3 F2405S-2WR3 FD30-18S12B3 IA0505KS-2W IA1205KS-2W IA2412KS-2W B1212S-1W URA2412YMD-15WR3 UWF1212S-1WR3 VRA2405YMD-6WR3 URB4805S-3WR3 VRB2412YMD-20WR3 B1215S-2WR3 URB4815YMD-30WR3 B1224S-1WR3 B1505S-1WR3 A1212S-1WR3 B1215LS-1WR2 B2405LS-1WR3 VRB2405LD-15WR3 HCS2-24D15 RD5-12S24W RD5-110S05W RD5-110S12W RD25-5S12F MAS15-12-W MAS15-24-W FAS15-12-W RALT15-05H12-WIT RAS25-5-W RAS25-12-W RAS25-24-W BB-WSK-HAC-2 LD15-23B03R2 F1212S-1WR3 TAS5-15-WEDT WRB1209S-3WR2 ZY2424FLS-1W ZY0505AS-1W ZY2412IFS-1W B0505S-1WS