

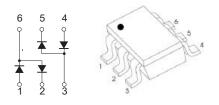


# Product data sheet

www.msksemi.com







SOT-363

# BAV99DW

SWITCHING DIODE

#### FEATURES

- Fast Switching Speed
- Ultra-Small Surface Mount Package
- For General Purpose Switching Applications
- High Conductance

± 	=	+		
.KJG				
= +	=	E 共		

MAKING: KJG

#### Maximum Ratings @Ta=25℃

Parameter	Symbol	Limit	Unit
Peak Repetitive Peak Reverse Voltage Working Peak Reverse Voltage DC Blocking Voltage	V <sub>RRM</sub> V <sub>RWM</sub> V <sub>R</sub>	75	V
Forward Continuous Current	I <sub>FM</sub>	300	mA
Average Rectified Output Current	Ιο	150	mA
Non-Repetitive Peak Forward Surge Current @ t=8.3 ms	I <sub>FSM</sub>	2.0	А
Power Dissipation	PD	200	mW
Thermal Resistance Junction to Ambient	$R_{ heta JA}$	625	°C/W
Operating Junction Temperature	TJ	150	°C
Storage Temperature	T <sub>STG</sub>	-55~+150	°C

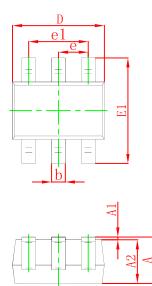
### **ELECTRICAL CHARACTERISTICS(T**<sub>a</sub>=25℃ unless otherwise specified)

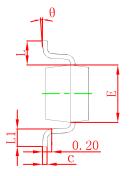
Parameter	Symbol	Test conditions	Min	Тур	Max	Unit
Reverse voltage V <sub>(BR)</sub>		Ι <sub>R</sub> =2.5μΑ	75			V
Reverse current	lr	V <sub>R</sub> =75V			2.5	μA
		VR=20V			25	nA
Forward voltage	VF	I⊧=1mA			0.715	V
		I⊧=10mA			0.855	
		l⊧=50mA			1	
		I⊧=150mA			1.25	
Total capacitance	Total capacitance C <sub>tot</sub> VR=0,f=1MHz				2	pF
<b>Reverse recovery time</b> $t_{rr}$ $I_F = I_R = 10 \text{mA}, I_{rr} = 0.1 \times I_R, R_L = 10 \text{mA}$		$I_F$ = $I_R$ =10mA, $I_{rr}$ =0.1× $I_R$ , $R_L$ =100 $\Omega$			4	ns





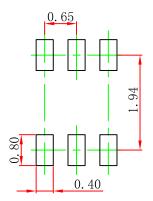
## SOT-363 Package Outline Dimensions





Symbol	Dimensions In Millimeters		Dimensions In Inches		
Symbol	Min	Max	Min	Max	
А	0.900	1.100	0.035	0.043	
A1	0.000	0.100	0.000	0.004	
A2	0.900	1.000	0.035	0.039	
b	0.150	0.350	0.006	0.014	
С	0.100	0.150	0.004	0.006	
D	2.000	2.200	0.079	0.087	
E	1.150	1.350	0.045	0.053	
E1	2.150	2.400	0.085 0.094		
e	0.650 TYP		0.026	6 TYP	
e1	1.200	1.400	0.047	0.055	
L	0.525 REF		0.021 REF		
L1	0.260	0.460	0.010	0.018	
θ	0°	8°	0°	8°	

## SOT-363 Suggested Pad Layout



Note:

1.Controlling dimension:in millimeters.

2.General tolerance:±0.05mm.

3. The pad layout is for reference purposes only.

#### **REEL SPECIFICATION**

P/N	PKG	QTY
BAV99DW	SOT-363	3000





# <u>Attention</u>

■ Any and all MSKSEMI Semiconductor products described or contained herein do not have specifications that can handle applications that require extremely high levels of reliability, such as life-support systems, aircraft's control systems, or other applications whose failure can be reasonably expected to result in serious physical and/or material damage. Consult with your MSKSEMI Semiconductor representative nearest you before using any MSKSEMI Semiconductor products described or contained herein in such applications.

■ MSKSEMI Semiconductor assumes no responsibility for equipment failures that result from using products at values that exceed, even momentarily, rated values (such as maximum ratings, operating condition ranges, or other parameters) listed in products specifications f any and all MSKSEMI Semiconductor products described orcontained herein.

■ Specifications of any and all MSKSEMI Semiconductor products described or contained herein stipulate the performance, characteristics, and functions of the described products in the independent state, and are not guarantees of the performance, characteristics, and functions of the described products as mounted in the customer's products or equipment. To verify symptoms and states that cannot be evaluated in an independent device, the customer should always evaluate and test devices mounted in the customer's products or equipment.

■ MSKSEMI Semiconductor. strives to supply high-quality high-reliability products. However, any and all semiconductor products fail with someprobability. It is possible that these probabilistic failures could give rise to accidents or events that could endanger human lives, that could give rise to smoke or fire, or that could cause damage to other property. When designing equipment, adopt safety measures so that these kinds of accidents or events cannot occur. Such measures include but are not limited to protective circuits anderror prevention circuits for safedesign, redundant design, and structural design.

■ In the event that any or all MSKSEMI Semiconductor products (including technical data, services) described or contained herein are controlled under any of applicable local export control laws and regulations, such products must not be exported without obtaining the export license from theauthorities concerned in accordance with the above law.

■ No part of this publication may be reproduced or transmitted in any form or by any means, electronic or mechanical, including photocopying and recording, or any information storage or retrieval system, or otherwise, without the prior written permission of MSKSEMI Semiconductor.

■ Information (including circuit diagrams and circuit parameters) herein is for example only ; it is not guaranteed for volume production. MSKSEMI Semiconductor believes information herein is accurate and reliable, but no guarantees are made or implied regarding its use or any infringements of intellectual property rights or other rights of third parties.

■ Any and all information described or contained herein are subject to change without notice due to product/technology improvement, etc. Whendesigning equipment, referto the "Delivery Specification" for the MSKSEMI Semiconductor productthat you intend to use.

# **X-ON Electronics**

Largest Supplier of Electrical and Electronic Components

Click to view similar products for Diodes - General Purpose, Power, Switching category:

Click to view products by MSKSEMI manufacturer:

Other Similar products are found below :

MCL4151-TR3 MMBD3004S-13-F RD0306T-H DSE010-TR-E BAV17-TR BAV19-TR 1N3611 NTE156A NTE574 NTE6244 1SS181-TP 1SS400CST2RA SDAA13 SHN2D02FUTW1T1G LS4151GS08 FC903-TR-E 1N4449 1N456A 1N4934-E3/73 1N914B 1N914BTR 1SS226-TP RFUH20TB3S D291S45T BAV300-TR BAW56DWQ-7-F BAW75-TAP MM230L-CAA IDW40E65D1 JAN1N3600 JAN1N4153-1 JAN1N4454-1 JAN1N4454UR-1 LL4151-GS18 053684A SMMSD4148T3G 707803H NSVDAN222T1G CDSZC01100-HF LL4150-M-08 1N4454-TR BAV70HDW-7 BAS28-7 JANTX1N6640 BAW56HDW-13 BAS28 TR VS-HFA04SD60STR-M3 NSVM1MA152WKT1G 1SS388-TP RGP30D-E3/73