

Please download the latest datasheet of LDB212G4005C-001 from the official website of Murata Manufacturing

Co., Ltd.

https://www.murata.com/en-global/products/productdetail?partno=LDB212G4005C-001

LDB212G4005C-001





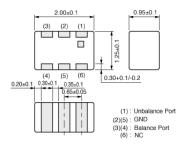






Appearance & Shape





^{*} Terminal of "NC" should be connected the floating land.



Chip type SMD baluns constructed with copper conductor and ceramic material.

Ideal for high-frequency applications.

Small-size and low-loss baluns can be customized for the balance impedance of 50ohm to 200ohm.

- 1. Available in the 2300MHz to 2500MHz frequency range.
- 2. Impedance at balanced terminals is 50ohm.
- 3. Small, Low-profiled SMD.
- 4. Low loss.
- 5. Available in tape and reel packing for automatic mounting.



Packaging Information

Packaging	Specifications	Minimum Order Quantity
-	180mm Embossed Tape	4000

1 of 3

Attention

1. This datasheet is downloaded from the website of Murata Manufacturing Co., Ltd. Therefore, it's specifications are subject to change or our products in it may be discontinued without advance notice. Please check with our sales representatives or product engineers before ordering.

2. This datasheet has only typical specifications because there is no space for detailed specifications.

Therefore, please review our product specifications or consult the approval sheet for product specifications before ordering



URL: https://www.murata.com/

Last updated :2018/09/28

^{*} All the technical data and information contained herein are subject to change without prior notice. (in mm

Note: This datasheet may be out of date

Please download the latest datasheet of LDB212G4005C-001 from the official website of Murata Manufacturing

 $\underline{\text{Co., Ltd.}} \\ \text{https://www.murata.com/en-global/products/productdetail?partno=LDB212G4005C-001} \\$

LDB212G4005C-001



Applications	WLAN BT	
Center Frequency	2400.00MHz	
Frequency Range	2300.00MHz to 2500.00MHz	
Insertion Loss I)	0.80dB max. (at 25°C)	
Insertion Loss II)	0.90dB max. (-40 to +85°C)	
Unbalance Impedance (Nom.)	50Ω	
Balance Impedance (Differential) (Nom.)	50Ω	
Unbalance Port VSWR	2.00 max. (Balance Port:at 50ohm)	
Power Capacity	0.5W	
Operating Temperature Range	-40°C to 85°C	
L x W (size)	2.00x1.25mm	
Thickness(max.)	1.05mm	

2 of 3

Attention

1. This datasheet is downloaded from the website of Murata Manufacturing Co., Ltd. Therefore, it's specifications are subject to change or our products in it may be discontinued without advance notice. Please check with our sales representatives or product engineers before ordering. 2.This datasheet has only typical specifications because there is no space for detailed specifications.

Therefore, please review our product specifications or consult the approval sheet for product specifications before ordering



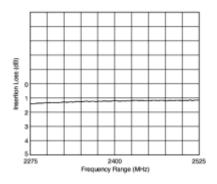
URL: https://www.murata.com/

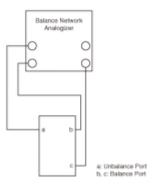
Co., Ltd.

https://www.murata.com/en-global/products/productdetail?partno=LDB212G4005C-001

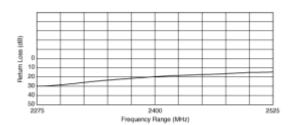
LDB212G4005C-001



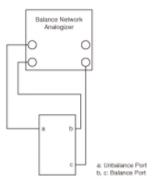




Insertion Loss Characteristics



Measurement Circuit of Insertion Loss



Characteristics of Unbalance Port VSWR

Measurement Circuit of Unbalance Port VSWR

3 of 3

Attention

1. This datasheet is downloaded from the website of Murata Manufacturing Co., Ltd. Therefore, it's specifications are subject to change or our products in it may be discontinued without advance notice. Please check with our sales representatives or product engineers before ordering.

2. This datasheet has only typical specifications because there is no space for detailed specifications.

Therefore, please review our product specifications or consult the approval sheet for product specifications before ordering



URL: https://www.murata.com/

Last updated : 2018/09/28

X-ON Electronics

Largest Supplier of Electrical and Electronic Components

Click to view similar products for Signal Conditioning category:

Click to view products by Murata manufacturer:

Other Similar products are found below:

MAPDCC0001 MAPDCC0004 PD0409J5050S2HF 880157 HHS-109-PIN DC1417J5005AHF AFS14A30-2185.00-T3 AFS14A35-1591.50-T3 DS-323-PIN B39321R801H210 1A0220-3 JP510S LFB212G45SG8C341 LFB322G45SN1A504 LFL182G45TC3B746 SF2159E 30057 FM-104-PIN CER0813B MAPDCC0005 3A325 40287 41180 ATB3225-75032NCT BD0810N50100AHF BD2425J50200AHF C5060J5003AHF JHS-115-PIN JP503AS DC0710J5005AHF DC2327J5005AHF DC3338J5005AHF 43020 LFB2H2G60BB1C106 LFL15869MTC1B787 X3C19F1-20S XC3500P-20S 10013-20 SF2194E CDBLB455KCAX39-B0 TGL2208-SM, EVAL RF1353C 1E1305-3 1F1304-3S 1G1304-30 B0922J7575AHF 2020-6622-20 TP-102-PIN TP-103-PIN BD1222J50200AHF