

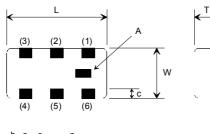
## Balance Matching BAND PASS FILTER

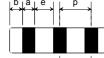
1. Characteristics (at -40 $\sim$ +85 °C)

Tentative Part Number	LFB182G45BG7D948		
Unbalance Port Impedance (Nominal)	50 Ω(Nominal)		
Balance Port Impedance (Nominal)	Conjugate match to Nordic nRF51xx series(CSP)		
Center Frequency	2450.00 MHz		
Frequency Range (BW)	2450.00 ± 50.00 MHz		
Insertion Loss in BW	2.90 dB max. at 25 °C 3.25 max. at -40 ~ +85 °C		
Attenuation (Absolute value)	2.3 dB min. at 2800.00 MHz 29.0 dB min. at 4800.00 ~ 5000.00 MHz 14.0 dB min. at 7200.00 ~ 7500.00 MHz		
Unbalance Port V.S.W.R.in BW.	3.6 max.		
Balance Port V.S.W.R.in BW	3.1 max.		
Amplitude Balance	3.0 dB max		
Phase Differency	180+/-16.5 deg.		
Power Capacity	500 mW max.		

3. Land Pattern

### 2. Construction, Dimensions & Marking





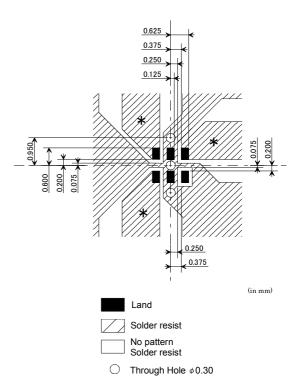
Mark A			Meaning Directional Input Mark						
							(in mm)		
Mark	Dime	ension Mark		1	Dimension	Mark	Dimension		
L	1.6	±0.1	a	0.2±0.1		е	0.3±0.1		
w	0.8	±0.1	b	0.20+0.10/-0.15		р	$0.50 \pm 0.05$		
Т	0.7	0.7 max.		0.15±0.10		-	-		
TERMINAL CONFIGURATION									
Terminal No. Termi		inal Name		Terminal No	Tern	Terminal Name			
(1) Unbe		lance Port		(4)	Ba	Balance Port			
(.)		/							

 (1)
 Unbalance Port
 (4)
 Balance Port

 (2)
 GND(D C fee d)
 (5)
 GND

 (3)
 Balance Port
 (6)
 NC

 • Terminal of "NC "should be fixed to the no connected pattern.



\*Line width to be designed to match 50  $\Omega$  characteristic impedance, depending on PCB material and thickness.

All the technical data and information contained herein are subject to change without prior notice.



# 

#### PLEASE READ THIS NOTICE BEFORE USING OUR PRODUCTS.

Please make sure that your product has been evaluated and confirmed from the aspect of the fitness for the specifications of our product when our product is mounted to your product.

All the items and parameters in this product specification/datasheet/catalog have been prescribed on the premise that our product is used for the purpose, under the condition and in the environment specified in this specification. You are requested not to use our product deviating from the condition and the environment specified in this specification.

Please note that the only warranty that we provide regarding the products is its conformance to the specifications provided herein. Accordingly, we shall not be responsible for any defects in products or equipment incorporating such products, which are caused under the conditions other than those specified in this specification.

WE HEREBY DISCLAIMS ALL OTHER WARRANTIES REGARDING THE PRODUCTS, EXPRESS OR IMPLIED, INCLUDING WITHOUT LIMITATION ANY WARRANTY OF FITNESS FOR A PARTICULAR PURPOSE, THAT THEY ARE DEFECT-FREE, OR AGAINST INFRINGEMENT OF INTELLECTUAL PROPERTY RIGHTS.

The product shall not be used in any application listed below which requires especially high reliability for the prevention of such defect as may directly cause damage to the third party's life, body or property. You acknowledge and agree that, if you use our products in such applications, we will not be responsible for any failure to meet such requirements.

Furthermore, YOU AGREE TO INDEMNIFY AND DEFEND US AND OUR AFFILIATES AGAINST ALL CLAIMS, DAMAGES, COSTS, AND EXPENSES THAT MAY BE INCURRED, INCLUDING WITHOUT LIMITATION, ATTORNEY FEES AND COSTS, DUE TO THE USE OF OUR PRODUCTS IN SUCH APPLICATIONS.

- Aircraft equipment.

- Aerospace equipment
   Power plant control equipment
- Undersea equipment.
- Medical equipment.
  - al equipment. Transportation equipment (vehicles, trains, ships, elevator, etc.).
- Traffic signal equipment. Disaster prevention / crime prevention equipment.
- Burning / explosion control equipment
- Application of similar complexity and/ or reliability requirements to the applications listed in the above.

We expressly prohibit you from analyzing, breaking, Reverse-Engineering, remodeling altering, and reproducing our product. Our product cannot be used for the product which is prohibited from being manufactured, used, and sold by the regulations and laws in the world.

We do not warrant or represent that any license, either express or implied, is granted under any our patent right, copyright, mask work right, or our other intellectual property right relating to any combination, machine, or process in which our products or services are used. Information provided by us regarding third-party products or services does not constitute a license from us to use such products or services or a warranty or endorsement thereof. Use of such information may require a license from a third party under the patents or other intellectual property of the third party, or a license from us under our patents or other intellectual property.

Please do not use our products, our technical information and other data provided by us for the purpose of developing of mass-destruction weapons and the purpose of military use.

Moreover, you must comply with "foreign exchange and foreign trade law", the "U.S. export administration regulations", etc.

Please note that we may discontinue the manufacture of our products, due to reasons such as end of supply of materials and/or components from our suppliers.

Customer acknowledges that Murata will, if requested by you, conduct a failure analysis for defect or alleged defect of Products only at the level required for consumer grade Products, and thus such analysis may not always be available or be in accordance with your request (for example, in cases where the defect was caused by components in Products supplied to Murata from a third party).

By signing on specification sheet or approval sheet, you acknowledge that you are the legal representative for your company and that you understand and accept the validity of the contents herein.

When you are not able to return the signed version of specification sheet or approval sheet within 90 days from receiving date of specification sheet or approval sheet, it shall be deemed to be your consent on the content of specification sheet or approval sheet.

Customer acknowledges that engineering samples may deviate from specifications and may contain defects due to their development status. We reject any liability or product warranty for engineering samples.

In particular we disclaim liability for damages caused by

• the use of the engineering sample other than for evaluation purposes, particularly the installation or integration in the product to be sold by you,

deviation or lapse in function of engineering sample,

• improper use of engineering samples.

We disclaims any liability for consequential and incidental damages.

If you can't agree the above contents, you should inquire our sales.

All the technical data and information contained herein are subject to change without prior notice.

## **X-ON Electronics**

Largest Supplier of Electrical and Electronic Components

Click to view similar products for Signal Conditioning category:

Click to view products by Murata manufacturer:

Other Similar products are found below :

MAPDCC0001 MAPDCC0004 PD0409J5050S2HF 880157 HHS-109-PIN DC1417J5005AHF AFS14A30-2185.00-T3 AFS14A35-1591.50-T3 DS-323-PIN B39321R801H210 1A0220-3 JP510S LFB212G45SG8C341 LFB322G45SN1A504 LFL182G45TC3B746 SF2159E 30057 FM-104-PIN CER0813B MAPDCC0005 3A325 40287 41180 ATB3225-75032NCT BD0810N50100AHF BD2425J50200AHF C5060J5003AHF JHS-115-PIN JP503AS DC0710J5005AHF DC2327J5005AHF DC3338J5005AHF 43020 LFB2H2G60BB1C106 LFL15869MTC1B787 X3C19F1-20S XC3500P-20S 10013-20 SF2194E CDBLB455KCAX39-B0 TGL2208-SM, EVAL RF1353C 1E1305-3 1F1304-3S 1G1304-30 B0922J7575AHF 2020-6622-20 TP-102-PIN TP-103-PIN BD1222J50200AHF