$\frac{7.7 \pm 0.38}{(.303 \pm .015)}$

 0.46 ± 0.05

(.018 ± .002) DIA. 3 PLCS.

Trimmer Potentiometers

Lead Sealed Type Multiturn PV12 Series

PV12 Series

Features

- 1. Multiturn / Cermet / Sealed
- 2. Available in both top and side adjustment
- 3. Units can be pre-adjusted at clockwise, counter-clockwise or standard 50 % position
- 4. RoHS compliant*
- 5. For trimmer applications/processing guidelines, click here



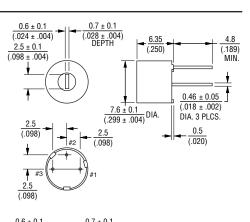
#2

∕_ #3

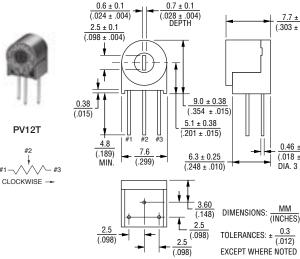
 \sim #1-

#1

CLOCKWISE -



BOURNS



Top Adjustment

Part Number	Power Rating (W)	I otal Resistance Value		TCR (ppm/°C)	
PV12P100A01B00	0.5 (70 °C)	4	10 ohm ± 10 %	±100	
PV12P200A01B00	0.5 (70 °C)	4	20 ohm ± 10 %	±100	
PV12P500A01B00	0.5 (70 °C)	4	50 ohm ± 10 %	±100	
PV12P101A01B00	0.5 (70 °C)	4	100 ohm ± 10 %	±100	
PV12P201A01B00	0.5 (70 °C)	4	200 ohm ± 10 %	±100	
PV12P501A01B00	0.5 (70 °C)	4	500 ohm ± 10 %	±100	
PV12P102A01B00	0.5 (70 °C)	4	1k ohm ± 10 %	±100	
PV12P202A01B00	0.5 (70 °C)	4	2k ohm ± 10 %	±100	
PV12P502A01B00	0.5 (70 °C)	4	5k ohm ± 10 %	±100	
PV12P103A01B00	0.5 (70 °C)	4	10k ohm ± 10 %	±100	
PV12P203A01B00	0.5 (70 °C)	4	20k ohm ± 10 %	±100	
PV12P253A01B00	0.5 (70 °C)	4	25k ohm ± 10 %	±100	
PV12P503A01B00	0.5 (70 °C)	4	50k ohm ± 10 %	±100	
PV12P104A01B00	0.5 (70 °C)	4	100k ohm ± 10 %	±100	
PV12P204A01B00	0.5 (70 °C)	4	200k ohm ± 10 %	±100	
PV12P254A01B00	0.5 (70 °C)	4	250k ohm ± 10 %	±100	
PV12P504A01B00	0.5 (70 °C)	4	500k ohm ± 10 %	±100	
PV12P105A01B00	0.5 (70 °C)	4	1M ohm ± 10 %	±100	

Operating Temperature Range: -55 to +125 °C

Soldering Method: Wave (Single and Dual)





*RoHS Directive 2015/863, Mar. 31, 2015 and Annex.

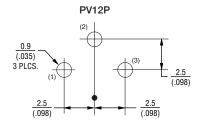
Specifications are subject to change without notice. Users should verify actual device performance in their specific applications. The products described herein and this document are subject to specific legal disclaimers as set forth on the last page of this document, and at www.bourns.com/docs/legal/disclaimer.pdf

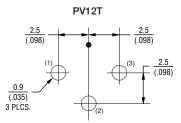
Side Adjustment

Part Number	Power Rating (W)	Number of Turns (Effective Rotation Angle)	Total Resistance Value	TCR (ppm/°C)
PV12T100A01B00	0.5 (70°C)	4	10 ohm ± 10 %	±100
PV12T200A01B00	0.5 (70°C)	4	20 ohm ± 10 %	±100
PV12T500A01B00	0.5 (70°C)	4	50 ohm ± 10 %	±100
PV12T101A01B00	0.5 (70°C)	4	100 ohm ± 10 %	±100
PV12T201A01B00	0.5 (70°C)	4	200 ohm ± 10 %	±100
PV12T501A01B00	0.5 (70°C)	4	500 ohm ± 10 %	±100
PV12T102A01B00	0.5 (70°C)	4	1k ohm ± 10 %	±100
PV12T202A01B00	0.5 (70°C)	4	2k ohm ± 10 %	±100
PV12T502A01B00	0.5 (70°C)	4	5k ohm ± 10 %	±100
PV12T103A01B00	0.5 (70°C)	4	10k ohm ± 10 %	±100
PV12T203A01B00	0.5 (70°C)	4	20k ohm ± 10 %	±100
PV12T253A01B00	0.5 (70°C)	4	25k ohm ± 10 %	±100
PV12T503A01B00	0.5 (70°C)	4	50k ohm ± 10 %	±100
PV12T104A01B00	0.5 (70°C)	4	100k ohm ± 10 %	±100
PV12T204A01B00	0.5 (70°C)	4	200k ohm ± 10 %	±100
PV12T254A01B00	0.5 (70°C)	4	250k ohm ± 10 %	±100
PV12T504A01B00	0.5 (70°C)	4	500k ohm ± 10 %	±100
PV12T105A01B00	0.5 (70°C)	4	1M ohm ± 10 %	±100

Operating Temperature Range: -55 to +125 °C Soldering Method: Wave (Single and Dual)

Standard Mounting Holes





DIMENSIONS: $\frac{MM}{(INCHES)}$ TOLERANCES: $\pm \frac{0.1}{(.004)}$ EXCEPT WHERE NOTED



Specifications are subject to change without notice. Users should verify actual device performance in their specific applications. The products described herein and this document are subject to specific legal disclaimers as set forth on the last page of this document, and at www.bourns.com/docs/legal/disclaimer.pdf.

Characteristics

Temperature Cycle	ΔTR : ±2% ΔV.S.S.: ±1%	
Humidity	ΔTR : ±2% IR : 100M ohm min.	
Vibration (20G)	ΔTR : ±1% ΔV.S.S.: ±1%	
Shock (100G)	ΔTR : ±1% ΔV.S.S.: ±1%	
Temperature Load Life	ΔTR : ±3% ΔV.S.S.: ±2%	
Low Temperature Exposure	ΔTR : ±3% ΔV.S.S.: ±1.5%	
High Temperature Exposure	ΔTR : ±3% ΔV.S.S.: ±1.5%	
Rotational Life	∆TR : ±3% (200 cycles)	
	ATD : Total Desistance Change	

Typical Part Marking

3-Digit Date Code and Manufacturing Code

- First digit indicates year of manufacture;
- Last two digits indicate week of manufacture;
- 4th digit is suffix for manufacturing location:

C = Costa Rica

Example: 604C = Manufactured in 2016, week 4, Costa Rica

Resistance Code

- Resistance code marking as shown in the *Part Numbering Resistance Table*.

Part Numbering

Series -	Trimming Potentio		
	Lead Sealed 7 mm	Round, 4-Turns	
P = 1	ent Direction/Lead op, Triangle Side, Triangle	Туре	
Expr The f the t		res. ures are significant digits as the number of zeros	;;
	Resistance (Ohms)	Resistance Code	
	10 20 50	100 200 500	
	100 200	101 201	-
	500 1,000 2,000	501 102 202	
	5,000 10,000 20.000	502 103 203	
	25,000	253 503	
	50,000 100.000	104	
	100,000 200,000 250,000 500,000	104 204 254 504	-

Individual Specification

A01 = Standard Type Packaging _____

B00 = Tube (50 pcs. per tube)



Specifications are subject to change without notice. Users should verify actual device performance in their specific applications. The products described herein and this document are subject to specific legal disclaimers as set forth on the last page of this document, and at www.bourns.com/docs/legal/disclaimer.pdf.

Legal Disclaimer Notice

BOURNS

This legal disclaimer applies to purchasers and users of Bourns[®] products manufactured by or on behalf of Bourns, Inc. and its affiliates (collectively, "Bourns").

Unless otherwise expressly indicated in writing, Bourns[®] products and data sheets relating thereto are subject to change without notice. Users should check for and obtain the latest relevant information and verify that such information is current and complete before placing orders for Bourns[®] products.

The characteristics and parameters of a Bourns[®] product set forth in its data sheet are based on laboratory conditions, and statements regarding the suitability of products for certain types of applications are based on Bourns' knowledge of typical requirements in generic applications. The characteristics and parameters of a Bourns[®] product in a user application may vary from the data sheet characteristics and parameters due to (i) the combination of the Bourns[®] product with other components in the user's application, or (ii) the environment of the user application itself. The characteristics and parameters of a Bourns[®] product always verify the actual performance of the Bourns[®] product in their specific devices and applications, and make their own independent judgments regarding the amount of additional test margin to design into their device or application to compensate for differences between laboratory and real world conditions.

Unless Bourns has explicitly designated an individual Bourns[®] product as meeting the requirements of a particular industry standard (e.g., ISO/TS 16949) or a particular qualification (e.g., UL listed or recognized), Bourns is not responsible for any failure of an individual Bourns[®] product to meet the requirements of such industry standard or particular qualification. Users of Bourns[®] products are responsible for ensuring compliance with safety-related requirements and standards applicable to their devices or applications.

Bourns[®] products are not recommended, authorized or intended for use in nuclear, lifesaving, life-critical or life-sustaining applications, nor in any other applications where failure or malfunction may result in personal injury, death, or severe property or environmental damage. Unless expressly and specifically approved in writing by two authorized Bourns representatives on a case-by-case basis, use of any Bourns[®] products in such unauthorized applications might not be safe and thus is at the user's sole risk. Life-critical applications include devices identified by the U.S. Food and Drug Administration as Class III devices and generally equivalent classifications outside of the United States.

Bourns expressly identifies those Bourns[®] standard products that are suitable for use in automotive applications on such products' data sheets in the section entitled "Applications." Unless expressly and specifically approved in writing by two authorized Bourns representatives on a case-by-case basis, use of any other Bourns[®] standard products in an automotive application might not be safe and thus is not recommended, authorized or intended and is at the user's sole risk. If Bourns expressly identifies a sub-category of automotive application in the data sheet for its standard products (such as infotainment or lighting), such identification means that Bourns has reviewed its standard product and has determined that if such Bourns[®] standard product is considered for potential use in automotive applications, it should only be used in such sub-category of automotive applications, it should only be used in such sub-category of automotive applications product in the data sheet as compliant with the AEC-Q standard or "automotive grade" does not by itself mean that Bourns has approved such product for use in an automotive application.

Bourns[®] standard products are not tested to comply with United States Federal Aviation Administration standards generally or any other generally equivalent governmental organization standard applicable to products designed or manufactured for use in aircraft or space applications. Bourns expressly identifies Bourns[®] standard products that are suitable for use in aircraft or space applications on such products' data sheets in the section entitled "Applications." Unless expressly and specifically approved in writing by two authorized Bourns representatives on a case-by-case basis, use of any other Bourns[®] standard product in an aircraft or space application might not be safe and thus is not recommended, authorized or intended and is at the user's sole risk.

The use and level of testing applicable to Bourns[®] custom products shall be negotiated on a case-by-case basis by Bourns and the user for which such Bourns[®] custom products are specially designed. Absent a written agreement between Bourns and the user regarding the use and level of such testing, the above provisions applicable to Bourns[®] standard products shall also apply to such Bourns[®] custom products.

Users shall not sell, transfer, export or re-export any Bourns[®] products or technology for use in activities which involve the design, development, production, use or stockpiling of nuclear, chemical or biological weapons or missiles, nor shall they use Bourns[®] products or technology in any facility which engages in activities relating to such devices. The foregoing restrictions apply to all uses and applications that violate national or international prohibitions, including embargos or international regulations. Further, Bourns[®] products and Bourns technology and technical data may not under any circumstance be exported or re-exported to countries subject to international sanctions or embargoes. Bourns[®] products may not, without prior authorization from Bourns and/or the U.S. Government, be resold, transferred, or re-exported to any party not eligible to receive U.S. commodities, software, and technical data.

To the maximum extent permitted by applicable law, Bourns disclaims (i) any and all liability for special, punitive, consequential, incidental or indirect damages or lost revenues or lost profits, and (ii) any and all implied warranties, including implied warranties of fitness for particular purpose, non-infringement and merchantability.

For your convenience, copies of this Legal Disclaimer Notice with German, Spanish, Japanese, Traditional Chinese and Simplified Chinese bilingual versions are available at:

Web Page: <u>http://www.bourns.com/legal/disclaimers-terms-and-policies</u> PDF: http://www.bourns.com/docs/Legal/disclaimer.pdf

X-ON Electronics

Largest Supplier of Electrical and Electronic Components

Click to view similar products for Trimmer Resistors - SMD category:

Click to view products by Murata manufacturer:

Other Similar products are found below :

 43WR5KLFTR
 5712-305-403E17
 TS3YJ501MR15
 TS3YJ503MR15
 TS4YL203MR10
 43WR100KLFTR
 G32AT-B101
 G32AT-B201

 G32AT-B203
 G32AT-B501
 G32AT-B502
 G32AT-B503
 G32BT-B502
 G32BT-B503
 G43AT-B201
 G43SAT1-B101
 G43SAT1-B101

 G43SAT1-B102
 G43SAT1-B201
 G43SAT1-B202
 G43SAT1-B501
 G43SAT1-B503
 PVG5A102C03R00
 PVG5A203C03R00

 35WR5KLFTR
 35WR10KLFTR
 35WR1KLFTR
 CA6XVSMD-100KA2525
 CA6XVSMD-10KA2525
 CA6XVSMD-2K5A2525

 1806WSMD-5K
 1806PSMD-5K
 3214G-1-203E
 43WR10LFTR
 PVG5A103C03R00
 PVG5A202C03R00
 3314G-1-103E

 PVG3G103C01R00
 PVG3A205C01R00
 PVG3A200C01R00
 TC42X-2-104E
 PVG5H102C03B00
 3214W-1-103G
 3224W-2-101E
 3361S-1

 200GLF
 3224W-2-201E
 3224W-1-502G
 3224W-1-105G
 3214X-2-502E
 3214X-2-502E