

M12 female 0° A-cod. with cable

PUR 8x0.25 gy UL/CSA+drag ch. 3m

Female straight

M12, 8-pole

Art-No. 7005 - M12 Lite - (plastic hexagonal screw) on request

with cable sleeves


Plastic housings with good resistance against chemicals and oils.

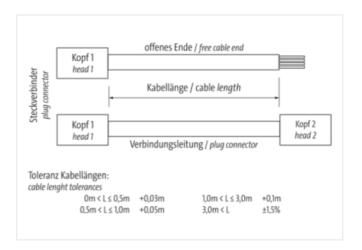
The resistance to aggressive media should be individually tested for your application. Further details on request.

Further cable lengths on request.

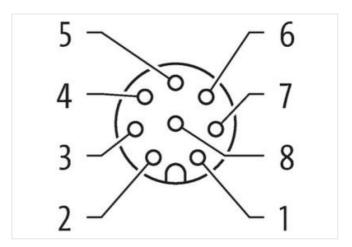
Link to Product

Illustration



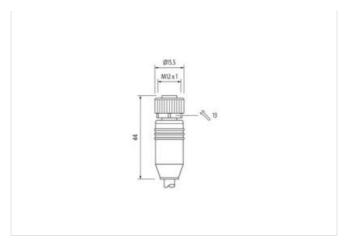


_	─ WH	
	BN	
`	GN	
i S	YE	
	GY	
	PK	
	BU	
	RD	





stay connected



Product may differ from Image











Cable length	3 m
Side 1	
Tightening torque	0,6 Nm
Mounting method	inserted, screwed
Coating contact	gold plated
Family construction form	M12
Thread	M12 x 1
Cable outlet	straight
Coding	A
Material contact	Copper alloy
Material	PUR
No. of poles	8
Width across flats	SW13
Degree of protection (EN IEC 60529)	IP65, IP66K, IP67
Side 2	
Stripping length (jacket)	60 mm
Family construction form	free cable end
Commercial data	
ECLASS-6.0	27279218
ECLASS-7.0	27279218
ECLASS-8.0	27279218
ECLASS-9.0	27060311
ECLASS-10.1	27060311
ECLASS-11.1	27060311
ECLASS-12.0	27060311
ETIM-5.0	EC001855
customs tariff number	85444290
GTIN	4048879196437
Packaging unit	1
Electrical data Supply	
Operating voltage AC max.	30 V
Operating voltage DC max.	30 V

The information in this Product-PDF has been compiled with the utmost care. Liability for the correctness completeness and topicality of the information is restricted to gross negligence. Version: 2024-08-16



stay connected

Current operating per contact max.	2 A	
Diagnostics		
Status indication LED	no	
Installation Connection		
Stripping length (jacket)	60 mm	
Mounting set	M12 x 1	
Gender	female	
Device protection Electrical		
Degree of protection (EN IEC 60529)	IP65, IP67, IP66K	
Additional condition protection degree	inserted, screwed	
Pollution Degree	3	
Rated surge voltage	0,8 kV	
Material group (IEC 60664-1)		
Mechanical data		
Contour for corrugated hose	without	
Mechanical data Material data		
Coating of fitting	nickel plated	
Color contact carrier	green	
Material screw connection	Zinc die-casting	
Environmental characteristics Climatic		
Operating temperature min.	-25 °C	
Operating temperature max.	85 °C	
Additional condition temperature range	depending on cable quality	
Important installation notes		
Note on strain relief	Protect the connectors by suitable measures from mechanical loads, e.g. by the usage of cable ties	
Note on bending radius	Protect the connectors by suitable measures from mechanical loads, e.g. by the usage of cable ties. Attention: Observe the permissible bending radii when laying cables, as the IP protection class can be endangered by excessive bending forces.	
Conformity		
•	DIN FN 61076 2 101 (M12)	
Product standard	DIN EN 61076-2-101 (M12)	
Installation Cable		
wire arrangement	brown, white, red, blue, pink, gray, yellow, green	
Cable identification	292	
Cable Type	3	
Jacket Color	gray	
Type of Certificate	cURus	
Amount stranding	1	
Stranding	8 wires around Core filler twisted	
Filler	yes	
wire arrangement	brown, white, red, blue, pink, gray, yellow, green	
Cable weigth	52,8 g/m	
Material jacket	PUR	
Shore hardness jacket	90 ± 5 Shore A	
Freedom from ingredients (jacket)	lead-free, cadmium-free, CFC-free, halogen-free, silicone-free	
Outer-diameter (jacket)	5,8 mm	
Tolerance outer diameter (sheath)	± 5 %	
Material wire insulation	PP	
Amount wires	8	
	10	
Outer diameter insulation	1,2 mm	
	±5%	
Outer diameter insulation		



stay connected

Amount strands (wire)	32
Diameter of single wires	0,1 mm
Conductor crosssection (wire)	0,25 mm ²
Material conductor wire	Stranded copper wire, bare
Conductor type (wire)	strand class 6
Nominal voltage AC max.	300 V
Current load capacity (standard)	to DIN VDE 0298-4
Current load capacity min. wire	3 A
Electrical resistance line constant wire	79 Ω/km @ 20 °C
AC withstand voltage (wire - wire)	2,5 kV @ 60 s
Power frequency withstand voltage (wire - jacket)	2,5 kV @ 60 s
Min. operating temperature (static)	-40 °C
Max. operating temperature (fixed)	80 °C / 90 °C @ 10000 h Operation
Operating temperature min. (dynamic)	-25 °C
Operating temperature max. (dynamic)	80 °C / 90 °C @ 10000 h Operation
Flame resistance	IEC 60332-2-2 UL 1581 § 1100 FT2 UL 1581 § 1090
chemical resistance	Good, application-related testing
Gasoline resistance	Good, application-related testing
Oil resistance	DIN EN 60811-404 Good, application-related testing
Bending radius (fixed)	5 x Outer diameter
Bending radius (dynamic)	10 x Outer diameter
No. of bending cycles (C-track)	10 Mio. @ 25 °C
Traversing distance (C-track)	10 m @ 25 °C horizontal
Travel speed (C-track)	3 m/s @ 25 °C
No. of torsion cycles	2 Mio.
Torsion stress	± 180 °/m
Torsion speed	35 cycles/min

X-ON Electronics

Largest Supplier of Electrical and Electronic Components

Click to view similar products for Circular DIN Connectors category:

Click to view products by Murr Elektronik manufacturer:

Other Similar products are found below:

D38999/20MJ37PB 75-190222-09G FRCIR030FP-36-10P-F80 FRCIR08F-18-19S-F80 FRCIR08R-36-7S-F80 8R3006A18M0033 PT05A-14-18SW(023) PT05A-14-5SX GTC01A-22-28P PT05A1832SW PT05A2041SX PT05SE1832SWLC PT05SE1832SYLC GTC030-20-27PW-LC ACC06AF-20-23P(003) 1210500311 1210503216 ACS00F-16-10S(003) ACS06AF-16-10P(003) D38999/42FE35AN D38999/46WE6SN MS3100F22-23S MS3100R36-5S MS3101E28-21S MS3101E2821SX MS3102E184PW MS310314S-5P MS310314S-6P MS310314S-7P MS310322-8S MS3114F10-6P MS3116E8-4SW MS3122E10-6PW MS3456W28-21PZ-LC C18213N21 CA3100E14S-9PB CA3100E14SA7P CA3100E16-10S CA3100E16S-8PBF80 CA3100E18-1SBF80A176 CA3100E20-7SB-F80-A176 CA3100E22-14SB CA3100E22-14SBF80 CA3100E22-19PBF80 CA3100E22-22SB CA3100E22-22SBF80 CA3100E22-2SBF80 CA3100E22-7PB CA3100E28-21PWB02 CA3100E32-15PB