MYC-JX8MX CPU Module

- > NXP i.MX 8M Quad Application Processor based on 1.3 GHz Arm Cortex-A53 and 266MHz Cortex-M4 Cores
- > 1GB / 2GB LPDDR4, 8GB eMMC Flash, 256Mbit QSPI Flash
- > On-board Gigabit Ethernet PHY
- > ROHM Power Management IC (PMIC)
- > 0.5mm pitch 314-pin MXM 3.0 Expansion Connector
- Supports Working Temperature Ranging from -25°C to 80°C
- Supports Running Yocto Linux, Ubuntu Linux, Android




Figure 1-1 MYC-JX8MX CPU Module (delivered with installed heatsink by default)

Measuring 82mm by 52mm, the <u>MYC-JX8MX CPU Module</u> provides an outstanding embedded solution for Scanning/Imaging, Building Automation and Smart Home, Human Machine Interface (HMI), Machine Vision and more other consumer and industrial applications which requires high multi-media performance.

The <u>MYC-JX8MX</u> is based on NXP i.MX8M Quad processor featuring 1.3GHz quad ARM Cortex-A53 cores and a real-time ARM Cortex-M4 co-processor. It is a minimum system integrated with CPU, LPDDR4, eMMC, QSPI Flash, GigE PHY and PMIC. All controller signals are brought out through one 0.5mm pitch 314-pin MXM 3.0 Expansion Connector. It is a Linux-ready ARM SoM ideal for your next embedded design and provided with Linux and Android software packages for development.

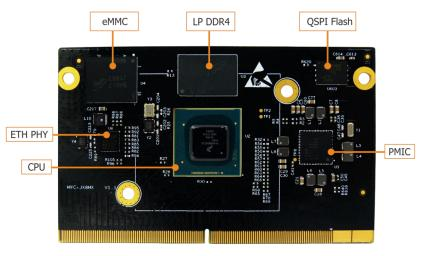


Figure 1-2 MYC-JX8MX CPU Module

A development board <u>MYD-JX8MX</u> is also available for evaluating the <u>MYC-JX8MX CPU Module</u>. It takes full features of the i.MX8M processor to provide rich peripheral interfaces and signals through connectors and headers. It is a solid reference design for users to develop their own carrier boards when using the MYC-JX8MX as their controller boards; it is also a complete evaluation platform for i.MX8M based solutions. MYIR offers <u>MY-CAM003M MIPI Camera Module</u> and <u>MY-LVDS070C 7-inch LCD Module</u> as options for the board.




Figure 1-3 MYD-JX8MX Development Board Top-view

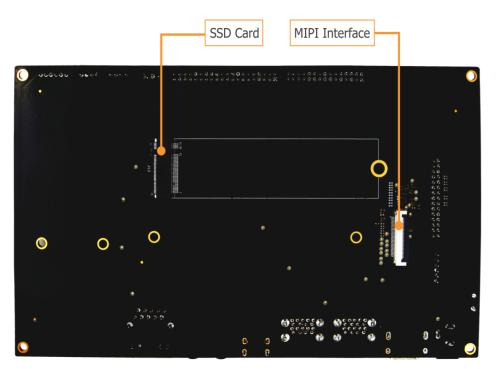


Figure 1-4 MYD-JX8MX Development Board Bottom-view

Hardware Specification

The MYC-JX8MX CPU Module is using NXP's 17 x 17 mm, 0.65 mm pitch, FCBGA bare die package i.MX 8M Quad Application Processor (MIMX8MQ6CVAHZAB) which is based on 1.3GHz quad Arm Cortex-A53 and 266MHz Cortex-M4 cores.

The <u>i.MX 8M family</u> of applications processors (i.MX 8M Dual / 8M QuadLite / 8M Quad) represent NXP's latest market of connected streaming audio/video devices, scanning/imaging devices, and various devices requiring high-performance, low-power processors. The i.MX 8M processors feature advanced implementation of a dual/quad Arm® Cortex®-A53 core, which operates at speeds of up to 1.3 GHz. A general-purpose Cortex®-M4 core processor is for low-power processing. The DRAM controller supports 32-bit/16-bit LPDDR4, DDR4, and DDR3L memory. There are a number of other interfaces for connecting peripherals, such as WLAN, Bluetooth, GPS, displays, and camera sensors. The i.MX 8M Quad and i.MX 8M Dual processors have hardware acceleration for video playback up to 4K, and can drive the video outputs up to 60 fps. Although the i.MX 8M QuadLite processor does not have hardware acceleration for video decode, it allows for video playback with software decoders if needed.

Security	Main CPU Platform	Connectivity and I/O
TrustZone	Quad Cortex-A53	1 GB Ethernet (IEEE1588, EEE, and AVB)
DRM Ciphers	32 KB I-cache 32 KB D-cache	S/PDIF Rx and Tx, 12S/SAI x6
Secure Clock	NEON FPU	123/341.40
eFuse Key Storage		PCIe 2.0 x2 (1-lane, each)
Random Number	1 MB L2 Cache	
32 KB Secure RAM	Low Power, Security CPU	USB 3.0/2.0 OTG x2
	Cortex-M4	UART x4, 5 Mbps I2C x4, SPI x3
System Control	16 KB I-cache 16 KB D-cache	
Smart DMA x2	256 КВ ТСМ	HDMI 2.0a output HDCP 2.2
Timer x3		MIPI DSI Display x1 MIPI CSI2 Capture x2
THIRT NO	Multimedia	
PWM x4	3D Graphics: 4 Shader OpenGL/ES 3.1, CL 1.2, Vulkan	External Memory
Watchdog x3	4Kp60 HEVC/H.265 4Kp60 VP9 4Kp30 H.264 Decoder and VP9	LPDDR4-3200 DDR4-2400 DDR3L-1600
Temp Monitor	1080p60 MPEG-2, MPEG-4p2,	
Secure JTAG	VC-1, VP8, RV9, AVS, MJPEG, H.263 Decoder	2x eMMC 5/SD 3 NAND CTL (BCH62)
Temperature Sensor	4Kp60 Display	QuadSPI (XIP)

Figure 1-5 i.MX 8M System Block Diagram

Mechanical Parameters

- Dimensions: 82mm x 50mm
- PCB Layers: 10-layer design
- Power supply: +5V/0.5A
- Working temperature: -25~80 Celsius

Processor

 NXP i.MX 8M Quad Processor based on 1.3GHz Quad ARM Cortex-A53 and 266MHz Cortex-M4 cores (MIMX8MQ6CVAHZAB by default)

Memory

- 1GB / 2 GB LPDDR4 (supports up to 4GB LPDDR4)
- 8GB eMMC Flash (supports up to 64GB eMMC)
- 256Mbit QSPI Flash

Peripherals and Signals Routed to Pins

MYC-JX8MX Pinouts Description

- One 10/100/1000M Ethernet PHY
- Power Management IC (ROHM BD71837MWV)
- 0.5mm pitch 314-pin MXM 3.0 Expansion Connector
 - 1 x 10/100/1000Mbps Ethernet
 - 3 x Serial ports
 - 3 x I2C
 - 2 x SPI
 - 4 x PWM
 - 3 x USB 3.0
 - 2 x PCIe
 - 6 x I2S / SAI
 - 2 x MIPI Camera Sensor Interface
 - 1 x JTAG
 - 1 x HDMI 2.0a output

- Up to 108 GPIOs

Note: the peripheral signals brought out to the expansion interface are listed in maximum number. Some signals are reused. Please refer to the processor datasheet.

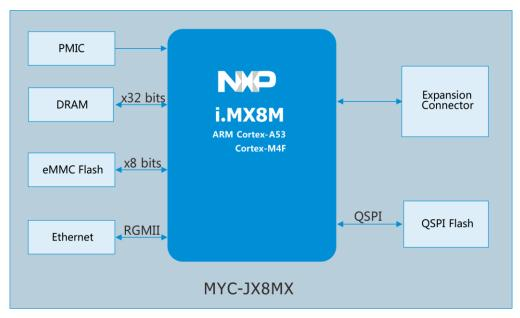


Figure 1-6 MYC-JX8MX CPU Module Function Block Diagram

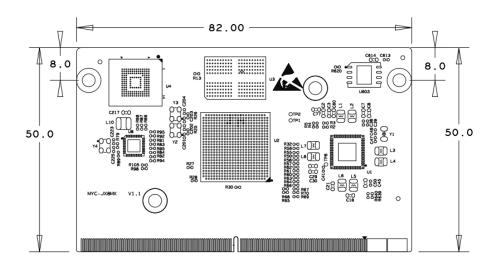


Figure 1-7 MYC-JX8MX Dimensions Chart

Software Features

MYIR's <u>MYC-JX8MX CPU module</u> supports running Yocto Linux, Ubuntu Linux, Android OS and is provided with both software packages for user development. Many peripheral drivers are in source code to help accelerate customers' designs. The software packages provided are characterized as following:

Item Features		Description	Source Code
			Provided
Bootstrap program	U-boot	The primary bootstrap	YES
Linux kernel	Image	Based on NXP official 2019.04-4.19.35-1.1.0 version	YES
	PMIC	BD71873PMIC driver	YES
	USB Host	USB Host driver	YES
	USB OTG	USB OTG driver	YES
	I2C	I2C Bus driver	YES
	SPI	SPI Bus driver	YES
	Ethernet	10/100/1000M Ethernet driver	YES
	ММС	MMC/eMMC/TF card driver	YES
	HDMI	HDMI Display driver	YES
	LCD	MIPI-LVDS driver	YES
Drivers	PWM	PWM driver	YES
	RTC	RTC driver	YES
	IO	GPIO driver	YES
	Touch	Capacitive touch screen driver	YES
	Audio	WM8904 driver	YES
	Camera	Ov5640 driver	YES
	WiFi & BT	6222B/QCA6174 driver	YES
	Watchdog	Watchdog driver	YES
	4G LTE Module	Supports Quectel's EC20 using USB driver	YES
	M.2	NVME driver	YES
File System	Yocto rootfs	Including QT5.12	YES
		Common file system for terminal	YES
Application	GPIO KEY	Key example	YES
Programs	GPIO LED	LED example	YES
	NET	TCP/IP Sokect C/S example	YES
	RTC	RTC example	YES
	UART	UART example	YES
	Audio	Audio example	YES
	LCD	LCD example	YES
	Camera	Dual camera display example	YES
Compiler Tool Chain	Cross compiler	Yocto GCC 8.3.0 Hardfloat	BINARY

Table 1-1 Yocto Linux Software Features

Item	Features	Description	Source Code
			Provided
Bootstrap program	U-boot	The primary bootstrap	YES
Linux kernel	Image	Based on NXP official Android 9.0.0 version	YES
-	PMIC	BD71873PMIC driver	YES
	USB Host	USB Host driver	YES
	USB OTG	USB OTG driver	YES
	I2C	I2C Bus driver	YES
	SPI	SPI Bus driver	YES
	Ethernet	10/100/1000M Ethernet driver	YES
	ММС	MMC/eMMC/TF card driver	YES
	HDMI	HDMI Display driver	YES
	LCD	MIPI-LVDS driver	YES
Drivers	PWM	PWM driver	YES
	RTC	RTC driver	YES
	IO	GPIO driver	YES
	Touch	Touch Screen driver	YES
	Audio	WM8904 driver	YES
	Camera	Ov5640 driver	YES
	WiFi & BT	6222B/QCA6174 driver	YES
	Watchdog	Watchdog driver	YES
	4G LTE Module	Supports Quectel's EC20 using USB driver	YES
	M.2	NVME driver	YES
File System	Ramdisk	android ramdisk	YES
	GPIO KEY	Key example	YES
	GPIO LED	LED example	YES
	NET	TCP/IP Sokect C/S example	YES
	RTC	RTC example	YES
Application	UART	UART example	YES
Programs	Audio	Primary recorder apk based on Android	YES
	Camera	Primary camera apk based on Android	YES
	WiFi	Primary settings apk based on Android	YES
	BT	Primary settings apk based on Android	YES
	Video	Primary Cactus player based on Android	BIN
Compiler Tool Chain	Cross compiler	4.9.x 20150123	BINARY

Table 1-2 Android Software Features

Ubuntu Linux has changed file system based on Yocto Linux and remains uboot, kenrel, dtb, ko and firmware.

Description	
Ubuntu 18.04	
Xfce4	
Normal function, connman control	
Unable to add connman, open manually	
Normal function, need to co-operate with gstream	
Can switch output with HDMI	
Support MYIR's 7-inch Display with 1024 x 600 pixels resolution	
Support docker configuration	

Table 1-3 Ubuntu Linux Software Features

Order Information

Product Item	Part No.	Packing List	
MYC-JX8MX CPU Module	MYC-JX8MQ6-8E1D-130-E	 One MYC-JX8MX CPU Module (Product resources provided include) 	
	MYC-JX8MQ6-8E2D-130-E	user manual, datasheet, base board schematic pdf format, CPU Module pinout description and software packages.)	
MYD-JX8MX Development Board	MYD-JX8MQ6-8E1D-130-E		
MTD-JAOMA Development board	MYD-JX8MQ6-8E2D-130-E		
MY-CAM003M Camera Module	МҮ-САМ003М	Add-on Options MYD-JX8MX Development Board MY-CAM003M Camera Module 	
MY-LVDS070C 7-inch LCD Module with capacitive touch screen	MY-LVDS070C	 MY-LVDS070C 7-inch LCD Module 	



MYIR Tech Limited Room 04, 6th Floor, Building No.2, Fada Road, Yunli Smart Park, Bantian, Longgang District, Shenzhen, Guangdong, China 518129 E-mail: sales@myirtech.com Phone: +86-755-22984836 Fax: +86-755-25532724 Website: <u>http://www.myirtech.com</u>

X-ON Electronics

Largest Supplier of Electrical and Electronic Components

Click to view similar products for System-On-Modules - SOM category:

Click to view products by MYIR manufacturer:

Other Similar products are found below :

COMX-CORE-310 COMX-P4040-4G-ENP2 PICOIMX6U10R1GBNI4G PICOIMX6U10R1GBNI4GBW MC27561-TIGER MC27561-LION CC-WMX6UL-SMPL CB-52-PUS-110-SX BD63725BEFV-EVK-002 5728-PJ-4AA-RI A00150 COMX_P4080 A20-SOM-EVB RK3188-SOM RK3188-SOM-4GB 100-1225-1 PICOIMX6Q10R1GBNI4G Nit6Q A20-SOM-N8GB PER-TAICX-A10-001 PER-TAIX2-A10-2280 EDL-mPCIe-MA2485 SOM-5897C7-U0A1E SOM-6896C7-U2A1E SCM180-Dual-2G_Industrial 3354-HX-X38-RC 5728-PJ-4AA-RC 6455-JE-3X5-RC Morph-IC-II ET876-X7LV IFC6301-10-P2 IFC6502-00-P1 IFC67A1-00-P1 IFC6701-00-P1 iW-G33M-SCMQ-4L002G-E008G-BII PWSE1000200B CS-DEPTHAI-04 MTQ-LNA7-B02 MYC-C8MMQ6-8E2D-180-C MYD-C4378-4E512D-100-I MOD5213-100IR A20-SOM A20-SOM204-1G A20-SOM204-1GS16ME16G-MC AM3352-SOM-EVB BS1-IC BS2-IC 102110278 SLS16Y2_792C_256R_256N_0SF_I SLS12RT52_528C_0R_4QSPI_0SF_I