

Type SQ Series

Key Features

- **■** Choice of Styles
- Bracketed Types Available
- Temp. Op. -55°C to +250°C
- **Wide Value Range**
- Stable TCR 300ppm/°C
- Custom Designs Welcome
- Inorganic Flame Proof Construction

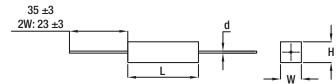


This flexible range of Power Wirewound Resistors either have wire or power oxide film elements. The SQ series resistors are wound or deposited on a fine non - alkali ceramic core then embodied in a ceramic case and sealed with an inorganic silica filler. This design provides a resistor with high insulation resistance, low surface temperature, excellent T.C.R., and entirely fire proof construction. These resistors are ideally suited to a range of areas where low cost, and efficient thermal performance are important design criteria. Metal film cores adjusted by laser spiral are used where the resistor value is above that suited to wire. Similar performance is obtained although short time overload is slightly derated.

Characteristics - Electrical

	Test Condition	Performance
Resistance Temp. Coefficient:	-55°C ~ 155°C	± 300ppm/°C
*Short Time Overload:	10 times rated power for 5 seconds	± 2%
Rated Load:	Rated power for 30 minutes	± 1%
Voltage Withstand:	1000V AC 1 minute	no change
Insulation Resistance:	500V megger	1000 Meg
Temperature Cycle:	-30°C ~ 85°C for 5 cycles	± 1%
Load Life:	70°C on-off cycle for 1000 hours	± 5%
Moisture-proof Load Life:	40°C 95% RH on-off cycle 1000 hours	± 5%
Incombustability:	16 times rated wattage for 5 minutes	No flame
Max. Overload Voltage:	2 times max. working voltage	
*Metal Film Elements:	Short time overload 5 times rated power, 5 se	conds

Type SQP - Horizontal



Power		D	imensio	าร		Resistar	nce Range	Max. Working
Rating	W ± 1	H ± 1	L ± 1.5	d ± 0.05	l ± 0.3	Wire	Metal Film	Voltage
2W	7	7	18	0.65	23	R10 - 82R	83R - 10K	150V
3W	8	8	22	8.0	35	R10 - 180R	181R - 33K	350V
5W	10	9	22	0.8	35	R10 - 180R	181R - 100K	350V
7W	10	9	35	0.8	35	R10 - 430R	431R - 100K	500V
10W	10	9	48	8.0	35	R10 - 470R	471R - 100K	750V
15W	12.5	11.5	48	0.8	35	R50 - 600R	601R - 150K	1000V
20W - 25W	14	13.5	60	0.8	35	R50 - 1K0	1.1K - 150K	1000V

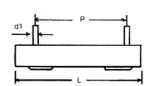
Rated Continuous Working Voltage (RCWV)

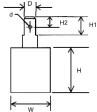
RCWV: √Rated Power x Resistance Value or Maximum Working Voltage listed above whichever is lower



Type SQ Series

Type SQH - Horizontal with Faston Connectors

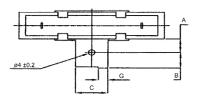




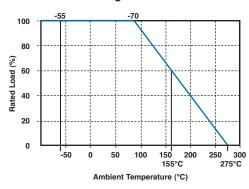
Power				Dir	nension	S			Resistan	ce Range
Rating	W ± 1	H ± 1	L ± 1.5	Р	H1± 1	D±0.5	P1±0.2	P2±0.2	Wire	Metal Film
10W	10	10	48	32 ±1	21	5	2.5	1.7	R50 - 600R	601R - 50K
15W	12.5	11.5	48	32 ±1	21	5	2.5	1.7	1R0 - 600R	601R - 50K
20W	14.5	13.5	60	42 ±1	24	6	3.0	2.5	1R0 - 1K0	1K1 - 50K
30W	19	19	75	55 ±2	31	7.5	-	-	1R0 - 2K0	-
40W	19	19	90	67 ±2	31	7.5	_	_	1R0 - 2K0	_

Type SQB - Horizontal with Faston Connectors and Bracket

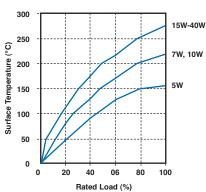
Power		Dimen	sions	
Rating	A ± 0.5	B ± 0.5	C ± 0.5	G ± 0.5
10W	8.0	5.0	12.0	3.0
15W	8.0	5.5	12.0	3.0
20W	8.0	5.5	12.0	3.0
30W	10.5	8.0	18.0	3.5
40W	10.5	8.0	18.0	3.5



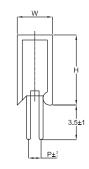
Power Derating Curve

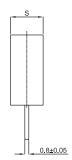


Load Against Temperature



Type SQM - Vertical





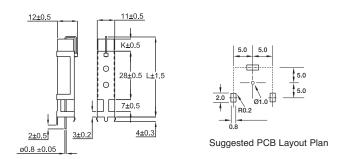
Power		Dimer	nsions		Resistan	ce Range
Rating	W ± 1	H ± 1	S ± 1.5	P ± 2.0	Wire	Metal Film
2W	11	20	7	5	R10 - 82R	83R - 10K
ЗW	12	25	8	5	R10 - 180R	181R - 33K
5W	13	25	9	5	R10 - 180R	181R - 100K
7W	13	39	9	5	R10 - 430R	431R - 100K
10W	13	51	9	5	R10 - 470R	471R - 100K
10WS	16	35	12	7.5	R10 - 360R	361R - 100K

N.B. Custom design versions in wire at low tolerances, better T.C.R., and higher ohmic values are available to special order. Please enquire.



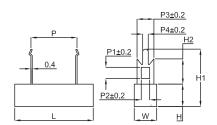
Type SQ Series

Type SPS - Vertical Mounting with Stabilising Bracket



Power	Dim	ension	Resistan	ice Range
Rating	L ± 1.5	$K \pm 0.5$	Wire	Metal Film
7W	48	8.5	R10 - 430R	431R - 100K
10W	60	20	R10 - 470R	471R - 100K

Type SQZ - Horizontal Pluggable



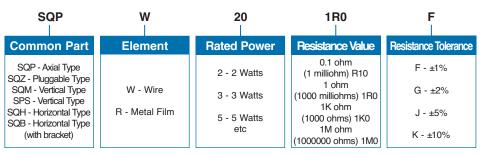
Power				Di	mens	ions					Resistan	ce Range
Rating	W±1	H±1	L±1.5	P±1.5	P1	P2	P3	P4	H1±1	H2±1	Wire	Metal Film
5W	10	10	28	15	4.2	2	5	1.5	25	10.5	R10 - 130R	131R - 100K
7W	10	10	36	20	4.2	2	5	1.5	25	10.5	R10 - 430R	431R - 100K
10W	10	10	48	32	4.2	2	5	1.5	25	10.5	R20 - 470R	471R - 100K
15W	12.5	12	48	32	4.2	2	5	1.5	26	10.5	1R0 - 600R	601R - 150K
20W-25W	'* 15	13	60	42	7	6	10	2.7	36	15.0	1R0 - 1K0	1K1 - 150K

*NB: 20W & 25W Devices Terminations are not crimped

Type SQZ - Recommended PCB Hole Dimensions

Power Rating	а	b	р
5W	2.0	0.8	15
7W	2.0	0.8	20
10W	2.0	0.8	32
15W	2.0	0.8	32
20W_25W	3.5	1.0	42

How to Order



TE Connectivity, TE connectivity (logo) and TE (logo) are trademarks.

Other logos, product and Company names mentioned herein may be trademarks of their respective owners.

X-ON Electronics

Largest Supplier of Electrical and Electronic Components

Click to view similar products for Metal Film Resistors - Through Hole category:

Click to view products by TE Connectivity manufacturer:

Other Similar products are found below:

FRN25J330R FRN50J1R0S H4100RBYA H415RBZA H41K1BYA H41K5BYA H41M0BDA H420R5BCA H421R5BZA H4221RBYA H424K3BDA H442K2BDA H45K62BZA H4634RBZA H473R2BZA H4931KBZA H8160KFDA H8274KBZA H82K0FDA H82K0FZA H87K5DYA RLR05C6201GS HR01623J HR01682J 270-1.69M-RC LR0204F110R LR0204F18R LR0204F20K LR0204F20R LR0204F510R LR1F121R LR1F133K LR1F383R LR1F3K01 LR1F4K75 LR2F330RJIT LR2F51R LR2F910R ERX-2SZJR20E SQMR74K7J FMF-25FTF52-100K FRN50J100RS FRN50J470RS H4100RBZA H414R3BZA H415KBYA H4174KBZA H4174RBDA H41K21BYA H41K43BDA