Toggles

Programmable | Illuminated PB | Pushbuttons

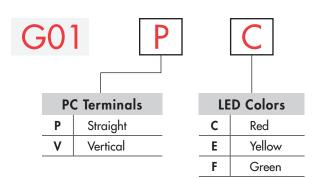
Keylocks

Slides

Touch

Indicators

Supplement | Accessories





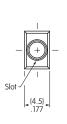
LED COLORS & SPECIFICATIONS

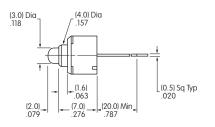
		C	E	F
LED is colored in OFF state	Color	Red	Yellow	Green
Maximum Forward Current	I _{FM}	30mA	30mA	25mA
Typical Forward Current	I _F	20mA	20mA	20mA
Forward Voltage	V _F	2.0V	2.1V	2.25V
Maximum Reverse Voltage	V _{RM}	5V	5V	5V
Current Reduction Rate Above 25°C	$\Delta I_{_{\rm F}}$	0.40mA/°C	0.40mA/°C	0.33mA/°C
Ambient Temperature Range			−25°C ~ +85°C	

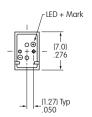
Electrical specifications are determined at a basic temperature of 25°C.

If the source voltage is greater than the LED's rated voltage, a ballast resistor must be connected in series with the LED. That ballast resistor value can be calculated by using the formula shown in the Supplement section.

TYPICAL INDICATOR DIMENSIONS







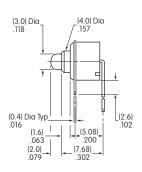


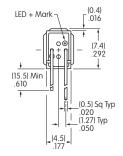


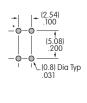
G01PC

Vertical PC

Slot - - (2.54) - .100 - .5.3 +









G01VC

SWITCHES

These indicators have anode and cathode terminals along with 2 support pins.

X-ON Electronics

Largest Supplier of Electrical and Electronic Components

Click to view similar products for Industrial Panel Mount Indicators / Switch Indicators category:

Click to view products by NKK Switches manufacturer:

Other Similar products are found below:

LW1A-P1-GD LW1A-P1-W 01-931.3 01-152.025 73.362.4028.0 750-1520 9001OA120 A0142N5 A3DT-500Y AL6M-LK3-R AL6M-P7P-A AOLQW-2B0600 AP1M255-A APD106LN-G APD106LN-S APN1126-G APS122DN-W ASLWLD-G ASLWLD-R ATN2100 AYLW4L-A 18-237.035 18-945 HW1A-L1-GD HW1A-P2-GL HW1X-BM411-R HW2A-L1-GL HW2A-P1-GD HWAZ1N-OB PA2100/2 PA2200/1 PA2SHIELD PAMR25 LA3P-1C03V-Y 96-923.5 A0244J2 LSPD-120A LSPD-1Y LSPD-6A LSPD-6DA LSPD-6DW LSPD-6DY LSPD-6R LSPD-6W 18-946 AL6H-LK3-A AL6H-P4-JW AL6M-LK1-MG AP8M155-G APD106LN-W